

'Growing to raise Standards'

Contacts

J. A. Jones & Sons		Tel:	01704 228235
99 Bankfield Lane		Fax:	01704 225891
Southport		Email:	sales@jajones.co.uk
PR9 7NT		Web:	www.jajones.co.uk
		Twitter:	@jajonesUK
Sales Director.	Mike Vickers	Email:	mike@jajones.co.uk
Sales Manager.	Daniel Kings		daniel@jajones.co.uk
Sales Manager.	Morag Watson	100	morag@jajones.co.uk
Sales Manager.	Andrea Grey		andrea@jajones.co.uk
Scottish Sales Manager.	Mark Paterson	Tel:	07779 643575
		Fax:	01542 840300
		Email:	scotland@jajones.co.uk
Purchasing Manager.	Marc Lorenzini		marc@jajones.co.uk
Transport Manager.	Chris Aubrey		chris@jajones.co.uk
	19		
Finance Director.	Steve Trebble	Tel:	01704 228265
Accounts.	Margaret Rutter	Fax:	01704 228260
		Email:	accounts@jajones.co.uk
Opening Times:	Mon – Fri		
-	7.30am – 5.30pm		
	•		

Contacts	Inside front cover
Welcome	2
Technical Specification	3
Services	8
Cash and Carry	9
Trees and Shrubs	11
Conifers	107
Climbers	117
Bamboos	125
Perennials	129
Grasses	137
Ferns	141
Plants for Specific Requirements	143
Planting Centres and Densities	150
Terms and Conditions	151

Welcome

Welcome to our latest Priced Buyers Guide, which has been in the making for the last five years. Whilst it contains a large number of varieties, it is a fraction of the range of plants we supply every day, and so if you are unable to find what you're looking for, please do not hesitate to call.

J. A. Jones was established in 1900, and from those humble beginnings, we now have over 70 dedicated staff working on 5 sites. The business, as it is today, would not exist if it was not for these staff, and our many loyal customers, to whom I would like to say thank you.

Myself and our staff, who currently have a combined total of over 1000 years experience in the nursery trade, are committed to providing the best possible quality and range of plants and service for all your projects, whether large or small.

We have continued to invest in the company, most visibly increasing production in both the range and number of container trees, as well as 5 and 10 litre shrub stock. With the ever increasing threat of diseases from the continent to our indigenous stock (Ash Dieback, Oak Processionary Moth and Xylella fastidiosa to name just three), we continue to monitor bio-security to ensure our stock is disease free.

Our Cash and Carry continues to grow, with an ever increasing range of plants, available for immediate supply, creating the ideal 'one stop shop' for all your plant needs.

We were very sad to have to say goodbye to two members of staff who passed away in May 2017. Fred Savage worked at *J. A. Jones* for 37 years, having joined the company from school. Miss Sheila Jones, granddaughter of our founder John Andrew Jones, was 77 years old, and having left school at the age of 15, worked continuously in the business for 62 years. I hope, in future years, we can continue to be a nursery they would both be proud of.

I would like to wish all our customers a successful and profitable season, and look forward to serving you in the near future.

Mike Vickers Sales Director.

Technical Specification

Our field grown trees are lifted from mid-October to mid-April, although we do recommend that tree planting takes place from November to March. Our trees are lifted to order to help ensure that they leave 'nursery-fresh'.

Bare-root (B)

The majority of trees lifted from our fields are supplied bare-rooted with the roots bagged for protection. *J. A. Jones* uses a co-extruded bag at no extra cost to the customer to aid their successful establishment by preventing the roots from drying out. Bare root trees enable the tree root run to be lifted intact, while being easy to handle with minimal installation requirements.

Root balled (RB)

Trees of 10cm girth & above can be supplied with wire root-balls. The ball of soil enclosing the roots is secured using hessian, and an un-galvanised wire net. This ensures that the soil remains in intimate contact with the roots throughout lifting, transportation & planting operations. This should always be left in place, and will bio-degrade within two seasons. Hessian root balls are usually provided for trees below 10cm girth. All root balls are easily handled using tree hooks available from *J. A. Jones*. Root balls aid tree establishment at larger sizes, as well as with species which are known to be difficult to transplant. Such species include Betula, Carpinus, Fagus, Liquidamber, Pyrus, Quercus and Robinia species.



Technical Specification

To facilitate planting out of the 'traditional' planting season, J. A. Jones offer the following peat free options:

Container (CG)

For trees up to 16cm girth, J. A. Jones offer a range of container grown trees. Lifted from our fields, and treated to our usual rigorous pruning regime, they are supplied in bags with convenient woven handles to facilitate handling.

Air Pot (AP)

For trees above 16cm girth, J. A. Jones offer a range of air pot trees. The trees are lifted in February, and are planted into the air pot material. This material encourages root branching through air pruning, creating a solid stable root structure in as little as four months. When dispatched, the resulting root ball is wrapped in a hessian and wire basket for delivery. From our own experience, we have consistently demonstrated their value through supply continuity, quality of stock produced, ease of handling and minimal additional cost when compared with larger 'container grown' stock.



Fax: 01704 225891 sales@jajones.co.uk Tel: 01704 228235

Technical Specification

Symbol	Definition	Girth cm		Height cm
1+0 2+0 0+1 0+2 1+1 1+2 2+2	1 year seedling 2 year seedling 1 year cutting 2 year cutting 2 year transplant, 1x 3 year transplant, 1x 4 year transplant, 2x	6-8 8-10 10-12 12-14 14-16 16-18 18-20	Light Standard Standard Selected Standard Heavy Standard Extra Heavy Standard Extra Heavy Standard Extra Heavy Standard	250/300 250/300 300/350 350/425 425/600 450/625 450/650
		20-25	Semi-Mature	500 +

Trees are specified by their girth in centimetres, measured at 1 metre above ground level. Clear stem height, that is, the distance from the ground to the lowest branch, is normally 1.8 to 2.0 metres between the size ranges 12-20cm girth. In contrast, a feathered tree (fthd) is supplied with branches furnished almost down to the ground. Regular transplanting of trees encourages a compact fibrous root system, thereby significantly improving the chances of successful establishment on site. Plants transplanted once are indicated with the symbol 1x, those transplanted twice with 2x and so on. All *J. A. Jones* standard trees have been transplanted a minimum of three times.

Multi-stems (ms)

Multi-stems are sold, not based on girth, but on their height and the number of stems. All multi-stems are provided root-balled to help ensure transplanting success.



Technical Specification

Shrubs

Shrubs are packed either in non-returnable cardboard pallets, wooden crates or returnable metal cages. Although the latter take longer to load & hold less, they allow more delicate plants to be packed upright on shelves. Batch labels detailing the plant name & quantity are always provided.

Confidence

All our plants are provided in accordance with the latest industry standards, although we can accommodate individual client specifications as requested. Our handling of plants is in accordance with CPSE guidelines. By meeting the strict plant health requirements laid down by the Ministry of Agriculture, we are able to export our plants throughout Europe and beyond. Our EC plant passport number is **UK/EW 10337 RP EC Quality**.

We have also confirmed our agreement with the HTA Tree and Hedging Group in which we agree not to knowingly purchase any plants from regions where the disease Xylella fastidiosa is known to exist.

Delivery

Deliveries are carried out nation-wide by our own fleet, controlled by our transport manager, to provide a dependable service ensuring that complete deliveries arrive at the time agreed. Should the delivery be outside our operational capabilities, experienced hauliers will be employed and charged at cost. We do not aim to make a profit on our deliveries, but we will charge to help cover the cost. Please note:

- All instructions and contact details should be provided at time of order.
- All access issues must be highlighted to the transport manager prior to delivery.
- Safe unloading of the vehicle is your responsibility. Drivers are not permitted to unload, although they will assist where health and safety regulations permit.
- Lifting equipment and staff to unload are your responsibility. Whilst vehicles are equipped with tail lifts, these are not suitable for unloading root balled trees, while ground conditions often prevent pallet trunks from running smoothly.
- Damage caused by customer staff or equipment will be charged at cost.
- For full loads, we allow a two-hour unloading time, pro-rata for smaller loads. A standing charge of £60 per hour will be charged after that.

Service

Here at *J. A. Jones*, we recognise that it isn't just a good quality plant you are after, but rather the establishment of a successful scheme! To help achieve this, we endeavour to promote and develop closer links with all our customers, whether by telephone, site or office visits. Quotations are typically provided within 24 hours of receipt of the enquiry, whether received by fax, phone, e-mail or post. We are committed to providing a professional & reliable service, with freely given friendly & expert advice.

Contract Growing

In order to help guarantee the success of customer projects, *J. A. Jones* offers a contract grow service. Tried and tested over many years, this service provides significant advantages to both customer and grower alike. These include:

- Guaranteed availability as planning allows adequate time to source unusual items.
- Assured quality through pre-agreed specification.
- Cost savings through economies of scale and forward planning.
- Customer confidence as plant material is available for inspection at any time.
- Ease of operation as the above factors combine to produce the right plant, at the right price, delivered in any combination at short notice.

Supply and Plant

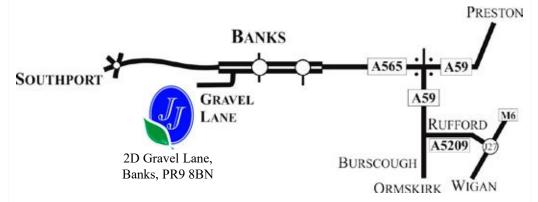
For clients who purchase trees whose size or weight are outside their operational capabilities, *J. A. Jones* offers a supply and plant service. Each job is assessed on an individual basis, and priced following a site visit. During this process, advice on tree suitability and pit specification will be offered to best suit the clients' requirements.



Cash and Carry



Our extensive Cash and Carry is situated one mile north of Southport on the A565:



Payment can be made by Visa, Mastercard, Cash and Account.

With 6 acres of stock to view, and horticulturally trained staff on hand to help, we look forward to welcoming you to the North West's largest wholesale Nursery Cash and Carry.

Sales Manager: Richard Kirwan

Tel: (01704) 229214


Mob: 07977 252961

Twitter: @jajonesccuk

Opening Times:

Mon – Fri: 8am to 4pm

Sat: 8am to 12pm



Species	Form/ Pot Size	Height/ Girth	1-24	25-99	100+	Species	Form/ Pot Size	Height/ Girth	1-24	25-99	1(
ABELIA											
- grandiflora. A vigorous semi-evergreen arching	2L	30/40	3.45	2.59	0.00	- campestre Green Column A deciduous upright	В	6-8	53.96	40.47	3
shrub with dark green pointed glossy leaves,	10L	60/80	18.66	14.00	0.00	tree with a narrow crown, reaching up to 10m tall.	В	8-10	69.83	52.37	4
bearing clusters of scented white flowers tinged						Green leaves turn yellow in autumn. Its habit	В	10-12	85.70	64.27	5
pink throughout the summer.						makes it ideal for street planting.	В	12-14	107.92	80.94	6
ACER						- cappadocicum Rubrum Caucasian Maple.	В	8-10	37.22	27.91	2
campestre. Field Maple. A native deciduous	B 1+0	40/60	0.37	0.27	0.23	A deciduous tree forming a broad dense crown	В	10-12	54.99	41.24	3
tree forming a rounded informal head up to 12m	B 1+1	40/60	0.57	0.43	0.36	up to 12m tall. Lobed leaves open red and mature	В	12-14	76.57	57.43	4
tall. Green blunt lobed leaves turn bright yellow	B 1+1	60/90	0.76	0.57	0.48	to dark green, before turning yellow in autumn.	В	14-16	97.60	73.20	6
in autumn. Tolerant of a wide range of	B 1+1	90/120	0.86	0.64	0.54	Requires deep rich moist but well-drained soil.	В	16-18	116.09	87.07	7
conditions including road salt and air pollution.	B 1+1	120/150		1.17	0.98	Not suitable for exposed sites.	RB	18-20	190.44	142.83	1
	В	6-8	15.00	11.25	9.45		RB	20-25	244.40	183.30	1
	В	8-10	21.42	16.07	13.50						
	В	10-12	29.99	22.50	18.90	- freemanii Celebration. A relatively fast growing	В	8-10	41.26	30.95	
	В	12-14	50.78	38.09	32.00	deciduous tree, forming a pyramidal upright	В	10-12	59.51	44.63	
	В	14-16	66.65	49.99	42.00	crown up to 15m tall. Large leathery green lobed	В	12-14	73.00	54.75	
	В	16-18	82.52	61.89	52.00	leaves turn red-gold shades in autumn. Tolerant	В	14-16	107.92	80.94	
	RB	18-20	253.92	190.44	160.00	of urban pollution and compaction.	В	16-18	139.66	104.74	:
	RB	20-25	380.88	285.66	240.00	of an early control and compared to	RB	18-20	285.66	214.25	1
				200.00	2.000		RB	20-25	372.95	279.71	2
campestre Elegant. A deciduous tree with a	В	8-10	46.02	34.52	29.00				0.200		
uniform upright habit up to 12m tall. Dark green	В	10-12	50.78	38.09	32.00	- freemanii Jeffers Red. Syn. Autumn Blaze. A	В	8-10	41.26	30.95	2
blunt lobed leaves turn bright yellow in autumn.	В	12-14	53.96	40.47	34.00	relatively fast growing deciduous tree, forming	В	10-12	59.51	44.63	
Leaves are smaller than the species. Perhaps the	В	14-16	73.00	54.75	46.00	an oval head up to 10m tall. Large green lobed	В	12-14	73.00	54.75	2
best cultivar for street planting due to its habit.	В	16-18	104.74	78.56	66.00	leaves turn red shades in autumn. Silvery-grey	В	14-16	107.92	80.94	(
, ,	RB	18-20	211.47	158.60	133.25	mature bark.	В	16-18	139.66	104.74	
	RB	20-25	285.66	214.25	180.00		RB	18-20	285.66	214.25	1
	RB	25+	pric	ces on req	uest		RB	20-25	372.95	279.71	2
campestre Elsrijk. A deciduous tree with a	В	8-10	46.02	34.52	29.00	- japonicum Aconitifolium Large shrub or small	10L	80/100	43.32	32.50	
uniform shape up to 12m tall. Broad conical	В	10-12	50.78	38.09	32.00	tree. Deeply cut deciduous green leaves turn deep	15L	100/100	43.32 56.65	42.50	
crown becomes oval as the tree matures. Dark		12-14	53.96	40.47	34.00	red shades in autumn. Small pendant red flowers	25L	125/150		84.00	
green leaves turn bright yellow in autumn.	B B	14-16		40.47 54.75	34.00 46.00	-	23L	123/130	111.9/	04.00	
	В		73.00			in spring. Requires a sheltered site.	-				
Leaves are smaller than the species. Uniform growth makes it ideal for avenue planting.	В RB	16-18 18-20	104.74	78.56	66.00 133.25	nolmotum Ianan Manie I anno des I	101	20/100	23.99	10 00	
growin makes ii iaeai jor avenue pianting.			211.47	158.60		- palmatum. Japanese Maple. Large shrub or	10L	80/100		18.00	
	RB	20-25	285.66		180.00	small tree. Deciduous five or seven lobed green	15L	100/125	35.32	26.50	
	RB	25+	pric	ces on req	uest	leaves turn to yellow, orange or crimson shades	25L	125/150	73.32	55.00	

Species		Height/	1 24	25 00	100 :
ACER cont'd	Pot Size	Girth	1-24	25-99	100+
- palmatum cont'd					
in autumn. Requires a lime free, well-drained	45L	150/175	90.64	68.00	_
soil, sheltered from wind.	1312	130/1/3	70.04	00.00	_
sou, shellerea from wha.					
- palmatum Atropurpureum Similar to the	10L	80/100	32.66	24.50	_
species in vigour and leaf shape, but with red-	15L	100/125	45.32	34.00	_
purple leaves which turn scarlet-red in autumn.	25L	125/150	86.65	65.00	_
1 1	45L	150/175	159.96	120.00	_
- palmatum Bloodgood. Deep red-purple divided	10L	80/100	32.66	24.50	-
leaves.	15L	100/125	45.32	34.00	-
	25L	125/150	86.65	65.00	-
	45L	150/175	159.96	120.00	-
- palmatum Dissectum A wide, rounded slow	10L	60/80	42.66	32.00	-
growing deciduous shrub with finely cut bright	15L	80/100	74.65	56.00	-
green leaves. Branches fall from a central crown	25L	100/125	130.63	98.00	-
outwards.					
- palmatum Dissectum Garnet Finely cut garnet	10L	60/80	42.66	32.00	_
red leaves. More vigorous and more consistent	15L	80/100	74.65	56.00	-
colour than Dissectum Atropurpureum.	25L	100/125	130.63	98.00	
- palmatum Heptalobum Osakazuki Resembling	10L	60/80	37.32	28.00	-
palmatum in vigour, the seven lobed green leaves	15L	80/100	50.65	38.00	-
turn brilliant orange-red shades in autumn.	20L	100/125	82.65	62.00	-
	45L	150/175	193.29	145.00	-
- palmatum Sango-Kaku Syn. Senkaki. Large	10L	60/80	37.32	28.00	-
shrub or small tree. Pale green five lobed leaves	15L	80/100	50.65	38.00	-
turn bright yellow shades in autumn. New shoots	25L	100/125	82.65	62.00	-
are bright coral red. Protect from strong winds.	35L	125/150	193.29	145.00	
- platanoides. Norway Maple. A variable fast	B 1+0	40-60	0.54	0.40	0.34
growing deciduous tree up to 20m tall. Five	B 1+1	40-60	0.62	0.46	0.39
lobed green leaves turn yellow-orange shades in	B 1+1	60-90	0.75	0.56	0.47
in autumn. Showy yellow flowers in April before	B 1+1	90-120	0.95	0.71	0.60
2.2 manus E. mandere					

Species	Form/	Height/			
	Pot Size	Girth	1-24	25-99	100+
the leaves appear. Numerous forms, the best of	B 1+1	120-150	1.90	1.43	1.20
which are listed below, should be considered if	В	6-8	19.84	14.88	12.50
uniformity is required.	В	8-10	23.96	17.97	15.10
	В	10-12	32.53	24.40	20.50
	В	12-14	42.85	32.14	27.00
	В	14-16	55.55	41.66	35.00
	В	16-18	76.18	57.13	48.00
	RB	18-20	129.30	97.00	-
	RB	20-25	159.96	120.00	-
platanoides Cleveland. Deciduous tree, forming	В	6-8	19.84	14.88	12.50
a compact oval head up to 12m tall which	В	8-10	38.88	29.16	24.50
requires little pruning. Large green leaves turn	В	10-12	44.44	33.33	28.00
yellow-orange shades in autumn. Good heat and	В	12-14	53.96	40.47	34.00
wind tolerance. The regular shape formed by this	В	14-16	64.27	48.21	40.50
tree makes it ideal for avenue planting.	В	16-18	79.35	59.51	50.00
	RB	18-20	134.90	101.17	85.00
	RB	20-25	174.57	130.93	110.00
platanoides Columnare. Upright deciduous tree	В	8-10	34.91	26.19	22.00
up to 15m tall. Forms an oval shape when young,	В	10-12	44.44	33.33	28.00







Acer platanoides Deborah

Species	Form/ Pot Size	Height/ Girth	1-24	25-99	100+
ACER cont'd					
- platanoides Columnare cont'd	В	12-14	57.13	42.85	36.00
before developing into a columnar shape. Large	В	14-16	70.62	52.97	44.50
lobed dark green leaves turn yellow in autumn.	В	16-18	88.87	66.65	56.00
	RB	18-20	139.97	105.00	-
	RB	20-25	167.96	126.00	-
	RB	25+	pric	es on req	uest
platanaides Cuimson King East averaging	В	8-10	40.87	30.65	25.75
- platanoides Crimson King. Fast growing	В	10-12	53.16	39.87	33.50
deciduous tree, forming a conical crown up to	В	10-12			
15m tall. Shiny dark red five lobed leaves which	В	14-16	57.93 63.48	43.44 47.61	36.50 40.00
turn orange-brown in autumn. Red flushed yellow			92.05		
flowers contrast well with the emerging spring	В	16-18		69.03	58.00
foliage. The varieties Faassens Black and Royal	RB RB	18-20	159.96	120.00	-
Red appear to be identical.	KD	20-25	293.26	220.00	
- platanoides Deborah. Fast growing deciduous	В	8-10	34.91	26.19	22.00
tree, forming a widely pyramidal crown up to	В	10-12	41.66	31.24	26.25
15m tall. Wavy margined leaves open red, ageing	В	12-14	54.75	41.06	34.50
to purple then green, before turning orange	В	14-16	66.65	49.99	42.00
shades in autumn. Red flushed yellow flowers	В	16-18	83.32	62.49	52.50
bloom before the foliage. An improved selected	RB	18-20	153.94	115.45	97.00
version of Schwedleri.	RB	20-25	198.38	148.78	125.00
		0.40			
- platanoides Drummondii Slow growing	В	8-10	40.87	30.65	25.75
deciduous tree, forming a rounded head up to	В	10-12	45.23	33.92	28.50
10m tall. Cream edged green leaves turn an	В	12-14	54.75	41.06	34.50
orange colour in autumn. Yellow flowers in	В	14-16	69.83	52.37	44.00
spring before the foliage emerges. Reverted	В	16-18	95.22	71.42	60.00
green leaves should be pruned out.	RB	18-20	126.64	95.00	-
	RB	20-25	147.76	110.85	-
- platanoides Emerald Queen. Fast growing	В	6-8	28.57	21.42	18.00
deciduous tree, forming a regular oval head up	В	8-10	34.12	25.59	21.50
to 15m tall. Young leaves are tinged pink when	В	10-12	42.06	31.54	26.50
they unfurl before turning shiny green. Good	В	12-14	52.37	39.28	33.00
yellow autumnal colour. Grows in a wide range	В	14-16	69.83	52.37	44.00
of conditions.	В	16-18	83.32	62.49	52.50
oj voliminono.		10 10	30.02	02.77	32.30

Species	Form/	Height/			
	Pot Size	Girth	1-24	25-99	100+
	RB	18-20	150.77	113.07	95.00
	RB	20-25	182.51	136.88	115.00
	RB	25+	pric	es on req	uest
- platanoides Fairview. An American selection	В	8-10	31.03	23.27	19.55
resembling Acer plat. Deborah in coloration and	В	10-12	41.26	30.95	26.00
height. However, it has a more upright oval	В	12-14	55.55	41.66	35.00
crown which remains narrow to maturity.	В	14-16	66.65	49.99	42.00
	В	16-18	82.52	61.89	52.00
	RB	18-20	153.94	115.45	97.00
	RB	20-25	198.38	148.78	125.00
- platanoides Globosum. A small deciduous tree,	В	8-10	45.23	33.92	28.50
forming a dense flattened spherical head twice	В	10-12	49.59	37.20	31.25
as wide as it is deep. Usually top grafted onto a	В	12-14	66.65	49.99	42.00
2m stem, it can reach 4m tall and wide. A good	В	14-16	76.18	57.13	48.00
specimen tree where ultimate height is restricted.	В	16-18	115.06	86.29	72.50
	RB	18-20	205.52	154.14	129.50
	RB	20-25	285.66	214.25	180.00
- platanoides Olmsted. Moderately slow growing	В	6-8	27.77	20.83	17.50
deciduous tree forming a columnar shape up to	В	8-10	35.31	26.48	22.25
12m tall. Leaves unfurl a bronze colour before	В	10-12	49.59	37.20	31.25
turning green. Deep yellow autumnal colour.	В	12-14	58.72	44.04	37.00
	В	14-16	70.62	52.97	44.50
	В	16-18	83.32	62.49	52.50
	RB	18-20	126.96	95.22	80.00
	RB	20-25	150.77	113.07	95.00
- platanoides Princeton Gold. Deciduous tree	В	6-8	40.87	30.65	25.75
forming an oval head up to 10m tall. The golden-	В	8-10	47.93	35.95	30.20
yellow leaves of spring and summer turn even	В	10-12	52.37	39.28	33.00
brighter yellow in autumn.	В	12-14	66.34	49.76	41.80
-	В	14-16	108.71	81.53	68.50
	RB	16+	pric	es on req	uest
			•		

Species	Form/	Height/			
	Pot Size	Girth	1-24	25-99	100+
ACER cont'd					
- pseudoplatanus. Sycamore. Naturalized in	B 1+0	40-60	0.48	0.36	0.30
Britain for centuries, it forms a very variable	B 1+1	40-60	0.76	0.57	0.48
deciduous tree up to 25m tall. Large green five	B 1+1	60-90	0.76	0.57	0.48
lobed leaves turn a dirty yellow in autumn.	B 1+1	90-120	0.89	0.67	0.56
Tolerant of wind, salt, atmospheric pollution and	B 1+1	120-150	1.56	1.17	0.98
poor soil. Self-sown seedlings can be troublesome	В	6-8	22.22	16.66	14.00
weeds. Clonal selections are better behaved.	В	8-10	33.33	25.00	21.00
	В	10-12	41.26	30.95	26.00
	В	12-14	50.78	38.09	32.00
	В	14-16	60.31	45.23	38.00
	В	16-18	70.30	52.73	44.30
	RB	18-20	126.96	95.22	80.00
	RB	20-25	158.70	119.03	100.00
- pseudoplatanus Brilliantissimum A slow	10L	175/200	31.99	24.00	-
growing, round headed deciduous tree up to 5m					
tall. Leaves open salmon pink, before turning					
yellow then light green in late summer.					
- pseudoplatanus Negenia. Fast growing	В	8-10	29.60	22.20	18.65
deciduous tree, forming a broadly pyramidal	В	10-12	38.48	28.86	24.25
crown up to 20m tall. Dark green leaves with a	В	12-14	49.20	36.90	31.00
red leaf stalk. Rarely, if ever, sets fertile seed.	В	14-16	60.31	45.23	38.00
Ideal for difficult, exposed sites due to wind	В	16-18	77.37	58.02	48.75
tolerance.	RB	18-20	134.90	101.17	85.00
	RB	20-25	151.56	113.67	95.50
- pseudoplatanus Spaethii. Syn. Atropurpureum.	В	8-10	32.14	24.10	20.25
Fast growing deciduous tree forming a broadly	В	10-12	38.09	28.57	24.00
pyramidal crown up to 20m tall. Five lobed	В	12-14	47.61	35.71	30.00
leaves are dark green above, purple beneath	В	14-16	61.10	45.82	38.50
throughout the summer. Will withstand coastal	В	16-18	79.35	59.51	50.00
winds and exposed sites.	RB	18-20	129.30	97.00	-
•	RB	20-25	146.63	110.00	_
- rubrum Brandywine. Upright deciduous tree	В	8-10	57.13	42.85	36.00
forming an rounded oval crown up to 15m tall.	В	10-12	69.83	52.37	44.00

Species	Form/	Height/			
	Pot Size	Girth	1-24	25-99	100+
Glossy green lobed leaves turn brilliant red-	В	12-14	92.05	69.03	58.00
purple shades in autumn. More consistent colour	В	14-16	107.92	80.94	68.00
than other varieties. Male clone. Does not	В	16-18	139.66	104.74	88.00
tolerate salt, dry or chalk soils, or sea winds.	RB	18-20	204.72	153.54	129.00
	RB	20-25	285.66	214.25	180.00
				,	
- rubrum October Glory. Upright deciduous tree	В	8-10	57.13	42.85	36.00
forming an evenly branched oval crown up to	В	10-12	69.83	52.37	44.00
15m tall. Glossy green lobed leaves turn	В	12-14	92.05	69.03	58.00
brilliant orange-red shades in autumn. Female	В	14-16	107.92	80.94	68.00
clone. Small red flowers in spring followed by	В	16-18	139.66	104.74	88.00
winged seeds. Does not tolerate salt, dry or	RB	18-20	204.72	153.54	129.00
chalk soils, or sea winds.	RB	20-25	285.66	214.25	180.00
				,	
- rubrum Red Sunset. Upright deciduous tree	В	8-10	57.13	42.85	36.00
with strong symmetrical branches forming an	В	10-12	69.83	52.37	44.00
oval crown up to 15m tall. Dark glossy green	В	12-14	92.05	69.03	58.00
leaves, greyish beneath, turn brilliant orange-	В	14-16	107.92	80.94	68.00
red shades in autumn. Small red flowers in	В	16-18	139.66	104.74	88.00
spring. Does not tolerate salt, dry or chalk soils,	RB	18-20	204.72	153.54	129.00
or sea winds.	RB	20-25	285.66	214.25	180.00







Acer rubrum Red Sunset

Species		Height/			
A CEP 41	Pot Size	Girth	1-24	25-99	100+
ACER cont'd	D	(9	20.55	21 42	10.00
- rufinerve. Snake-bark Maple. Deciduous tree	B B	6-8 8-10	28.57	21.42	18.00
forming an open vase shaped crown up to 10m	_		41.26	30.95	26.00
tall. The trunk and branches are green with grey-	В	10-12	53.96	40.47	34.00
white stripes. Green three lobed leaves turn red-	В	12-14	69.83	52.37	44.00
orange shades in autumn. Easier to grow than	В	14-16	95.22	71.42	60.00
other snakes-barks, and less prone to damage	В	16-18	139.66	104.74	88.00
from late frosts.	RB	18-20	230.12	172.59	145.00
	RB	20-25	293.60	220.20	185.00
- saccharinum. Syn. dasycarpum. Silver Maple.	В	8-10	38.09	28.57	24.00
A fast growing broad headed deciduous tree	В	10-12	46.02	34.52	29.00
with slightly drooping branches, up to 25m tall.	В	12-14	60.31	45.23	38.00
Green deeply lobed leaves which are silvery	В	14-16	76.18	57.13	48.00
coloured below, turn yellow and red shades in	В	16-18	95.22	71.42	60.00
autumn. Shallow rooting and sensitivity to wind	RB	18-20	139.97	105.00	_
precludes it from avenue planting.	RB	20-25	173.29	130.00	-
AESCULUS					
- x carnea Briotii. Red Horse Chestnut. Slower	В	8-10	38.09	28.57	24.00
growing than the common Horse Chestnut,	В	10-12	61.10	45.83	38.50
forming a rounded crown up to 15m tall and	В	12-14	70.62	52.96	44.50
wide. The large palmate green leaves have	В	14-16	88.87	66.65	56.00
doubly-toothed margins. Red flowers in May,	В	16-18	96.28	72.21	60.67
when the tree is 8-10 years old. Slightly prickly	RB	18-20	174.57	130.93	110.00
capsules in autumn contain two or three nuts.	RB	20-25	226.94	170.21	143.00
Wind tolerant and good in a wide range of soils.	-				
- hippocastanum. Horse Chestnut. A tall broad	В	8-10	34.91	26.19	22.00
headed deciduous tree reaching up to 25m tall.	В	10-12	41.26	30.95	26.00
Large palmate green leaves turn yellow in	В	12-14	57.13	42.85	36.00
autumn. Profuse white flowers in May are	В	14-16	69.83	52.37	44.00
followed by green spiny fruits which contain	В	16-18	92.05	69.03	58.00
'conkers'.	RB	18-20	121.30	91.00	30.00
conters.	RB	20-25	146.63	110.00	-
- hippocastanum Baumannii Similar to the	В	8-10	30.95	23.21	19.50
common Horse Chestnut, but with profuse double	В	10-12	38.09	28.57	24.00

Species	Form/	Height/			
	Pot Size	Girth	1-24	25-99	100+
white starile Gamera are mainly as I ambout ma	D	12 14	55 12	42.05	26.00
white sterile flowers, meaning no 'conkers' are	B B	12-14	57.13	42.85	36.00
produced. This makes it an ideal specimen for		14-16	66.65	49.99	42.00
parks or avenue planting.	B RB	16-18 18-20	88.87	66.65	56.00
			139.97	105.00	-
	RB	20-25	159.96	120.00	-
LNUS					
cordata. Italian Alder. A fast growing deciduous	B 1+0	40-60	0.38	0.29	0.24
tree up to 15m tall. Crown has a broad, oval	B 1+1	40-60	0.57	0.43	0.36
outline, characterised by the horizontal growth	B 1+1	60-90	0.73	0.55	0.46
of side branches. Glossy heart shaped leaves	B 1+1	90-120	0.89	0.67	0.56
appear in early spring, after pendulous catkins,	B 1+1	120-150	1.21	0.90	0.76
and remain until the first frost. Tolerant of sea	В	6-8	19.04	14.28	12.0
winds and a wide range of soil conditions.	В	8-10	28.57	21.42	18.0
	В	10-12	42.06	31.54	26.5
	В	12-14	50.78	38.09	32.0
	В	14-16	63.48	47.61	40.0
	В	16-18	101.57	76.18	64.0
	RB	18-20	155.53	116.64	98.0
	RB	20-25	177.74	133.31	112.0
	D 1 . 0	40.60	0.20	0.00	0.24
glutinosa. Common Alder. A densely branched	B 1+0	40-60	0.38	0.29	0.24
deciduous native tree up to 15m tall. Dark	B 1+1	40-60	0.57	0.43	0.36
green rounded leaves follow the yellow catkins	B 1+1	60-90	0.73	0.55	0.46
in March. Ideal for wet or boggy areas. Tolerant	B 1+1	90-120	0.89	0.67	0.56
of air pollution and has good wind resistance.	B 1+1	120-150	1.21	0.90	0.76
	RB ms	200/250	119.03	89.27	75.0
	RB ms	250/300	150.77	113.07	95.0
	RB ms	300/350	198.38	148.78	125.0
	В	6-8	19.04	14.28	12.0
	В	8-10	28.57	21.42	18.0
	В	10-12	41.26	30.95	26.0
	В	12-14	50.78	38.09	32.0
	В	14-16	63.48	47.61	40.0
	В	16-18	101.57	76.18	64.0
	RB	18-20	155.53	116.64	98.0
	RB	20-25	174.57	130.93	110.0

Species	Form/	Height/			
	Pot Size	Girth	1-24	25-99	100+
ALNUS cont'd					
- glutinosa Laciniata. A deciduous tree, slower	В	6-8	36.66	27.49	23.10
growing than the species, eventually forming a	В	8-10	40.87	30.65	25.75
graceful conical tree up to 10m tall. Deeply	В	10-12	54.75	41.06	34.50
incised leaves remain well into autumn. Thrives	В	12-14	73.00	54.75	46.00
in all soils and tolerates air pollution. The	В	14-16	98.39	73.80	62.00
cultivar Imperialis is similar.	В	16-18	113.47	85.10	71.50
	RB	18-20	174.57	130.93	110.00
	RB	20-25	214.25	160.68	135.00
- incana. Grey Alder. Fast growing deciduous tree	B 1+0	40-60	0.44	0.33	0.28
up to 15m tall. Ovate sharply pointed dark green	B 1+1	40-60	0.57	0.43	0.36
leaves, with grey hairs beneath. Distinctive	B 1+1	60-90	0.73	0.55	0.46
smooth grey bark. Shallower rooting than other	B 1+1	90-120	0.84	0.63	0.53
varieties. Ideal for screening and exposed sites.	B 1+1	120-150	1.21	0.90	0.76
More tolerant of drier situations and limey soils.	В	6-8	19.04	14.28	12.00
	В	8-10	28.57	21.42	18.00
	В	10-12	41.26	30.95	26.00
	В	12-14	50.78	38.09	32.00
	В	14-16	63.48	47.61	40.00
	В	16-18	101.57	76.18	64.00
	RB	18-20	155.53	116.64	98.00
	RB	20-25	177.74	133.31	112.00
- incana Aurea. Small growing, rather upright	В	8-10	50.78	38.09	32.00
deciduous tree up to 10m tall. Yellow leaves turn	В	10-12	76.18	57.13	48.00
to a light green in summer. Catkins have a	В	12-14	98.39	73.80	62.00
distinctive red tinge in spring.	В	14-16	120.61	90.46	76.00
AMELANCHIER					
- canadensis. Syn. lamarckii. June Berry. A	2L	60/80	2.67	2.00	1.68
small deciduous tree or large suckering shrub	10L	80/100	16.66	12.50	10.50
up to 6m tall. Ovate leaves open bronze before	B 1+1	40-60	0.76	0.57	0.48
turning green, then fiery orange-red shades in	B 1+1	60-90	0.92	0.69	0.58
autumn. Profuse white flowers in April as the	B 1+1	90-120	1.52	1.14	0.96
leaves unfurl. Dark red berries in summer turn	B 1+1	120-150	3.97	2.98	2.50
black as they ripen. Thrives best in a moist	В	150/175	11.11	8.33	7.00
well-drained soil.	В	175/200	19.84	14.88	12.50

Species	Form/	Height/			
	Pot Size	Girth	1-24	25-99	100+
	D	200/250	•••	4- 4-2	4450
	В	200/250	23.01	17.26	14.50
	В	250/300	26.19	19.64	16.50
	RB ms	175/200	87.29	65.46	55.00
	RB ms	200/250	103.16	77.37	65.00
	RB ms	250/300	119.03	89.27	75.00
	RB ms	300/350	134.90	101.17	85.00
	В	6-8	28.57	21.42	18.00
	В	8-10	44.44	33.33	28.00
	В	10-12	57.13	42.85	36.00
	В	12-14	82.52	61.89	52.00
	RB	14-16	253.92	190.44	160.00
grandiflora Robin Hill. A small tree of dense	В	6-8	31.42	23.57	19.80
upright habit up to 6m tall. Leaves open bronze	В	8-10	44.44	33.33	28.00
before turning green, and then orange-red	В	10-12	39.99	30.00	36.00
shades in autumn. White flowers, pink in bud,	В	12-14	56.65	42.50	52.00
open in spring. Produces few small black fruit.	RB	14-16	73.98	55.50	160.00
AUCUBA					
japonica. Syn. japonica Viridis. Shade-tolerant	2L	20/30	3.94	2.95	2.48
shrub up to 3m tall with ovate glossy green leaves	. 5L	30/40	9.92	7.44	6.25
Only female plants produce persistent red berries.		40/60	15.08	11.31	9.50
	25L	80/100			





Alnus cordata

Amelanchier canadensis

Species	Form/ Pot Size	Height/ Girth	1-24	25-99	100+
AUCUBA cont'd					
- japonica Crotonifolia. A large leaved female	2L	20/30	4.44	3.33	2.80
clone up to 3m tall. Ovate glossy green leaves	5L	30/40	10.32	7.74	6.50
are heavily spotted and blotched with yellow.	10L	40/60	15.08	11.31	9.50
Tolerant of shade and air pollution.	25L	80/100	50.78	38.09	32.00
- japonica Rozannie. Shade tolerant shrub up to	2L	20/30	5.16	3.87	3.25
1.5m tall, with large broad dark green leaves.	5L	30/40	10.32	7.74	6.50
Self pollinating, producing large red berries in autumn. Drought and air pollution tolerant.	10L	60/80	16.66	12.50	10.50
- japonica Variegata. Syn. Maculata. Shade	2L	20/30	3.94	2.95	2.48
tolerant shrub up to 2.5m tall with yellow	5L	30/40	10.32	7.74	6.50
speckled green leaves. Red berries in autumn.	10L	40/60	15.08	11.31	9.50
AZALEA					
- japonica in variety. Evergreen dwarf hybrids	2L	20/30	5.71	4.28	3.60
varying in height from 60cm to 1m tall. Require	5L	20/30	17.38	13.03	10.95
moist lime-free soil and prefer light shade. Flower colours include white, pink, red, mauve and purple shades from March to May.	10L	30/40	25.79	19.34	16.25
- mollis seedlings. Deciduous shrub varying in	3L	30/40	6.27	4.70	3.95
height from 1.2 to 1.8m dependant on situation.	5L	40/60	15.08	11.31	9.50
Scentless flowers produced in May before leaves in shades of yellow, pink, orange and red.	10L	40/60	25.79	19.34	16.25
BERBERIS					
- darwinii. Evergreen shrub up to 2m tall. Small	2L	20/30	3.81	2.86	2.40
glossy dark green, three pointed leaves. Orange	5L	40/60	11.03	8.27	6.95
flowers tinged red in drooping clusters in spring, followed by purple-blue berries.	10L	60/80	16.66	12.50	10.50
- frikartii Amstelveen. Evergreen shrub up to 1m	2L	20/30	3.33	2.50	2.10
tall, with arching branches of spiny glossy green leaves, white below. Yellow flowers followed by blue-black berries.	10L	40/60	16.66	12.50	10.50

Species	Form/ Pot Size	Height/ Girth	1-24	25-99	100+
	1 ot Size	Girtii	1-24	23-99	100+
- julianae. Dense evergreen shrub up to 3m tall,	2L	20/30	3.81	2.86	2.40
with long spiny dark green leaves. Clusters of	3L	30/40	4.44	3.33	2.80
yellow flowers in spring followed by blue-black	10L	60/80	16.27	12.20	10.25
berries. Thorns in clusters of three on stem.					
- ottawensis Superba. Deciduous shrub up to 2m	3L	40/60	3.73	2.80	2.35
tall with arching branches clothed in red-purple	10L	60/80	15.08	11.31	9.50
leaves turning red-crimson in autumn. Yellow flowers followed by red berries.					
- stenophylla. Evergreen suckering shrub up to	2L	30/40	3.73	2.80	2.35
3m tall and wide. Arching branches clothed in	10L	60/80	16.27	12.20	10.25
small linear dark green leaves. Yellow flowers in in April and May, followed by blue-black fruit.					
- thunbergii. Deciduous green-leaved shrub with	2L	20/30	2.35	1.76	1.48
yellow flowers followed by red berries. Brilliant	3L	30/40	2.86	2.14	1.80
autumnal colour.	10L	60/80	15.08	11.31	9.50
- thunbergii Atropurpurea. Deciduous shrub	2L	30/40	2.35	1.76	1.48
clothed in red-purple leaves up to 3m tall. Small	3L	40/60	2.86	2.14	1.80
yellow flowers followed by small red fruits.	10L	60/80	15.08	11.31	9.50
- thunbergii Atropurpurea Nana. Deciduous	2L	15/20	4.44	3.33	2.80
dense shrub up to 60cm tall. Purple leaves	5L	20/30	12.62	9.46	7.95
turn bright red in autumn.					
- thunbergii Harlequin. Deciduous shrub up to	2L	20/30	3.33	2.50	2.10
1.5m tall with purple leaves marbled pink and	10L	40/60	17.06	12.80	10.75
white. Small pale yellow flowers in spring are					
followed by small red fruits.					
- thunbergii Red Chief. Deciduous shrub up to	2L	20/30	3.81	2.86	2.40
1.8m tall. Arching red shoots with dark red	5L	30/40	9.92	7.44	6.25
leaves. Small pale yellow flowers in spring are followed by small red berries.	10L	40/60	19.04	14.28	12.00

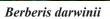
Species	Form/ Pot Size	Height/ Girth	1-24	25-99	100+
BERBERIS cont'd					
- thunbergii Rose Glow. Deciduous shrub up to 1.5m tall. Purple leaves are marbled with pink, turning purple all over. Small yellow-orange flowers in spring followed by small red berries.	2L 10L	20/30 40/60	3.49 16.66	2.62 12.50	2.20 10.50
- wilsoniae. Deciduous shrub up to 1m tall. Small grey-green leaves turn orange-red in autumn. Yellow flowers in summer followed by translucent coral-red berries.	3L	30/40	3.02	2.26	1.90
BETULA					
- albo-sinensis Fascination. Fairly slow growing deciduous tree forming a pyramidal crown up to 10m tall. Glossy green leaves turn golden-yellow	B B B	8-10 10-12 12-14	43.64 61.10 82.52	32.73 45.82 61.89	27.50 38.50 52.00
in autumn. Long showy catkins in early spring.	RB	14-16	134.90	101.17	85.00
The red-brown shoots peel with age, changing	RB	16-18	174.57	130.93	110.00
colour through pink and cream before turning	RB	18-20	238.05	178.54	150.00
pure white - a most attractive feature.	RB	20-25	285.66	214.25	180.00
- ermanii. A strong growing deciduous tree up to 15m tall, upright at first before broadening with	B B	6-8 8-10	30.55 36.66	22.91 27.49	19.25 23.10
age. Leaves are deep green and rather triangular,	В	10-12	57.53	43.15	36.25
turning bright yellow in autumn. These are dropped early in the autumn before other Betula	B RB	12-14 14-16	73.80 123.79	55.35 92.84	46.50 78.00
species. The bark is creamy white, tinged cream	RB	16-18	141.24	105.93	89.00
and pink. Catkins appear with the leaves. Can	RB	18-20	230.12	172.59	145.00
be susceptible to sea winds.	RB	20-25	293.60	220.20	185.00
- jacquemontii. Syn. utilis Jacquemontii, utilis Doorenbos. West Himalayan Birch. A deciduous	ВВ	175/200 200/250	21.42 24.60	16.07 18.45	13.50 15.50
tree with an ascending crown which broadens	RB ms	200/250	107.92	80.94	68.00
with age up to 15m tall. The dark green leaves	RB ms	250/300	155.53	116.64	98.00
turn a bright golden yellow in autumn. The	RB ms	300/350	222.18	166.64	140.00
outstanding feature of this tree is its bright	RB ms	350/400	274.95	206.21	173.25
white peeling bark, and is effective singly, as a	В	6-8	30.55	22.91	19.25
multi-stem, or planted in a group.	В	8-10	46.42	34.81	29.25
	В	10-12	58.72	44.04	37.00

	Pot Size	Girth	1-24	25-99	100+
	B RB	12-14 14-16	107.92 155.53	80.94 116.64	68.00 98.00
	RB RB RB RB	16-18 18-20 20-25 25-30	222.18 261.86 380.88 pric	166.64 196.39 285.66 ces on req	140.00 165.00 240.00
- nigra. River Birch. A fairly fast growing, deciduous tree with an irregular crown shape, which can be rather spreading, reaching up to 15m tall. The young bark starts silvery white before turning shades of pink, orange and brown, to finally almost black. The bark flakes and curls throughout the year giving a fine display. The green leaves turn bright yellow in autumn. Whilst ideal as an informal tree in damp situations, it will withstand drier locations.	B B B B R B RB RB RB	175/200 200/250 6-8 8-10 10-12 12-14 14-16 16-18 18-20 20-25	22.54 28.57 30.55 39.12 49.20 67.45 103.16 142.83 214.25 253.92	16.90 21.42 22.91 29.34 36.90 50.59 77.37 107.12 160.68 190.44	14.20 18.00 19.25 24.65 31.00 42.50 65.00 90.00 135.00 160.00
- papyrifera. Canoe or Paper Bark Birch. A fast growing deciduous tree with slightly pendulous branches, forming a open irregular crown up to 15m tall. The juvenile bark is red-brown before turning white with age. Bark peels off in papery	B B B B	150/175 175/200 6-8 8-10 10-12	3.33 4.92 22.61 26.66 35.71	2.50 3.69 16.96 20.00 26.78	2.10 3.10 14.25 16.80 22.50

Form/ Height/



Species





Buddleja Lochinch

Species	Form/ Pot Size	Height/ Girth	1-24	25-99	100+
BETULA cont'd	T OU SIZE	Girtii	1-2-7	23-77	1001
- papyrifera cont'd	В	12-14	57.13	42.85	36.00
strips. The dull green leaves turn yellow in	RB	14-16	84.90	63.68	53.50
autumn. At its best in moist but well-drained soil.	RB	16-18	99.19	74.39	62.50
	RB	18-20	166.64	124.98	105.00
	RB	20-25	190.44	142.83	120.00
- pendula. Syn. alba, verrucosa. Silver Birch.	B 1+0	40/60	0.41	0.31	0.26
A graceful deciduous native tree up to 20m tall,	B 1+1	40/60	0.57	0.43	0.36
casting only light shade due to its loose open	B 1+1	60/90	0.73	0.55	0.46
conical crown. Shoot tips are usually	B 1+1	90/120	0.84	0.63	0.53
pendulous. Bark is silvery white and slightly	B 1+1	120/150	1.21	0.90	0.76
flaking. Mature trunks turn black at base with	В	150/175	3.11	2.33	1.96
coarse deep fissures forming. The leaves are	В	175/200	4.92	3.69	3.10
diamond shaped and fairly small, turning a rich	В	200/250	6.74	5.06	4.25
yellow colour in autumn. Good in relatively dry	RB ms	250/300	98.39	73.80	62.00
soil, they dislike compaction, changes in water	RB ms	300/350	122.20	91.65	77.00
table levels and poorly drained sites.	RB ms	350/400	150.77	113.07	95.00
	RB ms	400/450	174.57	130.93	110.00
	В	6-8	16.66	12.50	10.50
	В	8-10	21.42	16.07	13.50
	В	10-12	26.90	20.17	16.95
	В	12-14	42.29	31.72	26.65
	RB	14-16	76.18	57.13	48.00
	RB	16-18	127.75	95.82	80.50
	RB	18-20	150.77	113.07	95.00
	RB	20-25	214.25	160.68	135.00
- pendula Tristis A deciduous tree up to 15m tall,	В	6-8	30.55	22.91	19.25
forming a narrow head with slendour weeping	В	8-10	44.44	33.33	28.00
branches. Bark remains silvery white with age.	В	10-12	50.78	38.09	32.00
Green leaves turn a rich yellow in autumn.	В	12-14	73.80	55.35	46.50
Dislikes soil compaction and sea winds.	RB	14-16	117.44	88.08	74.00
	RB	16-18	155.53	116.64	98.00
	RB	18-20	198.38	148.78	125.00
	RB	20-25	269.79	202.34	170.00

Species	Form/	Height/			
	Pot Size	Girth	1-24	25-99	100+
- pendula Youngii. A dome shaped deciduous	В	6-8	30.55	22.91	19.25
weeping tree with arching branches that tend	В	8-10	44.44	33.33	28.00
to reach the ground. Reaches up to 4m tall and	В	10-12	50.78	38.09	32.00
wide. Green leaves turn brilliant yellow in	В	12-14	73.32	54.99	46.20
autumn.	RB	14-16	119.03	89.27	75.00
	RB	16-18	150.77	113.07	95.00
	RB	18+	pric	es on req	uest
	_				
- pubescens. Downy or White Birch. Native	B 1+0	40-60	0.41	0.31	0.26
deciduous tree up to 20m tall. Unlike pendula,	B 1+1	40-60	0.57	0.43	0.36
the bark on the trunk remains white or grey	B 1+1	60-90	0.73	0.55	0.46
rather than black throughout its life. The shoots	B 1+1	90-120	0.84	0.63	0.53
are less pendulous, and the leaves are more	B 1+1	120-150	1.21	0.90	0.76
rounded, turning a yellow-brown in autumn.	В	150/175	6.03	4.52	3.80
Young leaves and twigs are soft to the touch due	В	175/200	7.14	5.36	4.50
to the fine hairs which cover them. Generally	В	200/250	8.25	6.19	5.20
does better than pendula on moist soils.	В	6-8	13.49	10.12	8.50
•	В	8-10	17.14	12.85	10.80
	В	10-12	26.98	20.23	17.00
	В	12-14	41.58	31.18	26.20
	RB	14-16	92.05	69.03	58.00
	RB	16-18	107.92	80.94	68.00
	RB	18-20	134.90	101.17	85.00
	RB	20-25	174.57	130.93	110.00
BUDDLEJA					
- davidii Black Knight. Deciduous shrub up to	3L	40/60	3.49	2.62	2.20
3m tall with deep purple flowers in summer. Prune hard back in spring.	10L	60/80	15.24	11.43	9.60
- davidii Empire Blue. Deciduous shrub up to 3m	3L	40/60	3.49	2.62	2.20
tall with rich violet-blue flowers with an orange eye. Prune hard back in spring.	10L	60/80	15.24	11.43	9.60
- davidii Royal Red. Deciduous shrub up to 3m	3L	40/60	3.49	2.62	2.20
tall with dark red-purple flowers in summer. Prune hard back in spring.	10L	60/80	15.24	11.43	9.60

Species	Form/	Height/			
	Pot Size	Girth	1-24	25-99	100+
BUDDLEJA cont'd					
- davidii White Profusion. Deciduous shrub up to	3L	40/60	3.49	2.62	2.20
3m tall with white flowers and a yellow eye.	10L	60/80	15.24	11.43	9.60
Prune hard back in spring.					
- globosa. The Orange Ball Bush. Semi-evergreen	3L	40/60	4.52	3.39	2.85
shrub up to 4m tall with round balls of orange-	10L	60/80	22.22	16.66	14.00
yellow flowers in June. Prune after flowering.					
- Lochinch. Deciduous shrub up to 2m tall with	3L	40/60	3.49	2.62	2.20
grey-green leaves and blue flowers with orange	10L	60/80	15.24	11.43	9.60
eyes. Prune hard back in spring.					
- Nanho Blue. Deciduous shrub up to 1.5m tall	3L	30/40	3.49	2.62	2.20
with grey-green leaves and violet-blue flowers.	10L	60/80	15.24	11.43	9.60
Prune hard back in spring.					
- Nanho Purple. Deciduous shrub up to 1.5m tall	3L	30/40	3.49	2.62	2.20
with grey-green leaves and dark purple flowers.	10L	60/80	15.24	11.43	9.60
Prune hard back in spring.					
BUXUS					
- sempervirens. Common Box. A slow growing	1.5L	15/20	4.44	3.33	2.80
evergreen shrub used mainly for hedging and	2L	20/30	5.08	3.81	3.20
topiary. Best in a well drained sunny position,	5L	30/40	11.90	8.93	7.50
but tolerant of light shade.	10L	40/60	18.25	13.69	11.50
- Topiary Balls. From 30cm to 1m diameter.			pric	es on req	uest
- Topiary Cones. From 40cm to 1.8m tall.			pric	es on req	uest
- Topiary Shapes. Available on request			pric	es on req	uest
CALLUNA					
- vulgaris. Heather. We offer a range of varieties	0.5L		1.51	1.13	0.95
of these dwarf flowering evergreen shrubs. They	1L		2.86	2.14	1.80
prefer an acid soil and sunny position.	2L		4.44	3.33	2.80

Species	Form/	Height/			
	Pot Size	Girth	1-24	25-99	100+
CAMELLIA					
- Named varieties. Evergreen shrubs requiring	2L	30/40	13.49	10.12	8.50
some frost protection, ideally located in a lime-	5L	40/60	25.39	19.04	16.00
free, moist, well-drained soil, in either light	10L	60/80	35.71	26.78	22.50
shade or facing away from the morning sun.	15L	80/100	70.62	52.97	44.50
There are many hundreds of varieties. The most	30L	100/125	126.88	95.16	79.95
popular are Japonica and Williamsii hybrids.	50L	125/150	169.02	126.76	106.50
	70L	150/180	261.86	196.39	165.00
CARPINUS					
- betulus. Hornbeam. A densely branched,	B 1+0	40-60	0.44	0.33	0.28
deciduous tree, up to 15m tall. The trunk has a	B 1+1	40-60	0.70	0.52	0.44
smooth grey bark which becomes fluted with age.	B 1+1	60-90	0.86	0.64	0.54
The ovate deeply ribbed leaves are doubly	B 1+1	90-120	1.52	1.14	0.96
serrated, and are a fresh green colour turning	B 1+1	120-150	2.19	1.64	1.38
yellow-brown in autumn. Some of these leaves	B fthd	150/175	8.73	6.55	5.50
will be retained throughout the winter. Thrives	B fthd	175/200	11.03	8.27	6.95
in most soil conditions.	B fthd	200/250	15.08	11.31	9.50
	В	6-8	21.98	16.48	13.85
	В	8-10	36.50	27.38	23.00
	В	10-12	42.06	31.54	26.50
	В	12-14	58.72	44.04	37.00
	В	14-16	70.62	52.97	44.50
	RB	16-18	124.58	93.43	78.50





Buxus sempervirens

Ceanothus thyrsiflorus repens

Species	Form/ Pot Size	Height/ Girth	1-24	25-99	100+
CARPINUS cont'd	1 ot Size	Onth	1-24	23-77	100
- betulus cont'd	RB	18-20	153.94	115.45	97.00
	RB	20-25	222.18	166.64	140.00
	RB	25+	pric	es on req	uest
- betulus Fastigiata. Syn. Pyramidalis. A	В	8-10	44.44	33.33	28.00
deciduous tree up to 15m tall with ascending	В	10-12	50.78	38.09	32.00
branches creating a narrow pyramidal head,	В	12-14	63.48	47.61	40.00
which broadens with age to create a head which	В	14-16	103.16	77.37	65.00
is tear drop shaped. Leaf shape and colour as	RB	16-18	134.90	101.17	85.00
species. Can be supplied feathered or clear	RB	18-20	166.64	124.98	105.00
stemmed.	RB	20-25	253.92	190.44	160.00
	RB	25+	pric	es on req	uest
- betulus Frans Fontaine. A narrow growing	В	8-10	44.44	33.33	28.00
deciduous tree to 15m tall, but only 3m wide at	В	10-12	52.37	39.28	33.00
maturity. Leaf shape and colour as species. The	В	12-14	63.48	47.61	40.00
columnar growth makes it ideal as an avenue	В	14-16	103.16	77.37	65.00
tree. Can be supplied feathered or clear stemmed.	RB	16-18	134.90	101.17	85.00
	RB	18-20	174.57	130.93	110.00
	RB	20-25	261.86	196.39	165.00
	RB	25+	pric	es on req	uest
CARYOPTERIS					
- clandonensis Heavenly Blue. Deciduous shrub	2L	20/30	3.67	2.75	2.31
with aromatic grey-green leaves up to 60cm tall.	5L	30/40	10.32	7.74	6.50
Heads of bright blue flowers in late summer.	JL	30/40	10.52	7.74	0.30
reduces of origin orac flowers in the summer.					
CASTANEA					
- sativa. Sweet Chestnut. Fast growing, broad	В	6-8	31.01	23.26	19.54
crowned, deciduous tree up to 30m tall. The long	В	8-10	45.23	33.92	28.50
green leaves are broadly lanceolate & serrated.	В	10-12	50.78	38.09	32.00
The mature bark has spirally ascending cracks	В	12-14	65.07	48.80	41.00
as though the tree has twisted on its own axis.	В	14-16	76.18	57.13	48.00
Large creamy white catkin flowers up to 20cm	В	16-18	103.16	77.37	65.00
long appear in June, the female of which develop	RB	18-20	166.64	124.98	105.00
into edible chestnuts after warm summers.	RB	20-25	225.35	169.02	142.00
· · · · · · · · · · · · · · · · · · ·					

Species	Form/ Pot Size	Height/ Girth	1-24	25-99	100+
CEANOTHUS					
- Autumnal Blue. Upright evergreen shrub up to	3L	40/60	4.44	3.33	2.80
3m tall with glossy green leaves. Rounded heads of light blue flowers from July onwards.	10L	80/100	19.84	14.88	12.50
- Blue Mound. Evergreen shrub with glossy green	2L	30/40	2.86	2.14	1.80
leaves, forming a dense mound up to 1m tall and 2m wide. Deep blue flowers in late spring.	10L	80/100	19.84	14.88	12.50
- Burkwoodii. Evergreen shrub with glossy green	2L	30/40	4.44	3.33	2.80
leaves. Rich blue clusters of flowers from July to October. Up to 2m tall, taller against a wall.	10L	80/100	19.84	14.88	12.50
- thyrsiflorus repens. Creeping Blue Blossom.	2L	20/30	2.86	2.14	1.80
Semi-prostrate evergreen forming a low mound	5L	30/40	10.32	7.74	6.50
up to 1m tall, and 2.5m wide. Covered with mid-blue flowers in May-June.	10L	60/80	19.84	14.88	12.50
CHAENOMELES					
- japonica. Syn. Cydonia japonica or maulei.	3L	40/60	3.81	2.86	2.40
Flowering Quince. Deciduous shrub up to 1m	10L	60/80	18.25	13.69	11.50
tall with red-orange flowers in spring, followed by rounded yellow fruits in autumn.					
- superba Jet Trail. Deciduous shrub up to 1.5m	2L	30/40	4.44	3.33	2.80
tall with white flowers in spring before the leaves emerge, followed by green fruit in autumn.	10L	60/80	18.25	13.69	11.50
- superba Crimson and Gold Deciduous shrub	2L	30/40	4.44	3.33	2.80
up to 1.5m tall with crimson, gold-centred flowers	5L	40/60	10.32	7.74	6.50
in spring followed by green fruit in autumn.	10L	60/80	18.25	13.69	11.50
- superba Pink Lady. Deciduous shrub up to 1.5m	2L	40/60	4.44	3.33	2.80
tall with dark pink flowers in spring before the leaves emerge followed by green fruit in autumn.	10L	60/80	18.25	13.69	11.50

Species	Form/ Pot Size	Height/	1.24	25.00	100 :
CHOISYA	Pot Size	Girth	1-24	25-99	100+
- Aztec Pearl. Evergreen shrub up to 2m tall, with	2L	20/30	4.44	3.33	2.80
slender dark green leaves. Fragrant white flowers	5L	30/40	10.87	8.15	6.85
are bourne in clusters from spring onwards.	10L	40/60	19.84	14.88	12.50
are boarne in clasters from spring onwards.	TOL	10/00	17.04	14.00	12.50
- ternata. Mexican Orange Blossom. Evergreen	2L	20/30	3.81	2.86	2.40
shrub up to 2m tall and wide with dark green	5L	30/40	8.73	6.55	5.50
glossy leaves. Clusters of fragrant white flowers	10L	40/60	16.66	12.50	10.50
from late spring onwards.					
J					
- ternata Sundance. Evergreen shrub up to 2m tall	2L	20/30	3.81	2.86	2.40
with bright yellow leaves. Clusters of fragrant	5L	30/40	9.92	7.44	6.25
white flowers from late spring onwards.	10L	40/60	18.25	13.69	11.50
, , ,					
CISTUS					
- corbariensis. Drought tolerant evergreen shrub	2L	20/30	2.86	2.14	1.80
up to 1m tall. Dark green leaves. Pink buds open	5L		10.32	7.74	6.50
to white flowers with yellow eyes in summer.					
- pulverulentus Sunset. Evergreen shrub up to 1m	2L	20/30	2.86	2.14	1.80
tall with whorled grey-green leaves. Rosy pink,	5L		10.32	7.74	6.50
yellow centred flowers in summer.					
- purpureus. Evergreen shrub up to 1m tall with	2L	20/30	2.86	2.14	1.80
dark green leaves. Pink-purple flowers with	5L		10.32	7.74	6.50
maroon blotches and a yellow centre in summer.					
- Silver Pink. Evergreen shrub up to 80cm tall	2L	20/30	2.86	2.14	1.80
with grey-green leaves. Profuse clear pink	5L		10.32	7.74	6.50
flowers fading to white in its centre in summer.					
CODDVI INF					
CORDYLINE - australis. New Zealand Cabbage Palm.	2L	40/60	4.76	3.57	3.00
Evergreen tree reaching up to 5m tall. Green	10L	60/80	28.57	21.42	3.00 18.00
sword-like leaves, which form a trunk with age.	IUL	00/80		21.42 m availal	
Large dense spikes of small scented white flowers			_	es on req	
appear in mid-summer.			Pin	on req	12000

Species	Form/	Height/			
	Pot Size	Girth	1-24	25-99	100+
- australis Purpurea. Purple sword-like leaves.	2L	40/60	5.40	4.05	3.40
	10L	60/80	28.57	21.42	18.00
- Red Star. Dark red sword-like leaves.	2L	40/60	5.40	4.05	3.40
	10L	60/80	28.57	21.42	18.00
- Sundance. Green sword-like leaves with a red	2L	40/60	7.14	5.36	4.50
central stripe.	10L	60/80	28.57	21.42	18.00
- Torbay Dazzler. Leaves striped green and white.	2L	40/60	7.14	5.36	4.50
	10L	60/80	28.57	21.42	18.00
CORNUS					
- alba. Deciduous shrub up to 3m tall. Green	B 1+1	40-60	0.70	0.52	0.44
leaves turn red shades in autumn. White flowers	B 1+1	60-90	0.89	0.67	0.56
in May, followed by bluish-white berries. Rich	3L	40/60	2.54	1.90	1.60
red stems in winter.	10L	60/80	15.08	11.31	9.50
- alba Aurea. Deciduous shrub up to 2.5m tall.	3L	40/60	4.13	3.09	2.60
Golden yellow leaves turn deep yellow in autumn.	5L	40/60	10.32	7.74	6.50
White flowers in May, followed by bluish-white	10L	60/80	18.33	13.75	11.55
berries. Red stems in winter.					





Cornus alba Gouchaltii

Cornus kousa

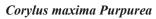
Species	Form/ Pot Size	Height/ Girth	1-24	25-99	100+
CORNUS cont'd					
- alba Elegantissima. Deciduous shrub up to 4m	B 1+1	40-60	1.75	1.31	1.10
tall. Grey-green leaves margined with white.	B 1+1	60-90	1.98	1.49	1.25
Flat cream flower heads in May are followed by	2L	40/60	2.54	1.90	1.60
white berries. Rich red stems in winter.	5L	60/80	8.73	6.55	5.50
	10L	80/100	18.33	13.75	11.55
- alba Gouchaltii. Deciduous shrub up to 2m tall.	B 1+1	40-60	1.75	1.31	1.10
Leaves are variegated with green, yellow and	B 1+1	60-90	1.98	1.49	1.25
pink markings. Cream flowers followed by blue-	2L	40/60	2.54	1.90	1.60
white berries. Red stems in winter.	5L	60/80	9.92	7.44	6.25
	10L	80/100	16.66	12.50	10.50
- alba Ivory Halo. Deciduous shrub up to 2m tall.	2L	40/60	3.57	2.68	2.25
Grey-green leaves edged cream-white. Red stems	10L	80/100	18.25	13.69	11.50
in winter. This is, in effect, a compact form of					
the old favourite Elegantissima.					
all a Varralida di Davida ana alambana (a 25 m	D 1 : 1	40.60	1.02	0.77	0.65
- alba Kesselringii. Deciduous shrub up to 2.5m	B 1+1	40-60	1.03	0.77	0.65
tall. Green leaves turn red shades in autumn.	B 1+1	60-90	1.51	1.13	0.95
Cream flowers followed by white berries.	2L		2.94	2.20	1.85
Dark red-black stems in winter.	-				
- alba Sibirica. Deciduous shrub up to 2.5m tall.	B 1+1	40-60	0.76	0.57	0.48
Green leaves turn red shades in autumn. Cream	B 1+1	60-90	0.92	0.69	0.58
flowers followed by blue-white berries. Very	3L	40/60	2.54	1.90	1.60
bright rich crimson-red shoots in winter.	5L	60/80	9.92	7.44	6.25
	10L	80/100	16.66	12.50	10.50
- controversa Variegata. Slow growing deciduous	10L	80/100	60.31	45.23	38.00
tree up to 8m tall. Green leaves margined with					
white. Spectacular in May, when the tiers of					
horizontal branches are covered in cream flowers.					
·	1				
- florida Rainbow. Slow growing deciduous tree	10L	100/120	53.96	40.47	34.00
with an upright habit up to 3m tall. White floral	30L	120/150	101.57	76.18	64.00
bracts in May. Green leaves are margined in					
gold, which turn rich red shades in autumn.					

Species	Form/ Pot Size	Height/ Girth	1-24	25-99	100+
- kousa Chinensis. Large shrub or small tree up to 7m tall. White floral bracts in May followed by red strawberry-like fruits. Green leaves turn red- purple shades in autumn. Dislikes chalky soils.	15L	100/125	60.31	45.23	38.00
- sanguinea Midwinter Fire. Deciduous shrub up to 1.5m tall. Green leaves turn orange-yellow in autumn. White flowers followed by blue berries. Bright orange-red stems in winter.	B 1+1	40-60	2.38	1.79	1.50
	B 1+1	60-90	2.94	2.20	1.85
	3L	30/40	4.52	3.39	2.85
	10L	40/60	19.84	14.88	12.50
- stolonifera Flaviramea. Deciduous shrub up to 2.5m tall. Green leaves turn yellow in autumn. White flowers followed by white berries. Yellow stems in winter.	B 1+1	40-60	0.60	0.45	0.38
	B 1+1	60-90	0.76	0.57	0.48
	3L	60/80	2.35	1.76	1.48
	10L	80/100	16.27	12.20	10.25
- stolonifera Kelseyi. Dwarf form up to 1m tall. Green leaves turn purple in autumn. White flowers followed by white berries. Red tipped yellow stems in winter.	2L	20/30	4.13	3.09	2.60
CORYLUS - avellana. Common Hazel. Deciduous shrub or tree up to 10m tall. Yellow catkins in spring. Double serrated heart shaped green leaves turn yellow in autumn. Hazel nuts ripen in autumn.	B 1+1	40-60	0.67	0.50	0.42
	B 1+1	60-90	0.76	0.57	0.48
	2L	60/80	2.94	2.20	1.85
- avellana Contorta. Corkscrew Hazel. Deciduous slow growing shrub up to 3m tall with strangely contorted branches. Yellow catkins in spring.	3L	30/40	15.08	11.31	9.50
	10L	80/100	29.60	22.20	18.65
- colurna. Turkish Hazel. Deciduous fast growing broadly pyramidal tree up to 20m tall. Yellow catkins in early spring are followed by large rounded hairy leaves. Clusters of edible nuts are produced in autumn. The bark is grey-brown corky and corrugated. Deep rooting and drought tolerant. Ideal for avenue planting.	B B B B RB RB	8-10 10-12 12-14 14-16 16-18 18-20 20-25	38.09 50.78 78.95 101.57 141.24 211.47 238.05	28.57 38.09 59.21 76.18 105.93 158.60 178.54	24.00 32.00 49.75 64.00 89.00 133.25 150.00

Species		Height/			
CODVILIC ALL	Pot Size	Girth	1-24	25-99	100+
CORYLUS cont'd	21	40/60	7 .00	2.01	2.20
- maxima Purpurea. Purple Leaf Filbert. Large	3L	40/60	5.08	3.81	3.20
deciduous shrub with deep purple leaves.	5L	60/80	15.08	11.31	9.50
	10L	80/100	22.61	16.96	14.25
COTINUS					
- coggygria. Smoke Bush. Deciduous shrub up to	3L	30/40	6.27	4.70	3.95
2.5m tall. Green leaves turn yellow to red shades	10L	60/80	17.77	13.33	11.20
in autumn. Large airy flower plumes in July.					
- coggygria Grace. Large deciduous shrub. Large	3L	30/40	6.27	4.70	3.95
purple leaves, which turn brilliant red shades in	5L	40/60	16.90	12.68	10.65
autumn. Pinky-purple flower plumes in summer.	10L	60/80	23.96	17.97	15.10
- coggygria Royal Purple. Deep purple leaves	3L	30/40	6.27	4.70	3.95
which turn red shades in autumn.	5L	40/60	14.12	10.59	8.90
	10L	60/80	19.84	14.88	12.50
COTONEASTER					
- conspicuus Decorus. Evergreen shrub up to 1m	2L	30/40	2.14	1.61	1.35
tall and 2m wide. Arching branches of small	10L	60/80	18.14	13.60	11.43
glossy dark green leaves. White flowers in early					
summer followed by numerous red berries.					
- Coral Beauty. Evergreen shrub up to 1m tall and	2L	30/40	1.87	1.40	1.18
2m wide. White flowers are followed by abundant	10L	40/60	18.14	13.60	11.43
orange-red berries in autumn.					
- Cornubia. Semi-evergreen shrub or small tree	3L	60/80	3.33	2.50	2.10
up to 6m tall. Relatively large, dark green	10L	125/150	19.44	14.58	12.25
lanceolate leaves. White flowers in late spring	RB ms	175/200	107.92	80.94	68.00
are followed by abundant clusters of red berries	RB ms	200/250	139.66	104.74	88.00
in autumn. Berries frequently disappear quickly	RB ms	250/300	187.27	140.45	118.00
as the birds strip the plant clean.	В	6-8	41.26	30.95	26.00
	В	8-10	50.78	38.09	32.00
	В	10-12	60.31	45.23	38.00
	В	12-14	76.18	57.13	48.00

Species	Form/	Height/			
	Pot Size	Girth	1-24	25-99	100+
- dammeri. Spreading evergreen shrub up to 50cm tall and 2m wide. Small white flowers in late spring are followed by bright red berries in autumn. Makes an ideal ground cover plant.	2L	20/30	2.03	1.52	1.28
- franchetii. Semi-evergreen shrub with arching stems up to 3m tall, clothed in greyish-green leaves, paler beneath. White flowers are followed by bright orange-red berries.	2L	40/60	2.56	1.92	1.61
	10L	80/100	17.41	13.06	10.97
- horizontalis. Deciduous shrub with herring-bone branches up to 2m wide. Small green leaves turn red shades in autumn. Small pinkish-white flowers in spring are followed by small red berries.	2L	20/30	2.35	1.76	1.48
	5L	40/60	9.92	7.44	6.25
	10L	60/80	16.27	12.20	10.25
- lacteus. Evergreen shrub with drooping stems up to 3m tall. Deep green ovate leaves are grey below. White flowers in June are followed by long lasting red berries in clusters.	2L	30/40	2.25	1.69	1.42
	10L	80/100	16.27	12.20	10.25
- microphyllus. Evergreen shrub up to 50cm tall and 1.5m wide. Very small glossy green leaves. Tiny white flowers are followed by red berries.	2L	20/30	2.16	1.62	1.36
	10L	40/60	17.77	13.33	11.20







Crataegus monogyna

Species	Form/ Pot Size	Height/ Girth	1-24	25-99	100+
COTONEASTER cont'd					
- simonsii. Upright semi-evergreen shrub up to 2.5m tall. Small ovate green leaves turn red shades in autumn. White flowers are followed by orange-red berries.	3L 10L	60/80 80/100	2.86 15.55	2.14 11.66	1.80 9.80
- Skogholm. Evergreen shrub up to 60cm tall and 3m wide. Small white flowers are followed by sparse coral-red berries. Ideal as a groundcover.	2L	30/40	1.87	1.40	1.18
- x watereri John Waterer. Semi-evergreen shrub up to 6m tall. Relatively large dark green lanceolate leaves. White flowers in spring are followed by abundant red berries.	3L 10L	60/80 100/125	2.86 17.77	2.14 13.33	1.80 11.20
CRATAEGUS					
- monogyna. Common Hawthorn. Deciduous tree up to 8m tall. Lobed green leaves turn yellow in autumn. Creamy white flowers in spring are followed by red berries. Thorny branches.	2L B 1+0 B 1+1 B 1+1 B 1+1 B 1+1 B fthd B fthd B fthd B B B	60/80 40/60 40/60 60/90 90/120 120/150 150/180 180/210 210/250 6-8 8-10 10-12 12-14	2.94 0.38 0.48 0.57 0.83 1.41 5.55 8.73 11.90 28.57 38.09 41.26 60.31	2.20 0.29 0.36 0.43 0.62 1.06 4.17 6.55 8.93 21.42 28.57 30.95 45.23	1.85 0.24 0.30 0.36 0.52 0.89 3.50 5.50 7.50 18.00 24.00 26.00 38.00
- oxycantha Paul's Scarlet. Syn. Coccinea Plena, Paulii. Deciduous tree forming a dense rounded crown up to 6m tall. Lobed dark green leaves turn yellow-orange shades in autumn. Profuse double red flowers in early May are followed by red fruit in autumn. Branches are less thorny than the species.	B B B RB RB RB	6-8 8-10 10-12 12-14 14-16 16-18 18-20 20-25	20.00 41.26 50.78 60.31 92.05 119.03 174.57 253.92	15.00 30.95 38.09 45.23 69.03 89.27 130.93 190.44	12.60 26.00 32.00 38.00 58.00 75.00 110.00

Species		Height/	1.24	25.00	100
	Pot Size	Girth	1-24	25-99	100+
- prunifolia Splendens. A vigorous small, broad-	В	6-8	22.22	16.66	14.00
headed tree up to 6m tall. Polished dark green	В	8-10	38.09	28.57	24.00
oval leaves turn orange-red shades in autumn.	В	10-12	44.44	33.33	28.00
White flowers in May give rise to long-lasting	В	12-14	55.55	41.66	35.00
red fruit. Tolerant of a wide range of conditions.	RB	14-16	95.22	71.42	60.00
	RB	16-18	125.37	94.03	79.00
	RB	18-20	177.74	133.31	112.00
	RB	20-25	222.18	166.64	140.00
CYTISUS					
- kewensis. Semi-prostrate deciduous shrub with dense arching stems up to 40cm tall. Cream	2L	30/40	3.57	2.68	2.25
flowers in May.					
- praecox. Warminster Broom. Deciduous shrub up to 1.2m tall with profuse cream flowers in May.	2L	30/40	2.86	2.14	1.80
- praecox Albus. Deciduous shrub up to 1.2m tall with profuse white flowers in May.	2L	30/40	2.86	2.14	1.80
	21	20/40	• 06	2.1.1	1.00
- praecox Allgold. Deciduous shrub up to 1.5m	2L	30/40	2.86	2.14	1.80
tall with profuse rich yellow flowers in May.	5L	40/60	10.32	7.74	6.50
	10L	60/80	16.66	12.50	10.50
- scoparius. Common Broom. Native deciduous shrub up to 1.5m tall with profuse yellow flowers.	2L	30/40	2.86	2.14	1.80
- Lena. Deciduous shrub up to 1.5m tall with profuse red and yellow flowers in May.	2L	30/40	3.02	2.26	1.90

DAPHNE

- mezereum Rubra Deciduous shrub up to 1.2m tall. Erect shoots are clothed with fragrant red-purple flowers in February-March, followed by pale green leaves and poisonous red berries.

prices on request

Species	Form/ Pot Size	Height/ Girth	1-24	25-99	100+
DAPHNE cont'd					
- odora Aureomarginata. Slow growing evergreen shrub up to 1.5m tall. Very fragrant pale pink flowers from purple buds in early spring. Leaves have a yellow-white margin.			pric	uest	
DEUTZIA					
- Mont Rose. Deciduous shrub up to 1.2m tall.	3L	40/60	4.05	3.04	2.55
Panicles of rose-pink flowers in early summer.	10L	60/80	16.66	12.50	10.50
- scabra Pride of Rochester. Deciduous shaggy-	3L	40/60	4.05	3.04	2.55
barked shrub up to 2m tall. White flowers flushed pink in June.	10L	60/80	16.66	12.50	10.50
ELAEAGNUS					
- ebbingei. Evergreen shrub up to 3m tall. Dark	3L	30/40	3.89	2.92	2,45
green leaves are silvery below. Small fragrant	5L	40/60	10.32	7.74	6.50
creamy-white flowers in autumn.	10L	60/80	17.30	12.97	10.90
	25L	100/125	44.44	33.33	28.00
- ebbingei Limelight. Evergreen shrub up to 3m	3L	40/60	4.92	3.69	3.10
tall. Young leaves are silvery green, developing	10L	60/80	17.14	12.85	10.80
a broad central yellow blotch with age.	25L	100/125	44.44	33.33	28.00
- pungens Maculata. Evergreen shrub up to 2.5m	3L	30/40	5.08	3.81	3.20
tall. Spiny branches bear glossy yellow leaves	5L	40/60	11.51	8.63	7.25
with green edges. Fragrant silvery-white flowers	10L	60/80	19.84	14.88	12.50
are followed by brown-red fruits.	25L	80/100	44.44	33.33	28.00
ERICA					
- Heather. We can offer a wide range of both	0.5L		1.51	1.13	0.95
winter and summer flowering varieties. Winter	1L		2.86	2.14	1.80
flowering varieties tolerate some lime in the soil.	2L		4.44	3.33	2.80
ESCALLONIA					
- Apple Blossom. Evergreen shrub up to 2m tall.	3L	30/40	3.81	2.86	2.40
Glossy dark green leaves. Apple blossom-pink	10L	60/80	16.66	12.50	10.50
tubular flowers from June to September.					

Species	Form/	Height/			
	Pot Size	Girth	1-24	25-99	100+
- C.F. Ball. Evergreen shrub up to 3m tall, with	2L	30/40	2.98	2.24	1.88
small glossy dark green leaves. Crimson-red	10L	60/80	16.66	12.50	10.50
tubular flowers throughout summer.					
- Crimson Spire. Upright evergreen shrub up to	2L	30/40	2.98	2.24	1.88
	5L	40/60	10.71	8.03	6.75
2.5m tall. Large glossy dark green leaves.					
Crimson tubular flowers in summer.	10L	60/80	16.66	12.50	10.50
- Donard Radiance. Compact evergreen shrub up	2L	30/40	2.98	2.24	1.88
to 2m tall. Large glossy dark green leaves. Deep	10L	60/80	16.66	12.50	10.50
pink tubular flowers in summer.		00/80	10.00	12.30	10.30
- Donard Seedling. Evergreen shrub up to 2.5m	2L	30/40	2.98	2.24	1.88
tall. Glossy dark green leaves. Pale pink flushed	5L	40/60	10.71	8.03	6.75
white tubular flowers in summer.	10L	60/80	16.66	12.50	10.50
white thoutar flowers in summer.		00/00	10.00	12.30	10.50
- Iveyi. Upright evergreen shrub up to 3m tall.	2L	30/40	2.98	2.24	1.88
Glossy dark green leaves. Profuse white flowers	5L	40/60	10.71	8.03	6.75
in summer.	10L	60/80	18.25	13.69	11.50
	102	00.00	10.20	10.05	11.00
- macrantha. Evergreen shrub up to 3m tall.	2L	30/40	2.98	2.24	1.88
Glossy green leaves. Deep pinky-red tubular	5L	40/60	10.71	8.03	6.75
flowers in summer.	10L	60/80	16.66	12.50	10.50
J					





Cytisus Lena

Escallonia Iveyi

Species	Form/ Pot Size	Height/ Girth	1-24	25-99	100+
ESCALLONIA cont'd					
- Pride of Donard. Compact evergreen shrub up	2L	30/40	2.98	2.24	1.88
to 1.5m tall. Large glossy dark green leaves.	3L	40/60	3.81	2.86	2.40
Bright rose-red tubular flowers in summer.	10L	60/80	16.66	12.50	10.50
- Red Elf. Compact evergreen shrub up to 1.2m	2L	30/40	2.98	2.24	1.88
tall. Small glossy dark green leaves. Small red	3L	40/60	3.81	2.86	2.40
tubular flowers in summer.	10L	60/80	16.66	12.50	10.50
EUCALYPTUS					
- gunnii. Cider Gum. Fast growing evergreen tree.	3L	40/60	10.32	7.74	6.50
Rounded grey-blue leaves mature to grey-green	10L	150/175	44.44	33.33	28.00
lanceolate leaves. Excellent stooled shrub.	15L	175/200	57.13	42.85	36.00
- niphophila. Snow Gum. Evergreen tree. Lance	3L	40/60	10.32	7.74	6.50
shaped leathery leaves are carried on grey-white	10L	150/175	44.44	33.33	28.00
shoots which are red when young. The bark is					
grey-green and cream splashed.					
EUONYMUS					
- alatus. Winged Spindle or Burning Bush.	2L	30/40	8.73	6.55	5.50
Deciduous shrub up to 2m tall. Green leaves	10L	60/80	19.84	14.88	12.50
turn bright red in autumn. Small cream flowers					
are followed by purple-red fruit which split to					
orange seeds. Branches develop corky wings.					
annonceus Decidueus shunkun to 2m tall	B 1+1	40-60	0.60	0.45	0.38
 europaeus. Deciduous shrub up to 3m tall. Dark green leaves turn red shades in autumn. 	В 1+1	60-90	0.60 0.71	0.45 0.54	0.38 0.45
_	2L	40/60	3.14	2.36	1.98
Small yellow flowers are followed by red fruit	5L	60/80			
which split to orange seeds.		00/80	10.71	8.03	6.75
- fortunei Darts Blanket. Wintercreeper.	2L	20/30	2.35	1.76	1.48
Evergreen groundcover. Dark green leaves turn	2L	20/30	2.55	1.70	1.70
bronze-red in autumn.					
o. o. 22 . ou in warmin.					
- fortunei Emerald 'n' Gold. Compact evergreen	2L	20/30	2.22	1.67	1.40
shrub up to 60cm tall and 1m wide. Small oval	5L	30/40	8.73	6.55	5.50
green leaves edged yellow. Insignificant flowers.	10L	40/60	15.08	11.31	9.50
5 5 7 1 m 6 7 1 m 7 1 m 7 1 m 1 7 1 m 1 7 1 m 1 1 m 1 1 m 1 1 m 1 1 m 1 1 m 1 1 m					

Species	Form/	Height/			
	Pot Size	Girth	1-24	25-99	100+
- fortunei Emerald Gaiety. Compact evergreen	2L	20/30	2.22	1.67	1.40
shrub up to 60cm tall and 1m wide. Small oval	5L	30/40	8.73	6.55	5.50
green leaves edged white, turning pink in winter.	10L	40/60	15.08	11.31	9.50
- japonicus. Dense evergreen shrub up to 1.8m	2L	20/30	3.33	2.50	2.10
tall. Glossy dark green leaves. Insignificant	10L	60/80	17.85	13.39	11.25
white flowers followed by orange fruits.	25L	80/100	50.78	38.09	32.00
- japonicus Aureo-pictus. Upright evergreen	2L	20/30	3.81	2.86	2.40
shrub up to 2m tall. Oval green leaves have a	5L	30/40	10.32	7.74	6.50
bright golden central splash. Yellow young stems.	10L	40/60	17.14	12.85	10.80
- japonicus Bravo. Upright evergreen shrub up to	2L	20/30	3.81	2.86	2.40
2m tall. Glossy oval grey-green leaves are edged	5L	30/40	10.32	7.74	6.50
with creamy-white margins. Insignificant flowers.	10L	60/80	16.66	12.50	10.50
	25L	80/100	50.78	38.09	32.00
- japonicus Marieke. Compact, slow growing	2L	20/30	3.81	2.86	2.40
evergreen shrub up to 1m tall. Broad green oval	5L	30/40	10.32	7.74	6.50
leaves are margined yellow.	10L	60/80	15.55	11.66	9.80
in anima Ocatan Assuran Usaisht assuran	21	20/20	2 01	2.00	2.40
japonicus Ovatus Aureus. Upright evergreen	2L 10L	20/30 60/80	3.81	2.86 12.50	2.40
shrub up to 1.5m tall. Broad green oval leaves			16.66		10.50
are margined yellow.	25L	80/100	50.78	38.09	32.00
japonicus President Gauthier. Upright	2L	20/30	3.81	2.86	2.40
evergreen shrub up to 2m tall. Oval grey-green	10L	60/80	16.66	12.50	10.50
leaves with creamy-white edges.	25L	80/100	50.78	38.09	32.00
FAGUS					
- sylvatica. Common Beech. A tall growing and	2L	60/80	2.98	2.24	1.88
broad spreading deciduous native tree, up to 20m	B 1+2	40/60	0.76	0.57	0.48
tall. Leaves are broadly oval, opening translucent	B 1+2	60/80	1.02	0.76	0.64
green, ageing to mid-green before turning gold	B 1+2	80/100	1.56	1.17	0.98
and russet shades in autumn. The smooth silvery-	B 1+2	100/120	2.03	1.52	1.28
grey bark is attractive, but can crack from sun	B 1+2	120/150	3.14	2.36	1.98
scortch. Shallow rooting precludes its use as a	В	150/175	5.55	4.17	3.50

Species		Height/	1 24	25.00	100 :
FAGUS cont'd	Pot Size	Girth	1-24	25-99	100+
- sylvatica cont'd	В	175/200	8.89	6.67	5.60
street tree. Requiring ample space to develop its	В	200/250	10.87	8.15	6.85
full character, beech trees will live up to 200	В	250/300	13.49	10.12	8.50
years. Will not tolerate exposed or coastal	В	6-8	28.57	21.42	18.00
locations.	В	8-10	41.26	30.95	26.00
tocutons.	В	10-12	47.61	35.71	30.00
	В	12-14	54.75	41.06	34.50
	В	14-16	69.83	52.37	44.00
	RB	16-18	114.26	85.70	72.00
	RB	18-20	188.85	141.64	119.00
	RB	20-25	261.86	196.39	165.00
	RB	25+		es on req	
	- KD	231	pric	es on req	uest
- sylvatica Asplenifolia. Syn. Heterophylla. Fern-	В	150/175	23.33	17.50	_
leaved or Cut-leaved Beech. Deciduous tree up	В	175/200	27.99	21.00	_
to 12m tall. Narrow, irregularly cut dark green	В	200/250	32.66	24.50	_
leaves. Young trees are relatively narrow and	В	6-8	44.79	33.60	_
slow growing, but growth speeds up later and	В	8-10	55.99	42.00	_
the crown broadens considerably.	В	10-12	65.32	49.00	_
·	В	12-14	74.65	56.00	_
	RB	14-16	90.64	68.00	-
- sylvatica Dawyck. Syn. Fastigiata. A narrow	B fthd	150/175	23.33	17.50	-
columnar deciduous tree up to 20m tall. Upright	B fthd	175/200	27.99	21.00	-
branches and twigs ensures the tree rarely	B fthd	200/250	32.66	24.50	-
exceeds 3m in width. Glossy dark green leaves.	RB fthd	250/300	41.99	31.50	-
Makes a striking specimen tree singluarly, or as	RB fthd	300/350	55.99	42.00	-
an avenue. Will not tolerate exposed or coastal	RB fthd	350/400	83.98	63.00	-
locations.	RB fthd	400/450	121.30	91.00	-
- sylvatica Dawyck Gold. Rich yellow young	B fthd	150/175	23.33	17.50	-
leaves, turning to light green in summer before	B fthd	175/200	27.99	21.00	-
ageing to bright yellow in autumn. Habit similar	B fthd	200/250	32.66	24.50	-
to Dawyck.	RB fthd	250/300	41.99	31.50	-
	RB fthd	300/350	55.99	42.00	-
	RB fthd	350/400	83.98	63.00	-
	RB fthd	400/450	121.30	91.00	-

Species	Form/	Height/			
	Pot Size	Girth	1-24	25-99	100+
	D 01 1	150/175		10	
- sylvatica Dawyck Purple. Purple leaves ageing	B fthd	150/175	23.33	17.50	-
to brown in autumn. Habit similar to Dawyck.	B fthd	175/200	27.99	21.00	-
		200/250	32.66	24.50	-
	RB fthd	250/300	41.99	31.50	-
	RB fthd	300/350	55.99	42.00	-
	RB fthd	350/400	83.98	63.00	-
	RB fthd	400/450	121.30	91.00	-
- sylvatica Pendula. An elegant weeping form of	RB	8-10	37.32	28.00	-
the green beech, which in time can reach up to	RB	10-12	59.99	45.00	-
20m tall and wide. The pendulous branches	RB	12-14	73.32	55.00	-
droop vertically to the ground.	RB	14-16	102.64	77.00	-
	RB	16-18	129.30	97.00	-
	RB	18-20	159.96	120.00	-
	RB	20-25	186.62	140.00	-
- sylvatica Purple Fountain. A narrow upright	RB	8-10	37.32	28.00	-
deciduous tree up to 8m tall. Loose pendulous	RB	10-12	59.99	45.00	-
branches off the central leader are clothed with	RB	12-14	73.32	55.00	-
red-purple leaves, which are notably red when	RB	14-16	102.64	77.00	-
young. Ideal as a specimen tree where space is	RB	16-18	129.30	97.00	-
an issue.	RB	18-20	159.96	120.00	-
	RB	20-25	186.62	140.00	_







Fagus sylvatica

Species	Form/ Pot Size	Height/ Girth	1-24	25-99	100+
FAGUS cont'd					
- sylvatica Purpurea. Syn. Atropunicea. Copper	B 1+2	40/60	1.75	1.31	1.10
Beech. Height and form same as the common	B 1+2	60/80	2.51	1.88	1.58
beech except purple leaves. Young leaves can be	B 1+2	80/100	3.49	2.62	2.20
dark coppery-red, giving rise to the tree being	B 1+2	100/120	4.68	3.51	2.95
called the Copper Beech. Shaded foliage often	B 1+2	120/150	5.95	4.46	3.75
turns greenish-purple.	В	150/175	7.78	5.83	4.90
	В	175/200	13.33	10.00	8.40
	В	200/250	19.84	14.88	12.50
	В	6-8	38.09	28.57	24.00
	В	8-10	47.61	35.71	30.00
	В	10-12	57.13	42.85	36.00
	RB	12-14	90.46	67.84	57.00
	RB	14-16	141.24	105.93	89.00
	RB	16-18	198.38	148.78	125.00
	RB	18-20	269.79	202.34	170.00
	RB	20-25	380.88	285.66	240.00
 sylvatica Riversii. Slow growing deciduous tree up to 20m tall. The glossy dark purple-black leaves consistently hold their colour better than the species, and are held well into autumn. FATSIA japonica. Syn. Aralia sieboldii. Large evergreen shrub up to 4m tall, with glossy, deep-green 	RB RB RB RB RB RB RB	6-8 8-10 10-12 12-14 14-16 16-18 18-20 20-25	38.09 47.61 57.13 90.46 141.24 198.38 269.79 380.88	28.57 35.71 42.85 67.84 105.93 148.78 202.34 285.66	24.00 30.00 36.00 57.00 89.00 125.00 170.00 240.00
palmate leaves. Globular flowerheads of white flowers in autumn. Good for maritime locations. FORSYTHIA	20L		67.45	50.59	42.50
- intermedia Lynwood. Deciduous upright shrub	3L	40/60	3.33	2.50	2.10
up to 3m tall. Yellow star shaped flowers clothe the previous years growth in March-April before the leaves appear. Prune after flowering.	10L	60/80	16.66	12.50	10.50

Species	Form/ Pot Size	Height/ Girth	1-24	25-99	100+
FUCHSIA					
- magellanica Riccartonii. Deciduous shrub up to 2m tall. Scarlet and purple pendant flowers in summer.	2L 10L	20/30 40/60	3.81 18.25	2.86 13.69	2.40 11.50
- Mrs Popple. Deciduous shrub up to 1m tall. Red and mauve pendant flowers in summer.	2L 10L	20/30 40/60	3.81 18.25	2.86 13.69	2.40 11.50
- Tom Thumb. Deciduous shrub up to 50cm tall. Crimson and violet pendant flowers in summer.	2L	20/30	3.81	2.86	2.40
GARRYA					
- elliptica. Evergreen shrub up to 4m tall. Glossy, wavy-edged dark green leaves. Male plants bear long grey-green catkins from January to March. Will withstand maritime conditions, and good on north facing walls.	2L 10L	30/40 80/100	10.32 28.57	7.74 21.42	6.50 18.00
- elliptica James Roof. Male clone with silvery catkins up to 20cm long.	2L 10L	30/40 80/100	10.32 28.57	7.74 21.42	6.50 18.00
GAULTHERIA					
- procumbens. Creeping dwarf evergreen up to 15cm tall. Small dark green leaves. White flowers in late spring are followed by bright red berries which last throughout the winter.	1.5L	20/30	5.08	3.81	3.20
- mucronata. Syn. Pernettya mucronata. Suckering evergreen shrub up to 90cm tall. Small glossy dark green leaves. Small white flowers in spring followed by white, pink or red berries in autumn.	2L 10L	20/30 30/40	6.03 20.00	4.52 15.00	3.80 12.60
GENISTA					
 hispanica. Spanish Gorse. A dense prickly shrub up to 60cm tall, smothered in terminal panicles of yellow 'pea' flowers in May-June. 	2L	20/30	3.33	2.50	2.10

Species	Form/ Pot Size	Height/ Girth	1-24	25-99	100+
GENISTA cont'd					
- lydia. Low growing shrub with arching shoots up	2L	20/30	3.57	2.68	2.25
to 50cm tall. Yellow flowers in May and June.	5L	30/40	11.03	8.27	6.95
GINKGO					
- Go to Conifer Section.					
GLEDITSIA					
- triacanthos Sunburst. Fast growing tree with a	RB	10-12	85.70	64.27	54.00
wide spreading, rather open crown up to 12m	RB	12-14	104.74	78.56	66.00
tall. Grown for its yellow pinnate leaves and	RB	14-16	177.74	133.31	112.00
lack of thorns. Does not fruit and withstands	RB	16-18	220.59	165.44	139.00
pollution, making it ideal for street planting.	RB	18-20	252.33	189.25	159.00
We recommend it is supplied rootballed.	RB	20-25	293.60	220.20	185.00
GRISELINIA					
- littoralis. Large evergreen shrub up to 5m tall.	3L	40/60	3.14	2.36	1.98
Rounded light green glossy leaves. Good	5L	60/80	11.03	8.27	6.95
hedging plant. Withstands maritime conditions.	10L	60/80	18.25	13.69	11.50
Liable to frost damage in cold locations.	25L	125/150	101.57	76.18	64.00
- littoralis Variegata. Less vigorous form up to	2L	30/40	4.44	3.33	2.80
2m tall with variegated green and white leaves.	10L	60/80	19.84	14.88	12.50
HAMAMELIS					
- intermedia Arnold Promise. Large deciduous	5L	40/60	20.63	15.47	13.00
shrub up to 2m tall. Spidery fragrant yellow	10L	60/80	28.57	21.42	18.00
flowers in late winter. Good orange-red autumnal colour.	25L	125/150	60.31	45.23	38.00
- intermedia Diane. As above, with red flowers	5L	40/60	20.63	15.47	13.00
from December to March.	10L	60/80	28.57	21.42	18.00
from December to March.	25L	125/150	60.31	45.23	38.00
to a construction of the second	<i></i>	40/60	20.62	15.45	12.00
- intermedia Jelena. As above, with coppery-	5L	40/60	20.63	15.47	13.00
orange flowers from February to March.	10L	60/80	28.57	21.42	18.00
	25L	125/150	60.31	45.23	38.00

Species	Form/	Height/			
	Pot Size	Girth	1-24	25-99	100+
- mollis Pallida. As above, with abundant fragrant	5L	40/60	20.63	15.47	13.00
sulphur yellow flowers from January to March.	10L	60/80	28.57	21.42	18.00
	25L	125/150	60.31	45.23	38.00
HEBE					
- albicans. Dwarf evergreen shrub up to 30cm tall.	2L	20/30	3.00	2.25	1.89
Small oval grey-green leaves. Stubby spikes of	5L	30/40	10.32	7.74	6.50
white flowers in summer. Very hardy.	10L	30/40	20.00	15.00	12.60
- Autumn Glory. Evergreen shrub with an open habit up to 60cm tall. Rounded green leaves with red margins. Violet flowers in summer.	2L	20/30	3.00	2.25	1.89
- franciscana Blue Gem. Evergreen shrub up to 1m tall. Light green oval shaped leaves. Light mauve flowers in summer into autumn.	2L	20/30	3.00	2.25	1.89
- Great Orme. Evergreen shrub with open habit up to 1.5m tall. Long lance shaped shiny green leaves. Spikes of bright pink flowers in summer.	2L	30/40	3.00	2.25	1.89







Hebe Marjorie

	_	1-24	25-99	100+
1000120			20 33	100
2L	20/30	3.00	2.25	1.89
5L	30/40	10.32	7.74	6.50
10L	30/40	20.00	15.00	12.60
2L	20/30	3.00	2.25	1.89
5L	30/40	10.32	7.74	6.50
10L	30/40	20.00	15.00	12.60
2L	20/30	3.00	2.25	1.89
5L	30/40	10.32	7.74	6.50
10L	30/40	20.00	15.00	12.60
2L	15/20	3.00	2.25	1.89
5L	30/40	10.32	7.74	6.50
10L	30/40	20.00	15.00	12.60
21	20/30	3.00	2 25	1.89
				6.50
10L	30/40	20.00	15.00	12.60
21.	15/20	3.00	2 25	1.89
				6.50
10L	30/40	20.00	15.00	12.60
2L	15/20	3.00	2.25	1.89
5L	30/40	10.32	7.74	6.50
10L	30/40	20.00	15.00	12.60
2L	30/40	3.00	2.25	1.89
	2L 5L 10L 2L 5L 10L	2L 20/30 5L 30/40 10L 30/40 2L 20/30 5L 30/40 10L 30/40 2L 20/30 5L 30/40 10L 30/40 2L 15/20 5L 30/40 10L 30/40 2L 20/30 5L 30/40 10L 30/40 2L 15/20 5L 30/40 10L 30/40 2L 15/20 5L 30/40 10L 30/40 2L 15/20 5L 30/40 10L 30/40	Pot Size Girth 1-24 2L 20/30 3.00 5L 30/40 10.32 10L 30/40 20.00 2L 20/30 3.00 5L 30/40 10.32 10L 30/40 20.00 2L 20/30 3.00 5L 30/40 10.32 10L 30/40 20.00 2L 15/20 3.00 5L 30/40 10.32 10L 30/40 20.00 2L 15/20 3.00 5L 30/40 10.32 10L 30/40 10.32 10L 30/40 20.00	Pot Size Girth 1-24 25-99 2L 20/30 3.00 2.25 5L 30/40 10.32 7.74 10L 30/40 20.00 15.00 2L 20/30 3.00 2.25 5L 30/40 10.32 7.74 10L 30/40 20.00 15.00 2L 20/30 3.00 2.25 5L 30/40 10.32 7.74 10L 30/40 20.00 15.00 2L 15/20 3.00 2.25 5L 30/40 10.32 7.74 10L 30/40 20.00 15.00 2L 20/30 3.00 2.25 5L 30/40 10.32 7.74 10L 30/40 20.00 15.00 2L 15/20 3.00 2.25 5L 30/40 10.32 7.74 10L 30/40 20.00 15.00

Species		Height/			
HIDDODILLE.	Pot Size	Girth	1-24	25-99	100+
НІРРОРНАЕ	D 1 1 1	40.60	0.50	0.50	0.44
- rhamnoides. Sea Buckthorn. Deciduous shrub	B 1+1	40-60	0.70	0.52	0.44
up to 6m tall. Silvery green leaves on thorny	B 1+1	60-90	0.92	0.69	0.58
stems. Insignificant flowers are followed by	2L	40/60	3.89	2.92	2.45
bright orange berries on female plants in	10L	60/80	20.55	15.41	12.95
autumn, lasting well into winter.					
HYDRANGEA					
- arborescens Annabelle. Deciduous shrub up to	2L	40/60	5.40	4.05	3.40
2.5m tall. Green ovate leaves turn yellow in	5L	40/60	13.49	10.12	8.50
autumn. Large spherical heads of sterile white	10L	60/80	20.55	15.41	12.95
flowers in summer fade to pale green with age.					
- macrophylla. Lacecaps and Hortensias	3L	20/30	4.44	3.33	2.80
(Mophead). Deciduous shrub. Acid soils produce	5L	30/40	14.28	10.71	9.00
blue flowers, alkaline soils produce pink flowers.	10L	40/60	17.85	13.39	11.25
White flowers are unaffected.					
- paniculata Grandiflora. Deciduous shrub up to	2L	30/40	5.40	4.05	3.40
3m tall with large ovate green leaves. Cones of	10L	60/80	17.85	13.39	11.25
sterile white flowers from August onwards,					
becoming pink flushed with age. Prune in March.					
- quercifolia. Oak-leaved Hydrangea. Deciduous	2L	40/60	7.71	5.78	4.86
shrub up to 2m tall and wide. Large lobed green	10L	60/80	25.39	19.04	16.00
leaves turn bronze-purple then orange shades					
in autumn. Panicles of white flowers in summer.					
HYPERICUM					
- calycinum. Rose of Sharon. Spreading semi-	1.5L	10/15	3.09	2.32	1.95
evergreen shrub up to 60cm tall. Large yellow					
flowers in summer. Good ground cover in shade.					
Spreads by underground runners. Recommend					
annual pruning to control risk of rust.					
- Hidcote. Compact semi-evergreen shrub up to	2L	20/30	2.30	1.73	1.45
2m tall. Large yellow flowers all summer. Does	5L	40/60	9.13	6.84	5.75
well in most soils, both in sun or light shade.	10L	40/60	15.08	11.31	9.50
wen in most sons, oon in san or right shade.	101	-10/00	13.00	11.31	2.30

Species	Form/ Pot Size	Height/ Girth	1-24	25-99	100+
HYPERICUM cont'd					
- moserianum. Semi-evergreen shrub with	2L	20/30	2.30	1.73	1.45
arching stems up to 50cm tall. Yellow flowers	10L	40/60	15.08	11.31	9.50
from July to October.					
- moserianum Tricolor. Semi-evergreen shrub up	2L	10/15	3.81	2.86	2.40
to 30cm tall. Variegated leaves of green, white	10L	40/60	17.85	13.39	11.25
and pink shades. Bright yellow flowers in summer.					
ILEX					
- altaclarensis Golden King. Evergreen shrub or	2L	40/60	5.08	3.81	3.20
small tree. Leaves are green, boldly margined	10L	60/80	22.22	16.66	14.00
with yellow, and have very few spines. Produces	Larger	sizes ava	ilable - p	orices on 1	request
good crops of red berries when pollinated.					
- aquifolium. Common Holly. Native evergreen	2L	40/60	3.57	2.68	2.25
shrub or small tree. The glossy green leaves are	3L	60/80	4.44	3.33	2.80
variably spiny. Persistant red berries are	10L	80/100	18.73	14.04	11.80
produced on female plants.	Larger	sizes ava	ilable - p	rices on 1	request
- aquifolium Alaska. Evergreen shrub with a	2L	40/60	3.57	2.68	2.25
pyramidal habit. Dark green, glossy, spiny	10L	60/80	17.77	13.33	11.20
leaves. Reliable crops of red berries in winter.	Larger	sizes ava	ilable - p	orices on 1	request
- aquifolium Argentea Marginata. Evergreen	2L	30/40	5.08	3.81	3.20
shrub with silver-white margined leaves. Free	10L	60/80	17.77	13.33	11.20
berrying red berries in winter.	Larger	sizes ava	ilable - p	orices on 1	request
- aquifolium J.C. Van Tol. Evergreen, dark	2L	30/40	4.44	3.33	2.80
glossy green leanes which are almost spineless.	5L	40/60	12.46	9.34	7.85
Self-fertile red fruited form, with berries lasting	15L	80/100	15.24	11.43	9.60
throughout winter.	25L	150/175	60.31	45.23	38.00
	Larger	sizes ava	ilable - p	rices on 1	request
- crenata Convexa. Box leaved Holly. Evergreen	2L	20/30	6.11	4.58	3.85
shrub up to 1.5m tall with small glossy convex					
green leaves. Small dull white flowers are					
followed by small black berries in autumn.					

Species	Form/	Height/			
	Pot Size	Girth	1-24	25-99	100+
- crenata Golden Gem. Compact evergreen shrub up to 1m tall. Small gold leaves turning yellow- green with age. Sparse black berries in winter.	2L	20/30	6.03	4.52	3.80
JASMINUM					
- nudiflorum. Winter flowering Jasmine.	2L	60/80	7.62	5.71	4.80
Deciduous shrub, covered with masses of yellow	10L	100/125	20.00	15.00	12.60
flowers on arching green stems in winter and	25L F	150/175	55.55	41.66	35.00
early spring. Does well as a wall shrub or as a					
free growing rambling shrub.					
JUGLANS					
- nigra. Black Walnut. Fast growing deciduous	RB	10-12	60.31	45.23	38.00
tree with a broadly pyramidal crown, reaching	RB	12-14	101.57	76.18	64.00
up to 40m tall given time. The deeply fissured	RB	14-16	125.37	94.03	79.00
bark turns almost black with age. Large pinnate	RB	16-18	155.53	116.64	98.00
leaves can reach 60cm in length. Fruit is most	RB	18-20	190.44	142.83	120.00
often found in pairs after about 15 years. Best on a well-drained lime rich soil.	RB	20-25	222.18	166.64	140.00
- regia. Common or European Walnut. Large	RB	10-12	60.31	45.23	38.00
deciduous tree up to 20m tall with a more	RB	12-14	101.57	76.18	64.00
irregular rounded head than the Black Walnut.	RB	14-16	125.37	94.03	79.00







Ilex altaclarensis Golden King

Species	Form/ Pot Size	Height/ Girth	1-24	25-99	100+
JUGLANS cont'd					
- regia cont'd	RB	16-18	155.53	116.64	98.00
Large pinnate leaves have an aroma when	RB	18-20	190.44	142.83	120.00
crushed. Self fertile producing edible walnuts	RB	20-25	222.18	166.64	140.00
in autumn once the tree is established.					
KERRIA					
- japonica Pleniflora. Suckering deciduous shrub	3L	40/60	3.33	2.50	2.10
up to 2.5m tall. Arching green shoots with	10L	60/80	16.27	12.20	10.25
serrated bright green leaves. Double yellow					
flowers in late spring.					
KOLKWITZIA					
- amabilis Pink Cloud. Deciduous arching shrub	3L	40/60	4.76	3.57	3.00
up to 3m tall, which is clothed in deep pink,	10L	60/80	16.27	12.20	10.25
yellow throated flowers in May-June.					
LABURNUM					
- x watereri Vossii. A small deciduous tree up to	В	6-8	28.57	21.42	18.00
8m tall with dark green foliage. In late spring,	В	8-10	53.96	40.47	34.00
it is covered in pendulous racemes up to 60cm	В	10-12	66.65	49.99	42.00
long of bright yellow pea flowers, followed by	В	12-14	82.52	61.89	52.00
small black seeds. All parts of the plant are	В	14-16	139.66	104.74	88.00
poisonous. Can be trained over pergolas, or	RB	16-18	230.12	172.59	145.00
planted as a single specimen tree.			200012	1.2.0	110100
LAURUS					
- nobilis. Bay Laurel. Evergreen shrub with	3L	30/40	6.03	4.52	3.80
aromatic dark green leaves. Insignificant clusters	5L	40/60	11.11	8.33	7.00
of greenish-yellow flowers in spring. Can be	10L	60/80	20.00	15.00	12.60
damaged by frost in colder areas.	Lar	ger sizes	-	-	able
		pric	es on req	uest	
LAVANDULA					
- angustifolia. Evergreen shrub up to 1m tall with	2L	15/20	2.86	2.14	1.80
aromatic grey-green leaves. Mid-purple flowers	5L	20/30	10.32	7.74	6.50
are held on 30cm tall stems from July onwards.					

Species	Form/ Pot Size	Height/ Girth	1-24	25-99	100+
- angustifolia Hidcote. Compact evergreen shrub	2L	15/20	2.86	2.14	1.80
up to 60cm tall with grey-green aromatic leaves.	5L	20/30	10.32	7.74	6.50
Deep violet-blue flowers from July onwards.	10L	40/60	19.84	14.88	12.50
- angustifolia Munstead. Compact evergreen	2L	15/20	2.86	2.14	1.80
shrub up to 50cm tall with grey-green aromatic	5L	20/30	10.32	7.74	6.50
leaves. Blue flowers from July onwards.	10L	40/60	19.84	14.88	12.50
- angustifolia Vera. Dutch Lavender. A robust	2L	15/20	2.86	2.14	1.80
evergreen shrub with grey-green leaves up to	5L	20/30	10.32	7.74	6.50
Im tall. Blue flowers from late July.	10L	40/60	19.84	14.88	12.50
- intermedia Edelweiss. Evergreen shrub up to 60cm tall with aromatic grey-green leaves. White flowers from July onwards.	2L	15/20	4.44	3.33	2.80
- stoechas. French Lavender. Dwarf aromatic shrub up to 60cm tall with grey-green leaves. Purple flower bracts on the end of short stalks. Requires winter protection.	2L	15/20	4.44	3.33	2.80
LAVATERA					
- olbia Barnsley. Vigorous deciduous shrub up to	3L	40/60	4.44	3.33	2.80
2m tall, with three lobed grey-green leaves. Masses of white flowers with a pink eye age to pale pink from June onwards.	10L	80/100	19.44	14.58	12.25
- Rosea. Habit as above, with large rose pink	3L	40/60	4.44	3.33	2.80
flowers.	10L	80/100	19.44	14.58	12.25
LEUCOTHOE					
- fontainesiana Scarletta. Evergreen shrub up to	2L	20/30	6.03	4.52	3.80
1.5m tall. Long slim glossy leaves are red when	5L	30/40	11.03	8.27	6.95
they open, before turning green and then bronze colours in the autumn. Requires an acidic soil.	10L	40/60	19.84	14.88	12.50

Species	Form/	Height/			
	Pot Size	Girth	1-24	25-99	100+
LIGUSTRUM					
- jonandrum. Evergreen shrub up to 2m tall with	25L	1/2 Std	107.92	80.94	68.00
dark green glossy leaves. White flowers in					
spring are followed by small black berries.					
- ovalifolium. Green Privet. Semi-evergreen	B 0+1	40/60	0.70	0.52	0.44
shrub up to 3m tall with shiny oval green leaves.	B 0+1	60/80	1.08	0.81	0.68
If unpruned, will produce clusters of fragrant	2L	40/60	2.98	2.24	1.88
white flowers followed by small black berries.	10L	60/80	17.46	13.09	11.00
Ideal for hedging, will withstand air pollution.					
- ovalifolium Aureum. Golden Privet. Less	B 0+2	40/60	2.94	2.20	1.85
vigorous than the green form. Leaves are boldly	2L	30/40	3.81	2.86	2.40
margined with yellow.	3L	40/60	4.44	3.33	2.80
	10L	60/80	17.46	13.09	11.00
LIQUIDAMBAR					
- styraciflua Worplesdon. Sweet Gum. Deciduous	RB	10-12	50.65	38.00	_
tree forming a pyramidal head up to 25m tall.	RB	12-14	65.32	49.00	_
Shiny dark green leaves are deeply incised and	RB	14-16	93.31	70.00	_
primarily five lobed, turning fantastic shades of	RB	16-18	121.30	91.00	_
yellow, orange and red in autumn. Corky	RB	18-20	213.28	160.00	_
branches and trunk are a feature on older trees.	RB	20-25	373.24	280.00	-
LIRIODENDRON					
- tulipifera. Tulip Tree. Fast growing deciduous	RB	10-12	59.99	45.00	-
tree forming a broadly pyramidal crown up to	RB	12-14	113.31	85.00	-
25m tall. Four lobed shiny green leaves turn a	RB	14-16	146.63	110.00	-
rich yellow in autumn. Mature trees bear tulip	RB	16-18	199.95	150.00	-
shaped yellow flowers in June and July, which	RB	18-20	239.94	180.00	-
are orange banded at the base. A deep loose soil	RB	20-25	319.92	240.00	-
is required for the fleshy tap root.					
LONICERA					
- nitida Baggesens Gold. Dense evergreen shrub	2L	20/30	2.98	2.24	1.88
up to 1.5m tall. Small rich yellow leaves turn	5L	40/60	9.92	7.44	6.25
green-yellow in winter. Responds well to pruning.	10L	60/80	16.27	12.20	10.25

Species	Form/	Height/			
	Pot Size	Girth	1-24	25-99	100+
- nitida May Green. Evergreen shrub up to 1m	2L	20/30	1.87	1.40	1.18
tall and 1.5m spread. Light green glossy leaves.	5L	30/40	8.73	6.55	5.50
Ideal groundcover for sun or semi-shade.	10L	40/60	15.08	11.31	9.50
- nitida Lemon Beauty. An attractive form as	2L	20/30	4.44	3.33	2.80
above with lemon yellow margined leaves.	10L	40/60	17.77	13.33	11.20
- nitida Silver Beauty. An attractive form as	2L	20/30	4.44	3.33	2.80
above with silvery-white margined leaves.	10L	40/60	17.77	13.33	11.20
- pileata. Evergreen horizontally branching shrub	2L	20/30	1.87	1.40	1.18
up to 1.5m tall and wide. Small glossy dark green	5L	30/40	8.73	6.55	5.50
oval leaves. Insignificant white flowers followed	10L	40/60	15.08	11.31	9.50
by violet berries. Ideal for shady conditions.					
MAGNOLIA					
- grandiflora. Evergreen tree or shrub up to 10m	15L	100/125	50.65	38.00	-
tall. Large oval glossy green leaves, red-brown	30L	120/150	117.30	88.00	-
felted below. Large fragrant creamy-white flowers.	-				
- liliiflora Nigra. Deciduous shrub with dark	15L	80/100	28.57	21.42	18.00
green leaves up to 3m tall. Purple flowers,	30L	100/125	69.98	52.50	-



flushed white inside, produced in April-May and





30L 125/150 **117.30 88.00**

Liquidambar styraciflua Worplesdon

MAGNOLIA cont'd - loebneri Leonard Messel. Deciduous small tree or large shrub up to 8m tall. Star-shaped, pale pink flowers on bare branches in mid-spring. - x soulangeana. Deciduous large shrub up to 6m tall. Large white tulip-shaped flowers, flushed purple at the base, appear in April-May around the same time as the leaves. Will not tolerate shallow chalk soils. - stellata. Deciduous slow growing shrub up to 5m tall. Silky buds open to star-shaped white flowers profusely bourne in March and April before the leaves emerge. Will tolerate some lime. Ideal for small gardens. - Susan. Deciduous upright shrub up to 4m tall. Dark slender buds open to narrow goblet shaped red-purple flowers in mid-spring. Flower colour is paler on the inside. - Aquifolium. Oregan grape. Evergreen shrub up to 1m tall. Dark green leaves reminiscent of Holly can turn purple in winter. Clusters of yellow flowers in spring followed by blue-black berries.	25-99 21.42 35.71 21.42 47.01 52.50 63.00 84.00 21.42 47.01 45.00 63.00 84.00 14.28 47.01 45.00	18.00 30.00 18.00 39.50 - - - 18.00 39.50 - - - - - - - - - - - - - - - - - - -	Upright racemes of yellow flowers in winter and early spring are followed by blue-black berries. - Winter Sun. Similar to Charity, but up to 2.5m tall and later flowering with lemon-yellow flowers. MALUS - Evereste. Deciduous tree forming a pyramidal crown up to 7m tall, which broadens with age. Dark green slightly lobed leaves turn yelloworange in autumn. Pink flower buds open to masses of bright white flowers in May, followed by abundant red flushed orange-yellow fruits which last well into winter. Pollution tolerant, showing good resistance to mildew and scab. - hupehensis. Deciduous tree with ascending	25L 3L 10L 25L B B B B R B R R B RB	80/100 30/40 60/80 80/100 6-8 8-10 10-12 12-14 14-16 16-18 18-20 20-25	1-24 85.31 4.44 18.65 85.31 28.57 41.26 50.78 66.65 92.05 107.92 214.25 285.66	25-99 64.00 3.33 13.99 64.00 21.42 30.95 38.09 49.99 69.03 80.94 160.68 214.25	2.8 11.3 - 18.0 26.0 32.0 42.0 58.0 68.0 135.
- loebneri Leonard Messel. Deciduous small tree or large shrub up to 8m tall. Star-shaped, pale pink flowers on bare branches in mid-spring. - x soulangeana. Deciduous large shrub up to 6m tall. Large white tulip-shaped flowers, flushed purple at the base, appear in April-May around the same time as the leaves. Will not tolerate shallow chalk soils. - stellata. Deciduous slow growing shrub up to 3m tall. Silky buds open to star-shaped white flowers profusely bourne in March and April before the leaves emerge. Will tolerate some lime. Ideal for small gardens. - Susan. Deciduous upright shrub up to 4m tall. Dark slender buds open to narrow goblet shaped red-purple flowers in mid-spring. Flower colour is paler on the inside. - aquifolium. Oregan grape. Evergreen shrub up to 1m tall. Dark green leaves reminiscent of Holly can turn purple in winter. Clusters of yellow flowers in spring followed by blue-black berries. - aquifolium Apollo. Similar to above in colour, 2L 20/30 6.27	35.71 21.42 47.01 52.50 63.00 84.00 21.42 47.01 45.00 63.00 84.00 14.28 47.01	18.00 39.50 - - - 18.00 39.50 - - - -	 early spring are followed by blue-black berries. Winter Sun. Similar to Charity, but up to 2.5m tall and later flowering with lemon-yellow flowers. MALUS Evereste. Deciduous tree forming a pyramidal crown up to 7m tall, which broadens with age. Dark green slightly lobed leaves turn yelloworange in autumn. Pink flower buds open to masses of bright white flowers in May, followed by abundant red flushed orange-yellow fruits which last well into winter. Pollution tolerant, showing good resistance to mildew and scab. 	3L 10L 25L B B B B B B	30/40 60/80 80/100 6-8 8-10 10-12 12-14 14-16 16-18 18-20	4.44 18.65 85.31 28.57 41.26 50.78 66.65 92.05 107.92 214.25	3.33 13.99 64.00 21.42 30.95 38.09 49.99 69.03 80.94 160.68	18.: 26.: 32.: 42.: 58.: 68.:
or large shrub up to 8m tall. Star-shaped, pale pink flowers on bare branches in mid-spring. - x soulangeana. Deciduous large shrub up to 6m tall. Large white tulip-shaped flowers, flushed purple at the base, appear in April-May around the same time as the leaves. Will not tolerate shallow chalk soils. - stellata. Deciduous slow growing shrub up to 3m tall. Silky buds open to star-shaped white flowers profusely bourne in March and April before the leaves emerge. Will tolerate some lime. Ideal for small gardens. - Susan. Deciduous upright shrub up to 4m tall. Dark slender buds open to narrow goblet shaped red-purple flowers in mid-spring. Flower colour is paler on the inside. - aquifolium. Oregan grape. Evergreen shrub up to Int all. Dark green leaves reminiscent of Holly can turn purple in winter. Clusters of yellow flowers in spring followed by blue-black berries. - aquifolium Apollo. Similar to above in colour, 2L 20/30 6.27	21.42 47.01 52.50 63.00 84.00 21.42 47.01 45.00 63.00 84.00	18.00 39.50 - - - 18.00 39.50 - - - -	 early spring are followed by blue-black berries. Winter Sun. Similar to Charity, but up to 2.5m tall and later flowering with lemon-yellow flowers. MALUS Evereste. Deciduous tree forming a pyramidal crown up to 7m tall, which broadens with age. Dark green slightly lobed leaves turn yelloworange in autumn. Pink flower buds open to masses of bright white flowers in May, followed by abundant red flushed orange-yellow fruits which last well into winter. Pollution tolerant, showing good resistance to mildew and scab. 	10L 25L B B B B B B	60/80 80/100 6-8 8-10 10-12 12-14 14-16 16-18 18-20	18.65 85.31 28.57 41.26 50.78 66.65 92.05 107.92 214.25	13.99 64.00 21.42 30.95 38.09 49.99 69.03 80.94 160.68	18.4 26.4 32.4 42.6 68.6 135.
- x soulangeana. Deciduous large shrub up to 6m tall. Large white tulip-shaped flowers, flushed purple at the base, appear in April-May around the same time as the leaves. Will not tolerate shallow chalk soils. - stellata. Deciduous slow growing shrub up to 3m tall. Silky buds open to star-shaped white flowers profusely bourne in March and April before the leaves emerge. Will tolerate some lime. Ideal for small gardens. - Susan. Deciduous upright shrub up to 4m tall. Dark slender buds open to narrow goblet shaped red-purple flowers in mid-spring. Flower colour is paler on the inside. - aquifolium. Oregan grape. Evergreen shrub up to 1m tall. Dark green leaves reminiscent of Holly can turn purple in winter. Clusters of yellow flowers in spring followed by blue-black berries. - aquifolium Apollo. Similar to above in colour, 2L 20/30 6.27	47.01 52.50 63.00 84.00 21.42 47.01 45.00 63.00 84.00 14.28 47.01	18.00 39.50 - - - 18.00 39.50 - - - -	 Winter Sun. Similar to Charity, but up to 2.5m tall and later flowering with lemon-yellow flowers. MALUS Evereste. Deciduous tree forming a pyramidal crown up to 7m tall, which broadens with age. Dark green slightly lobed leaves turn yelloworange in autumn. Pink flower buds open to masses of bright white flowers in May, followed by abundant red flushed orange-yellow fruits which last well into winter. Pollution tolerant, showing good resistance to mildew and scab. 	10L 25L B B B B B B	60/80 80/100 6-8 8-10 10-12 12-14 14-16 16-18 18-20	18.65 85.31 28.57 41.26 50.78 66.65 92.05 107.92 214.25	13.99 64.00 21.42 30.95 38.09 49.99 69.03 80.94 160.68	18.4 26.4 32.4 42.6 68.6 135.
- x soulangeana. Deciduous large shrub up to 6m tall. Large white tulip-shaped flowers, flushed purple at the base, appear in April-May around the same time as the leaves. Will not tolerate shallow chalk soils. - stellata. Deciduous slow growing shrub up to 3m tall. Silky buds open to star-shaped white flowers profusely bourne in March and April before the leaves emerge. Will tolerate some lime. Ideal for small gardens. - Susan. Deciduous upright shrub up to 4m tall. Dark slender buds open to narrow goblet shaped red-purple flowers in mid-spring. Flower colour is paler on the inside. - aquifolium. Oregan grape. Evergreen shrub up to 1m tall. Dark green leaves reminiscent of Holly can turn purple in winter. Clusters of yellow flowers in spring followed by blue-black berries. - aquifolium Apollo. Similar to above in colour, 2L 20/30 6.27	47.01 52.50 63.00 84.00 21.42 47.01 45.00 63.00 84.00 14.28 47.01	39.50 - - - - 18.00 39.50 - - - - - 12.00	tall and later flowering with lemon-yellow flowers. MALUS - Evereste. Deciduous tree forming a pyramidal crown up to 7m tall, which broadens with age. Dark green slightly lobed leaves turn yelloworange in autumn. Pink flower buds open to masses of bright white flowers in May, followed by abundant red flushed orange-yellow fruits which last well into winter. Pollution tolerant, showing good resistance to mildew and scab.	10L 25L B B B B B B	60/80 80/100 6-8 8-10 10-12 12-14 14-16 16-18 18-20	18.65 85.31 28.57 41.26 50.78 66.65 92.05 107.92 214.25	13.99 64.00 21.42 30.95 38.09 49.99 69.03 80.94 160.68	18.4 26.4 32.4 42.6 68.6 135.
tall. Large white tulip-shaped flowers, flushed purple at the base, appear in April-May around the same time as the leaves. Will not tolerate shallow chalk soils. - stellata. Deciduous slow growing shrub up to 3m tall. Silky buds open to star-shaped white flowers profusely bourne in March and April before the leaves emerge. Will tolerate some lime. Ideal for small gardens. - Susan. Deciduous upright shrub up to 4m tall. Dark slender buds open to narrow goblet shaped red-purple flowers in mid-spring. Flower colour is paler on the inside. - aquifolium. Oregan grape. Evergreen shrub up to 1m tall. Dark green leaves reminiscent of Holly can turn purple in winter. Clusters of yellow flowers in spring followed by blue-black berries. - aquifolium Apollo. Similar to above in colour, 2L 20/30 6.27	47.01 52.50 63.00 84.00 21.42 47.01 45.00 63.00 84.00 14.28 47.01	39.50 - - - - 18.00 39.50 - - - - - 12.00	tall and later flowering with lemon-yellow flowers. MALUS - Evereste. Deciduous tree forming a pyramidal crown up to 7m tall, which broadens with age. Dark green slightly lobed leaves turn yelloworange in autumn. Pink flower buds open to masses of bright white flowers in May, followed by abundant red flushed orange-yellow fruits which last well into winter. Pollution tolerant, showing good resistance to mildew and scab.	10L 25L B B B B B B	6-8 8-10 10-12 12-14 14-16 16-18 18-20	18.65 85.31 28.57 41.26 50.78 66.65 92.05 107.92 214.25	13.99 64.00 21.42 30.95 38.09 49.99 69.03 80.94 160.68	18.0 26.0 32.0 42.0 68.0 135.
tall. Large white tulip-shaped flowers, flushed purple at the base, appear in April-May around the same time as the leaves. Will not tolerate shallow chalk soils. - stellata. Deciduous slow growing shrub up to 3m tall. Silky buds open to star-shaped white flowers profusely bourne in March and April before the leaves emerge. Will tolerate some lime. Ideal for small gardens. - Susan. Deciduous upright shrub up to 4m tall. Dark slender buds open to narrow goblet shaped red-purple flowers in mid-spring. Flower colour is paler on the inside. - aquifolium. Oregan grape. Evergreen shrub up to 1m tall. Dark green leaves reminiscent of Holly can turn purple in winter. Clusters of yellow flowers in spring followed by blue-black berries. - aquifolium Apollo. Similar to above in colour, 2L 20/30 6.27	47.01 52.50 63.00 84.00 21.42 47.01 45.00 63.00 84.00 14.28 47.01	39.50 - - - - 18.00 39.50 - - - - - 12.00	MALUS - Evereste. Deciduous tree forming a pyramidal crown up to 7m tall, which broadens with age. Dark green slightly lobed leaves turn yelloworange in autumn. Pink flower buds open to masses of bright white flowers in May, followed by abundant red flushed orange-yellow fruits which last well into winter. Pollution tolerant, showing good resistance to mildew and scab.	B B B B B B	6-8 8-10 10-12 12-14 14-16 16-18 18-20	28.57 41.26 50.78 66.65 92.05 107.92 214.25	21.42 30.95 38.09 49.99 69.03 80.94 160.68	18.0 26.0 32.0 42.0 58.0 68.0
purple at the base, appear in April-May around the same time as the leaves. Will not tolerate shallow chalk soils. - stellata. Deciduous slow growing shrub up to 3m tall. Silky buds open to star-shaped white flowers profusely bourne in March and April 25L 100/125 59.99 before the leaves emerge. Will tolerate some lime. Ideal for small gardens. - Susan. Deciduous upright shrub up to 4m tall. Dark slender buds open to narrow goblet shaped red-purple flowers in mid-spring. Flower colour is paler on the inside. - Aquifolium. Oregan grape. Evergreen shrub up to 10L 40/60 19.84	63.00 84.00 21.42 47.01 45.00 63.00 84.00 14.28 47.01	39.50	- Evereste. Deciduous tree forming a pyramidal crown up to 7m tall, which broadens with age. Dark green slightly lobed leaves turn yelloworange in autumn. Pink flower buds open to masses of bright white flowers in May, followed by abundant red flushed orange-yellow fruits which last well into winter. Pollution tolerant, showing good resistance to mildew and scab.	B B B B B	6-8 8-10 10-12 12-14 14-16 16-18 18-20	28.57 41.26 50.78 66.65 92.05 107.92 214.25	21.42 30.95 38.09 49.99 69.03 80.94 160.68	26.0 32.0 42.0 58.0 68.0
the same time as the leaves. Will not tolerate shallow chalk soils. - stellata. Deciduous slow growing shrub up to 35L 150/175 111.97 - stellata. Deciduous slow growing shrub up to 35M tall. Silky buds open to star-shaped white flowers profusely bourne in March and April before the leaves emerge. Will tolerate some lime. Ideal for small gardens. - Susan. Deciduous upright shrub up to 4m tall. Dark slender buds open to narrow goblet shaped red-purple flowers in mid-spring. Flower colour is paler on the inside. - Susan. Deciduous upright shrub up to 4m tall. Dark slender buds open to narrow goblet shaped red-purple flowers in mid-spring. Flower colour is paler on the inside. - Susan. Deciduous upright shrub up to 4m tall. Dark slender buds open to narrow goblet shaped red-purple flowers in mid-spring. Flower colour is paler on the inside. - Susan. Deciduous upright shrub up to 4m tall. Dark slender buds open to narrow goblet 15L 80/100 62.69 19.04 15L 80/100 62.69 19.04 10L 25/150 83.98 - Susan. Deciduous upright shrub up to 4m tall. Dark slender buds open to narrow goblet 15L 80/100 62.69 19.04 10L 40/60 19.04	21.42 47.01 45.00 63.00 84.00 14.28 47.01	39.50	- Evereste. Deciduous tree forming a pyramidal crown up to 7m tall, which broadens with age. Dark green slightly lobed leaves turn yelloworange in autumn. Pink flower buds open to masses of bright white flowers in May, followed by abundant red flushed orange-yellow fruits which last well into winter. Pollution tolerant, showing good resistance to mildew and scab.	B B B B RB	8-10 10-12 12-14 14-16 16-18 18-20	41.26 50.78 66.65 92.05 107.92 214.25	30.95 38.09 49.99 69.03 80.94 160.68	26.0 32.0 42.0 58.0 68.0
- stellata. Deciduous slow growing shrub up to 3m tall. Silky buds open to star-shaped white flowers profusely bourne in March and April before the leaves emerge. Will tolerate some lime. Ideal for small gardens. - Susan. Deciduous upright shrub up to 4m tall. Dark slender buds open to narrow goblet shaped red-purple flowers in mid-spring. Flower colour is paler on the inside. - aquifolium. Oregan grape. Evergreen shrub up to 1m tall. Dark green leaves reminiscent of Holly can turn purple in winter. Clusters of yellow flowers in spring followed by blue-black berries. - aquifolium Apollo. Similar to above in colour, 2L 20/30 6.27	21.42 47.01 45.00 63.00 84.00 14.28 47.01	39.50	- Evereste. Deciduous tree forming a pyramidal crown up to 7m tall, which broadens with age. Dark green slightly lobed leaves turn yelloworange in autumn. Pink flower buds open to masses of bright white flowers in May, followed by abundant red flushed orange-yellow fruits which last well into winter. Pollution tolerant, showing good resistance to mildew and scab.	B B B B RB	8-10 10-12 12-14 14-16 16-18 18-20	41.26 50.78 66.65 92.05 107.92 214.25	30.95 38.09 49.99 69.03 80.94 160.68	26.0 32.0 42.0 58.0 68.0
- stellata. Deciduous slow growing shrub up to 3m tall. Silky buds open to star-shaped white flowers profusely bourne in March and April before the leaves emerge. Will tolerate some lime. Ideal for small gardens. - Susan. Deciduous upright shrub up to 4m tall. Dark slender buds open to narrow goblet shaped red-purple flowers in mid-spring. Flower colour is paler on the inside. - aquifolium. Oregan grape. Evergreen shrub up to 1m tall. Dark green leaves reminiscent of Holly can turn purple in winter. Clusters of yellow flowers in spring followed by blue-black berries. - aquifolium Apollo. Similar to above in colour, 2L 20/30 6.27	21.42 47.01 45.00 63.00 84.00 14.28 47.01	39.50	crown up to 7m tall, which broadens with age. Dark green slightly lobed leaves turn yellow-orange in autumn. Pink flower buds open to masses of bright white flowers in May, followed by abundant red flushed orange-yellow fruits which last well into winter. Pollution tolerant, showing good resistance to mildew and scab.	B B B B RB	10-12 12-14 14-16 16-18 18-20	41.26 50.78 66.65 92.05 107.92 214.25	30.95 38.09 49.99 69.03 80.94 160.68	26.0 32.0 42.0 58.0 68.0
3m tall. Silky buds open to star-shaped white flowers profusely bourne in March and April before the leaves emerge. Will tolerate some lime. Ideal for small gardens. - Susan. Deciduous upright shrub up to 4m tall. Dark slender buds open to narrow goblet shaped red-purple flowers in mid-spring. Flower colour is paler on the inside. - Aquifolium. Oregan grape. Evergreen shrub up to 1m tall. Dark green leaves reminiscent of Holly can turn purple in winter. Clusters of yellow flowers in spring followed by blue-black berries. - Aquifolium Apollo. Similar to above in colour, 25L 20/30 6.27	47.01 45.00 63.00 84.00 14.28 47.01	39.50	Dark green slightly lobed leaves turn yellow- orange in autumn. Pink flower buds open to masses of bright white flowers in May, followed by abundant red flushed orange-yellow fruits which last well into winter. Pollution tolerant, showing good resistance to mildew and scab.	B B B RB	12-14 14-16 16-18 18-20	50.78 66.65 92.05 107.92 214.25	38.09 49.99 69.03 80.94 160.68	32.0 42.0 58.0 68.0 135.
3m tall. Silky buds open to star-shaped white flowers profusely bourne in March and April before the leaves emerge. Will tolerate some lime. Ideal for small gardens. - Susan. Deciduous upright shrub up to 4m tall. Dark slender buds open to narrow goblet shaped red-purple flowers in mid-spring. Flower colour is paler on the inside. - Aquifolium. Oregan grape. Evergreen shrub up to 1m tall. Dark green leaves reminiscent of Holly can turn purple in winter. Clusters of yellow flowers in spring followed by blue-black berries. - Aquifolium Apollo. Similar to above in colour, 2L 20/30 6.27	47.01 45.00 63.00 84.00 14.28 47.01	39.50	orange in autumn. Pink flower buds open to masses of bright white flowers in May, followed by abundant red flushed orange-yellow fruits which last well into winter. Pollution tolerant, showing good resistance to mildew and scab.	B B B RB	12-14 14-16 16-18 18-20	66.65 92.05 107.92 214.25	49.99 69.03 80.94 160.68	42.0 58.0 68.0 135.
flowers profusely bourne in March and April before the leaves emerge. Will tolerate some lime. Ideal for small gardens. - Susan. Deciduous upright shrub up to 4m tall. Dark slender buds open to narrow goblet shaped red-purple flowers in mid-spring. Flower colour is paler on the inside. - Aquifolium. Oregan grape. Evergreen shrub up to 1m tall. Dark green leaves reminiscent of Holly can turn purple in winter. Clusters of yellow flowers in spring followed by blue-black berries. - Aquifolium Apollo. Similar to above in colour, 25L 100/125 59.99 10L 60/80 19.04 10L 80/100 62.69 100/125 59.99 10L 20/30 3.49 10L 40/60 19.84	63.00 84.00 14.28 47.01	12.00	masses of bright white flowers in May, followed by abundant red flushed orange-yellow fruits which last well into winter. Pollution tolerant, showing good resistance to mildew and scab.	B B RB	14-16 16-18 18-20	92.05 107.92 214.25	69.03 80.94 160.68	58.0 68.0 135.
before the leaves emerge. Will tolerate some lime. Ideal for small gardens. - Susan. Deciduous upright shrub up to 4m tall. Dark slender buds open to narrow goblet shaped red-purple flowers in mid-spring. Flower colour is paler on the inside. - Aquifolium. Oregan grape. Evergreen shrub up to 1m tall. Dark green leaves reminiscent of Holly can turn purple in winter. Clusters of yellow flowers in spring followed by blue-black berries. - Aquifolium Apollo. Similar to above in colour, 35L 125/150 83.98 10L 60/80 19.04 15L 80/100 62.69 25L 100/125 59.99 45L 125/150 83.98	14.28 47.01		by abundant red flushed orange-yellow fruits which last well into winter. Pollution tolerant, showing good resistance to mildew and scab.	RB	18-20	107.92 214.25	80.94 160.68	135.
lime. Ideal for small gardens. - Susan. Deciduous upright shrub up to 4m tall. Dark slender buds open to narrow goblet shaped red-purple flowers in mid-spring. Flower colour is paler on the inside. - Aquifolium. Oregan grape. Evergreen shrub up to 1m tall. Dark green leaves reminiscent of Holly can turn purple in winter. Clusters of yellow flowers in spring followed by blue-black berries. - Aquifolium Apollo. Similar to above in colour, 45L 150/175 111.97 10L 60/80 19.04 15L 80/100 62.69 100/125 59.99 45L 125/150 83.98	14.28 47.01		which last well into winter. Pollution tolerant, showing good resistance to mildew and scab.	RB	18-20	214.25	160.68	135
- Susan. Deciduous upright shrub up to 4m tall. Dark slender buds open to narrow goblet shaped red-purple flowers in mid-spring. Flower colour is paler on the inside. MAHONIA - aquifolium. Oregan grape. Evergreen shrub up to 1m tall. Dark green leaves reminiscent of Holly can turn purple in winter. Clusters of yellow flowers in spring followed by blue-black berries. - aquifolium Apollo. Similar to above in colour, 10L 60/80 19.04 80/100 62.69 25L 100/125 59.99 45L 125/150 83.98	14.28 47.01		showing good resistance to mildew and scab.			285.66	214.25	180
Dark slender buds open to narrow goblet shaped red-purple flowers in mid-spring. 25L 100/125 59.99 Flower colour is paler on the inside. 45L 125/150 83.98 MAHONIA - aquifolium. Oregan grape. Evergreen shrub up to 1m tall. Dark green leaves reminiscent of Holly can turn purple in winter. Clusters of yellow flowers in spring followed by blue-black berries. - aquifolium Apollo. Similar to above in colour, 2L 20/30 6.27	47.01							
Dark slender buds open to narrow goblet shaped red-purple flowers in mid-spring. Flower colour is paler on the inside. MAHONIA - aquifolium. Oregan grape. Evergreen shrub up to 1m tall. Dark green leaves reminiscent of Holly can turn purple in winter. Clusters of yellow flowers in spring followed by blue-black berries. - aquifolium Apollo. Similar to above in colour, 15L 80/100 62.69 25L 100/125 59.99 45L 125/150 83.98		39.50	- hupehensis. Deciduous tree with ascending					
shaped red-purple flowers in mid-spring. Flower colour is paler on the inside. MAHONIA - aquifolium. Oregan grape. Evergreen shrub up to 1m tall. Dark green leaves reminiscent of Holly can turn purple in winter. Clusters of yellow flowers in spring followed by blue-black berries. - aquifolium Apollo. Similar to above in colour, 25L 100/125 59,99 45L 125/150 83.98	45.00			В	6-8	28.57	21.42	18.
Flower colour is paler on the inside. 45L 125/150 83.98 MAHONIA - aquifolium. Oregan grape. Evergreen shrub up to 1m tall. Dark green leaves reminiscent of Holly can turn purple in winter. Clusters of yellow flowers in spring followed by blue-black berries. - aquifolium Apollo. Similar to above in colour, 2L 20/30 6.27	43.00	-	branches up to 6m tall. Pale pink buds open to	В	8-10	41.26	30.95	26.0
MAHONIA - aquifolium. Oregan grape. Evergreen shrub up to 1m tall. Dark green leaves reminiscent of Holly can turn purple in winter. Clusters of yellow flowers in spring followed by blue-black berries. - aquifolium Apollo. Similar to above in colour, 2L 20/30 6.27	63.00	_	fragrant white flowers in May-June, followed by	В	10-12	50.78	38.09	32.0
- aquifolium. Oregan grape. Evergreen shrub up to 1m tall. Dark green leaves reminiscent of Holly can turn purple in winter. Clusters of yellow flowers in spring followed by blue-black berries. - aquifolium Apollo. Similar to above in colour, 2L 20/30 6.27			small deep red fruits in autumn.	В	12-14	66.65	49.99	42.0
to 1m tall. Dark green leaves reminiscent of Holly can turn purple in winter. Clusters of yellow flowers in spring followed by blue-black berries. - aquifolium Apollo. Similar to above in colour, 2L 20/30 6.27				В	14-16	92.05	69.03	58.0
to 1m tall. Dark green leaves reminiscent of Holly can turn purple in winter. Clusters of yellow flowers in spring followed by blue-black berries. - aquifolium Apollo. Similar to above in colour, 2L 20/30 6.27	2.62	2.20		В	16-18	107.92	80.94	68.0
can turn purple in winter. Clusters of yellow flowers in spring followed by blue-black berries. - aquifolium Apollo. Similar to above in colour, 2L 20/30 6.27	14.88	12.50		RB	18-20	214.25	160.68	135.
flowers in spring followed by blue-black berries. - aquifolium Apollo. Similar to above in colour, 2L 20/30 6.27				RB	20-25	285.66	214.25	180.
- aquifolium Apollo. Similar to above in colour, 2L 20/30 6.27								
			- John Downie. Deciduous tree up to 8m tall,	В	6-8	28.57	21.42	18.0
	4.70	3.95	with the upright young growth spreading with	В	8-10	41.26	30.95	26.
but with a denser, more compact habit.			age to form a rounded crown. Green leaves turn	В	10-12	50.78	38.09	32.
			yellow-orange in autumn. Pink flower buds	В	12-14	66.65	49.99	42.
- bealei. Evergreen shrub up to 1.8m tall, with 3L 30/40 4.44	3.33	2.80	open to bright white flowers in May, followed	В	14-16	92.05	69.03	58.
pinnate, stiff, often overlapping leaves. Racemes 10L 60/80 18.65	13.99	11.75	by abundant ovoid orange-red fruits.	В	16-18	107.92	80.94	68.
of yellow flowers from late autumn to early 25L 80/100 85.31	64.00	_	, , , , , , , , , , , , , , , , , , , ,	RB	18-20	214.25	160.68	135.
spring are followed by blue-black berries.				RB	20-25	285.66		180.
- Charity. Evergreen shrub up to 3m tall, with 3L 30/40 4.44		2.80				28.57	21.42	18.0
erect stems of pinnate sharply pointed leaves. 10L 60/80 18.65	3.33	2.00	- x moerlandsii Profusion Improved Deciduous	В	6-8			26.0

Species	Form/	Height/			
	Pot Size	Girth	1-24	25-99	100+
MALUS cont'd					
- x moerlandsii Profusion Improved cont'd	В	10-12	50.78	38.09	32.00
leaves open purple, ageing to a bronze-green	В	12-14	66.65	49.99	42.00
colour. The flowers open red-purple before	В	14-16	92.05	69.03	58.00
fading to pink, followed by small dark red fruit.	В	16-18	107.92	80.94	68.00
Much less prone to scab.	RB	18-20	214.25	160.68	135.00
	RB	20-25	285.66	214.25	180.00
- Rudolph. Deciduous tree, upright when young,	В	6-8	28.57	21.42	18.00
broadening with age to give a rounded crown up	В	8-10	41.26	30.95	26.00
to 7m tall. The leaves open bronze-red, turning	В	10-12	50.78	38.09	32.00
bronze-green in summer. The single rose-red	В	12-14	66.65	49.99	42.00
flowers are followed by prolific small orange-	В	14-16	92.05	69.03	58.00
yellow fruits. Good resistance to scab.	В	16-18	107.92	80.94	68.00
	RB	18-20	214.25	160.68	135.00
	RB	20-25	285.66	214.25	180.00
- x scheideckeri Red Jade. A weeping deciduous	В	210/250	28.57	21.42	18.00
tree up to 3m tall and wide. Green leaves turn	В	6-8	41.26	30.95	26.00
yellow in autumn. Hanging pink buds open to	В	8-10	57.13	42.85	36.00
white flowers, followed by spherical red fruits.					
	54.4	10/60	0.70	o 4=	0.00
- sylvestris. Common Crab apple. Native large	B 1+1	40/60	0.60	0.45	0.38
shrub or small tree up to 8m tall. Serrated	B 1+1	60/90	0.83	0.62	0.52
green leaves emerge in May at the same time as	В	6-8	28.57	21.42	18.00
the flowers. These are white tinged pink,	В	8-10	41.26	30.95	26.00
followed by green fruit which mature to yellow	В	10-12	50.78	38.09	32.00
flushed red. Very sour taste even when ripe.	В	12-14	66.65	49.99	42.00
	В	14-16	92.05	69.03	58.00
	В	16-18	107.92	80.94	68.00
	RB	18-20	214.25	160.68	135.00
	RB	20-25	285.66	214.25	180.00
A Table A. D. of the state of t	D	(0	41.07	20.05	26.00
- trilobata. Deciduous tree, with an upright habit,	В	6-8	41.26	30.95	26.00
forming a pyramidal crown up to 7m tall. Three	В	8-10	50.78	38.09	32.00
lobed green leaves turn red colours in autumn.	В	10-12	63.48	47.61	40.00
White flowers in June are followed by red	В	12-14	82.52	61.89	52.00
flushed green fruits, which tend to form only	В	14-16	107.92	80.94	68.00

Species	Form/	Height/			
	Pot Size	Girth	1-24	25-99	100+
after a long hot summer. Good scab resistance.	В	16-18	150.77	113.07	95.00
Reasonably rare in cultivation.	RB	18-20	261.86	196.39	165.00
•	RB	20-25	333.27	249.95	210.00
trakanaskii Dasiduaus tuos famina a namandu	В	6-8	20.57	21.42	18.00
tschonoskii. Deciduous tree, forming a narrowly	В	8-10	28.57 41.26	30.95	26.00
pyramidal crown up to 10m tall. Young leaves and shoots are covered in a silvery down. White	В	10-12	50.78	38.09	32.00
flowers in spring, rarely setting fruit. Primarily	В	12-14	66.65	49.99	42.00
grown for its spectacular autumn colour ranging	В	14-16	92.05	69.03	58.00
from yellows to reds. Its growth characteristics	В	16-18	107.92	80.94	68.00
and colouring make it an ideal street tree.	RB	18-20	214.25	160.68	135.00
<u> </u>	RB	20-25	285.66	214.25	180.00
yunnanensis Veitchii. Deciduous upright tree	В	6-8	28.57	21.42	18.00
up to 10m tall. White flowers in spring are	В	8-10	41.26	30.95	26.00
followed by bright red fruit. Green leaves turn	В	10-12	50.78	38.09	32.00
spectacular orange and red shades in autumn.	В	12-14	66.65	49.99	42.00
Ideal for use as a street tree.	В	14-16	92.05	69.03	58.00
	В	16-18	107.92	80.94	68.00
	RB	18-20	214.25	160.68	135.00
	RB	20-25	285.66	214.25	180.00





Malus Evereste

Malus Rudolph

Species	Form/ Pot Size	Height/ Girth	1-24	25-99	100+
NANDINA					
- domestica. Evergreen shrub up to 2m tall. Green leaves open red-purple before turning green. Foliage turns red-purple in autumn with onset of cold weather. In summer, conical panicles of small white flowers can be followed by red berries.	2L 10L 20L	20/30 40/60 80/100	8.73 42.85 57.13	6.55 32.14 42.85	5.50 27.00 36.00
OLEARIA					
 haastii. Evergreen shrub up to 1.5m tall. Small glossy green leaves are white felted below. Profuse white daisy-like flowers in summer. 	2L 10L	20/30 60/80	3.81 16.66	2.86 12.50	2.40 10.50
- macrodonta. Evergreen shrub up to 3m tall. Dull grey-green holly-like leaves, silvery-white below. Clusters of fragrant white flowers in June.	3L 10L	40/60 60/80	3.81 16.66	2.86 12.50	2.40 10.50
OSMANTHUS					
 burkwoodii. Slow growing evergreen shrub up to 3m tall. Oval dark green leaves are leathery and finely toothed. Very fragrant white flowers in April-May. Will tolerate light shade. 	2L 10L	20/30 60/80	4.44 20.00	3.33 15.00	2.80 12.60
- heterophyllus. Slow growing evergreen shrub up to 3m tall. Dark green holly-like leaves, which become entire with age. White flowers in autumn.	2L 10L 20L	20/30 40/60 80/100	5.55 22.22 27.77	4.17 16.66 20.83	3.50 14.00 17.50
- heterophyllus Goshiki. Slow growing evergreen shrub up to 1.5m tall. Holly-like green leaves are marbled with cream, tinged bronze when young.	2L 10L	20/30 40/60	7.22 27.77	5.42 20.83	4.55 17.50
PACHYSANDRA					
- terminalis. Ground cover evergreen up to 20cm tall. Rosettes of glossy dark green leaves. Spikes of small white flowers in March on previous years shoots.	2L 5L	15/20 20/30	3.00 10.32	2.25 7.74	1.89 6.50
- terminalis Variegata. Slower growing form with leaves margined cream-white.	2L	15/20	4.13	3.09	2.60

Species	Form/ Pot Size	Height/ Girth	1-24	25-99	100+
PEROVSKIA					
- atriplicifolia Blue Spire. Deciduous shrub up to	2L	20/30	4.44	3.33	2.80
1.2m tall. Grey-green aromatic leaves on white	5L	40/60	10.32	7.74	6.50
stems. Light blue flowers in late summer.					
PHILADELPHUS					
- Belle Etoile. Arching deciduous shrub up to 1.2m	2L	20/30	3.33	2.50	2.10
tall. Ovate deep green leaves. Fragrant single white, maroon-centred flowers in summer.	10L	60/80	16.66	12.50	10.50
- coronarius Aureus. Deciduous shrub up to 2.5m	2L	20/30	4.44	3.33	2.80
tall. Bright yellow ovate leaves, greening with age. Fragrant white flowers in early summer.	5L	40/60	10.00	7.50	6.30
- Manteau d'Hermine. Compact shrub up to 1m	2L	20/30	3.33	2.50	2.10
tall. Small ovate green leaves. Fragrant double creamy-white flowers in early summer.	10L	60/80	16.66	12.50	10.50
- Virginal. Vigorous deciduous shrub up to 3m tall.	3L	40/60	3.33	2.50	2.10
Small ovate dark green leaves. Fragrant double white flowers in June and July.	10L	60/80	16.66	12.50	10.50
PHLOMIS					
- fruticosa. Jerusalem sage. Compact evergreen	2L	20/30	4.44	3.33	2.80
shrub up to 1m tall. Sage-green leaves. Whorls	5L	30/40	10.71	8.03	6.75
of hooded rich yellow flowers are held in tiers above the foliage in summer.	10L	40/60	15.08	11.31	9.50
PHORMIUM					
- Amazing Red. Dark red leaves up to 1m tall.	3L	30/40	9.92	7.44	6.25
	7.5L	40/60	20.55	15.41	12.95
	15L	100/125	28.57	21.42	18.00
- Bronze Baby. Evergreen dwarf form up to 1m	3L	30/40	9.92	7.44	6.25
tall. Upright bronze leaves arch over at the tip.	7.5L	40/60	20.55	15.41	12.95
	15L	80/100	28.57	21.42	18.00

Species	Form/ Pot Size	Height/ Girth	1-24	25-99	100+
PHORMIUM cont'd	1 ot Size	Girtii	1-27	23-77	100
- cookianum Tricolor. Evergreen up to 1m tall,	3L	30/40	9.92	7.44	6.25
with arching green leaves, edged with creamy-	7.5L	40/60	20.55	15.41	12.95
yellow stripes and red edges.	15L	80/100	28.57	21.42	18.00
yene an qua en enges.					
- cookianum Yellow Wave. Evergreen up to 1m	3L	30/40	9.92	7.44	6.25
tall with arching yellow and green leaves.	7.5L	40/60	20.55	15.41	12.95
ο, σ	15L	80/100	28.57	21.42	18.00
- Jester. Evergreen up to 1m tall. Arching bright	3L	30/40	9.92	7.44	6.25
pink foliage with broad green stripes at edges.	7.5L	40/60	20.55	15.41	12.95
- Rainbow Maiden. Syn. Maori Maiden.	3L	30/40	9.92	7.44	6.25
Evergreen up to 1m tall. Drooping pink leaves,	7.5L	40/60	20.55	15.41	12.95
striped with bronze at the edges.	15L	80/100	28.57	21.42	18.00
- Rainbow Queen. Syn. Maori Queen. Upright	3L	30/40	9.92	7.44	6.25
evergreen up to 1.2m tall, with bronze leaves	7.5L	40/60	20.55	15.41	12.95
and pinky-red margins.	15L	80/100	28.57	21.42	18.00
- Sundowner. Evergreen up to 2m tall. Wide	3L	30/40	9.92	7.44	6.25
upright bronze leaves with pink margins.	7.5L	40/60	20.55	15.41	12.95
	15L	100/125	28.57	21.42	18.00
- tenax. Evergreen upright green leaves reaching	3L	30/40	5.71	4.28	3.60
up to 2m tall. Tall panicles of red-bronze flower	7.5L	60/80	16.66	12.50	10.50
spikes up to 4m tall followed by large brown	15L	100/125	28.57	21.42	18.00
seed pods. Very hardy.					
, n	21	20/40		5 00	4.20
- tenax Purpureum. Evergreen up to 2m tall, with	3L 7.5L	30/40	6.67	5.00	4.20
bronze-purple upright leaves.		60/80	18.25	13.69	11.50
	15L	80/100	28.57	21.42	18.00
	25L	100/125	50.78	38.09	32.00
- tenax Variegatum. Evergreen upright green	3L	30/40	9.92	7.44	6.25
leaves with creamy-white margin up to 2m tall.	7.5L	60/80	20.55	15.41	12.95
Tall panicles of red-bronze flower spikes	15L	80/100	28.57	21.42	18.00
followed by large brown seed pods.	25L	100/125	50.78	38.09	32.00
jonowed by large brown seed pous.	2JL	100/123	30.70	30.03	34.00

Species	Form/ Pot Size	Height/ Girth	1-24	25-99	100+
	r ot Size	Girtii	1-24	23-99	100+
	45L		230.12	172.59	145.00
PHOTINIA					
- x fraseri Red Robin. Vigorous evergreen shrub	3L	30/40	4.44	3.33	2.80
with rich red young leaves which age to glossy	5L	40/60	11.03	8.27	6.95
green. White flowers in May-June. Withstands	10L	60/80	19.44	14.58	12.25
heavy pruning making it ideal for hedging.	18L	120/150	57.13	42.85	36.00
	25L	150/180	101.57	76.18	64.00
			Larger	sizes and	topiary
			pric	es on req	uest
PHYSOCARPUS					
- opulifolius Diabolo. Deciduous shrub up to	2L	30/40	4.44	3.33	2.80
2.5m tall. Deep purple tri-lobed leaves. White	5L	60/80	10.32	7.74	6.50
flowers in early summer on previous years wood.	10L	80/100	19.84	14.88	12.50
- opulifolius Darts Gold. Deciduous shrub up to	2L	30/40	4.44	3.33	2.80
2m tall. Bright yellow leaves. Creamy-white	5L	60/80	10.32	7.74	6.50
flowers in early summer.	10L	80/100	19.84	14.88	12.50



Photinia x fraseri Red Robin

Species	Form/ Pot Size	Height/ Girth	1-24	25-99	100+
PIERIS					
- Flaming Silver. Evergreen shrub up to 1.5m tall.	2L	20/30	7.14	5.36	4.50
New leaves are red, changing through pink to	5L	30/40	13.49	10.12	8.50
green edged with white. Clusters of white flowers	10L	40/60	26.19	19.64	16.50
in spring. More vigorous than 'Variegata'.					
- Forest Flame. Evergreen shrub up to 3m tall.	2L	20/30	6.03	4.52	3.80
Bright red young leaves age to glossy green.	5L	30/40	13.49	10.12	8.50
Clusters of white flowers in spring.	10L	40/60	26.19	19.64	16.50
- japonica Mountain Fire. Evergreen shrub up to	2L	20/30	6.27	4.70	3.95
2m tall. New leaves open red, then age to glossy	5L	30/40	13.49	10.12	8.50
green. Clusters of white flowers in spring.	10L	40/60	26.19	19.64	16.50
green. chasers of mine from ers in spring.	102	.0.00	2012	1,,,,	10.00
PITTOSPORUM					
- garnettii. Evergreen shrub up to 3m tall. Grey- green leaves are edged with cream, and marked	2L	30/40	5.71	4.28	3.60
with pink spots in winter. Small fragrant purple flowers in summer. Purple-black stems.					
flowers in summer. Furple-vlack stems.					
- tenuifolium. Vigorous evergreen shrub up to 6m	3L	30/40	5.71	4.28	3.60
tall. Wavy edged green leaves. Small fragrant	10L	60/80	17.85	13.39	11.25
flowers in summer. Purple-black stems.					
- tenuifolium Variegatum. Evergreen shrub	3L	30/40	6.03	4.52	3.80
forming an oval shape up to 4m tall. Wavy grey-	5L	40/60	12.30	9.22	7.75
green leaves are edged with cream. Scented	10L	60/80	19.84	14.88	12.50
white flowers in summer. Purple-black stems.					
- tenuifolium Tom Thumb. Low growing dense	3L	20/30	7.86	5.89	4.95
evergreen shrub up to 1m tall. Purple leaves are	5L	30/40	14.28	10.71	9.00
wavy edged, with new growth being light green	10L	30/40	21.42	16.07	13.50
fading to purple. Not a reliable flowerer.					
DI ATLANIA					
PLATANUS - acerifolia. Syn. hispanica or hybrida. London	В	8-10	44.44	33.33	28.00
Plane. A vigorous deciduous tree with a broad,	В	10-12	50.78	38.09	32.00
irregular crown up to 20m tall. Large palmate	В	12-14	73.00	54.75	46.00
aregular crown up to zom tall. Large palmale	D	12-17	73.00	37.13	40.00

Species	Form/ Pot Size	Height/ Girth	1-24	25-99	100+
green leaves. The bark is a patchwork of various	В	14-16	92.05	69.03	58.00
shades of green, fawn and grey. Needs well-	В	16-18	123.79	92.84	78.00
drained soil. Can withstand heavy pruning and	RB	18-20	174.57	130.93	110.00
atmospheric pollution, being widely used in town	RB	20-25	203.14	152.35	128.00
planting. Recommended for cold exposed sites.	RB	25+	pric	es on req	uest
OPULUS					
alba. White Poplar. Fast growing deciduous tree	В	6-8	17.85	13.39	11.25
up to 20m tall. Variably lobed grey-green leaves	В	8-10	28.57	21.42	18.00
are white beneath. Excellant on poor soils, and	В	10-12	38.09	28.57	24.00
tolerant of industrial and salt pollution.	В	12-14	57.13	42.85	36.00
	В	14-16	76.18	57.13	48.00
	В	16-18	107.92	80.94	68.00
	RB	18-20	166.64	124.98	105.00
	RB	20-25	222.18	166.64	140.00
	D		15.05	12.20	11.05
nigra Italica. Lombardy poplar. Deciduous tree	В	6-8	17.85	13.39	11.25
with an unmistakable columnar outline up to 30m		8-10	28.57	21.42	18.00
tall. Glossy bronze leaves turn green in summer	В	10-12	38.09	28.57	24.00
before turning yellow in winter. Red male	В	12-14	57.13	42.85	36.00
catkins hang down in mid-spring. The bark turns	В	14-16	76.18	57.13	48.00
black with a diamond pattern. Has an invasive	В	16-18	107.92	80.94	68.00
root system so do not plant near buildings.	RB	18-20	166.64	124.98	105.00
	RB	20-25	222.18	166.64	140.00
tremula. Aspen. Deciduous tree up to 15m	В	40/60	0.73	0.55	0.46
tall. Rounded toothed leaves emerge bronze,	В	60/90	0.92	0.69	0.58
mature to green before turning clear yellow in	В	90/120	1.14	0.86	0.72
autumn. Leaves tremble in any breeze. Has an	В	120/150	2.30	1.73	1.45
invasive root system, so do not plant near	В	6-8	17.85	13.39	11.25
buildings, walls, drains or other services.	В	8-10	28.57	21.42	18.00
	В	10-12	38.09	28.57	24.00
	В	12-14	57.13	42.85	36.00
	В	14-16	76.18	57.13	48.00
	В	16-18	107.92	80.94	68.00
	RB	18-20	166.64	124.98	105.00

Species	Form/	Height/			
	Pot Size	Girth	1-24	25-99	100+
POTENTILLA					
- Abbotswood. Deciduous shrub up to 1m tall.	2L	15/20	2.35	1.76	1.48
Dwarf spreading habit. White flowers profusely	5L	30/40	10.32	7.74	6.50
bourne from May until autumn.	10L	40/60	15.08	11.31	9.50
- Elizabeth. Deciduous shrub forming a 1m dome.	2L	15/20	2.35	1.76	1.48
Large yellow flowers from May until autumn.	5L	30/40	10.32	7.74	6.50
	10L	40/60	15.08	11.31	9.50
- Goldfinger. Deciduous shrub up to 1.2m . Bluey-	2L	15/20	2.35	1.76	1.48
green leaves with pinkish shoots. Bright golden-	5L	30/40	10.32	7.74	6.50
yellow flowers profusely bourne.	3L 10L	40/60	15.08	11.31	9.50
yellow flowers projusely bourne.	10L	40/00	13.00	11.31	9.30
- Katherine Dykes. Deciduous shrub up to 2m tall.	2L	15/20	2.35	1.76	1.48
Masses of primrose yellow flowers in summer.	10L	40/60	15.08	11.31	9.50
- Primrose Beauty. Deciduous shrub up to 80cm	2L	15/20	2.35	1.76	1.48
tall forming a low mound. Grey-green leaves.					
Primrose yellow flowers from late spring.					
- Red Ace. Deciduous shrub up to 60cm tall.	2L	15/20	2.35	1.76	1.48
Vermilion-red flowers with yellow reverses.	5L	30/40	10.32	7.74	6.50
Colour fades to orange-yellow in sun.		30/10	10.52	7.73	0.50
- Tangerine. Deciduous shrub up to 50cm tall.	2L	15/20	2.35	1.76	1.48
Yellow flowers flushed copper, yellow in full sun.	10L	40/60	15.08	11.31	9.50
Teller from et a fruisileur copper, feller in fille auth		10,00	10.00	11.01	7.00
- Tilford Cream. Deciduous shrub up to 50cm tall.	2L	15/20	2.35	1.76	1.48
Creamy white flowers from late spring.	10L	40/60	15.08	11.31	9.50
, , , , , , , , , , , , , , , , , , , ,					
PRUNUS. Shrub varieties.					
- cistena. Small growing, deciduous shrub up to	3L	40/60	5.08	3.81	3.20
2m tall. White flowers in April followed by	10L	60/80	19.84	14.88	12.50
crimson-red leaves. Makes a striking hedge.					
- laurocerasus Otto Luyken. Evergreen shrub up	3L	30/40	3.57	2.68	2.25
to 1m tall and 1.5m wide. Narrow glossy green	5L	40/60	9.44	7.08	5.95
leaves. Spikes of white flowers in April.	10L	60/80	16.66	12.50	10.50
ieuves. Spikes of white flowers in April.	IUL	00/80	10.00	12.50	10.50

Species	Form/	Height/			
	Pot Size	Girth	1-24	25-99	100+
- laurocerasus Rotundifolia. Cherry Laurel.	2L	30/40	2.54	1.90	1.60
Evergreen shrub up to 5m tall. Large glossy dark	3L	40/60	3.00	2.25	1.89
green leaves. Spikes of white flowers in spring.	5L	60/80	8.73	6.55	5.50
Excellent hedging plant.	10L	80/100	15.24	11.43	9.60
	15L	125/150	38.09	28.57	24.00
			Large	r sizes av	ailable
			prio	es on req	uest
- laurocerasus Zabeliana. Evergreen shrub up to	3L	30/40	3.57	2.68	2.25
1m tall and 2.5m wide. Narrow glossy dark green	5L	40/60	10.32	7.74	6.50
leaves. Spikes of white flowers in spring.	10L	60/80	16.66	12.50	10.50
- lusitanica. Portugese Laurel. Evergreen shrub	2L	30/40	3.49	2.62	2.20
up to 4m tall. Ovate dark green leaves with red	3L	40/60	4.13	3.09	2.60
stems. Spikes of white flowers in June.	5L	60/80	10.71	8.03	6.75
Tolerates any soil and sun or shade.	10L	80/100	16.66	12.50	10.50
	35L	125/150	60.31	45.23	38.00
			Larger	sizes and	topiary
			prio	es on req	luest





Potentilla Abbotswood

Prunus avium Plena

Species	Form/	Height/				Species	Form/	Height/			
	Pot Size	e Girth	1-24	25-99	100+		Pot Size	Girth	1-24	25-99	100
PRUNUS. Shrub varieties cont'd											
- spinosa. Blackthorn, Sloe. Native deciduous	2L	60/80	2.98	2.24	1.88		В	14-16	60.31	45.23	38.
suckering shrub up to 4m tall. Creamy white	B 1+0	40/60	0.35	0.26	0.22		В	16-18	76.18	57.13	48.
flowers in March before leaves are followed by	B 1+1	40/60	0.44	0.33	0.28		RB	18-20	166.64	124.98	105
purply-black drupes (sloes). Narrow oval green	B 1+1	60/90	0.54	0.40	0.34		RB	20-25	190.44	142.83	120
leaves. Smooth black bark, with striaght side	B 1+1	90/120	0.89	0.67	0.56						
shoots which develop into thorns.	B 1+1	120/150	1.24	0.93	0.78	- avium Plena. Deciduous tree up to 15m tall,	В	6-8	31.74	23.81	20.
						forming a broadly pyramidal even crown. In	В	8-10	37.85	28.39	23
PRUNUS. Tree varieties.						April-May, it is covered with an abundance of	В	10-12	45.23	33.92	28
- Accolade. Deciduous tree up to 8m tall. Slender	В	6-8	31.74	23.81	20.00	double white sterile flowers so no fruits are	В	12-14	55.55	41.66	35
branches form a broad open crown. Large	В	8-10	46.02	34.52	29.00	produced. Ovate green leaves turn orange-yellow	В	14-16	69.83	52.37	44
clusters of semi-double light pink flowers in	В	10-12	53.96	40.47	34.00	shades in autumn. It is these features which make	В	16-18	92.05	69.03	58
mid-spring. Ovate green leaves turn good	В	12-14	61.89	46.42	39.00	it ideal for avenues, parks and large gardens.	RB	18-20	141.24	105.93	89
orange shades in autumn.	В	14-16	73.00	54.75	46.00	, , ,	RB	20-25	155.53	116.64	98
	В	16-18	107.92	80.94	68.00						
	RB	18-20	142.83	107.12	90.00	- Beni-yutaka. Deciduous tree up to 7m tall. The	В	6-8	31.74	23.81	20
	RB	20-25	190.44	142.83	120.00	ascending branches form a upright head which	В	8-10	46.02	34.52	29
						spreads with age. Green leaves turn red-orange	В	10-12	53.96	40.47	34
- Amanogawa. A narrow, upright-growing	В	175/200	30.15	22.61	19.00	shades in autumn. Large semi-double pink	В	12-14	61.89	46.42	39
deciduous tree up to 6m tall. Masses of semi-	В	200/250	33.33	25.00	21.00	flowers have a distinctive centre eye which	В	14-16	76.18	57.13	48
double pale pink flowers clothe the tree in late	В	250/300	41.26	30.95	26.00	darkens with age.					
April-May. Green leaves turn orange shades in	В	6-8	46.82	35.11	29.50	ü					
autumn. Usually supplied feathered. Ideal for	В	8-10	53.96	40.47	34.00	- cerasifera Nigra. Syn. Atropurpurea. Purple-	В	6-8	31.74	23.81	20
planting in a restricted space.	В	10-12	76.18	57.13	48.00	leaved Plum. Deciduous tree up to 10m tall,	В	8-10	42.85	32.14	27
<i>T Q</i>	В	12-14	98.39	73.80	62.00	forming a round densely twigged head. Young	В	10-12	50.78	38.09	32
						red-purple leaves darken to black-purple.	В	12-14	66.65	49.99	42
avium. The Wild Cherry, Gean. Native deciduous	B 1+0	40-60	0.44	0.33	0.28	Numerous single pink flowers open in April	В	14-16	101.57	76.18	64
tree up to 15m tall. Develops a broad crown.	B 1+1	40-60	0.51	0.38	0.32	before or during leaf emergence. Pissardii and	В	16-18	190.44	142.83	12
Smooth grey bark turns dark red-brown with	B 1+1	60-90	0.60	0.45	0.38	Trailblazer are similar, but with white flowers.	RB	18-20	222.18	166.64	14
age. Single white flowers appear in clusters in	B 1+1	90-120	0.89	0.67	0.56	<i>J</i>	RB	20-25	293.60	220.20	
mid-spring, followed by small shiny red fruit.		120-150	1.19	0.89	0.75						
Ovate green leaves turn orange-red shades in	В	150/175	2.86	2.14	1.80	- Hillieri Spire. Deciduous tree up to 6m tall. The	В	8-10	46.02	34.52	29
autumn.	В	175/200		4.52	3.80	ascending branches form an upright head. Dark	В	10-12	53.96	40.47	34
· · · · · · · ·	В	200/250	7.14	5.36	4.50	green leaves emerge bronze, turning to green,	В	12-14	61.89	46.42	39
	В	6-8	25.39	19.04	16.00	and then red-purple shades in autumn. Early	В	14-16	76.18	57.13	48
	В	8-10	31.50	23.63	19.85	single pink flowers.	В	16-18	107.92	80.94	68
	В	10-12	35.71	26.78	22.50	single puntyto nots.	RB	18-20	177.74	133.31	
		10-12	JJ. / I	= 0. / 0			ILD.	10-20	1 / / • / •	100.01	114

Prediction Pre
- Ichiyo. Deciduous tree up to 7m tall. The ascending branches form a vase shaped head which broadens with age. Dark green leaves. B 8-10 46.02 34.52 29.00 which broadens with age. Dark green leaves. B 10-12 50.78 38.09 32.00 which broadens with age. Dark green leaves. B 12-14 66.65 49.99 42.00 Long lasting shell-pink flowers in April. B 14-16 85.70 64.27 54.00 - Kanzan. Syn. Sekiyama. The most popular Japanese Flowering Cherry. Deciduous tree up to 10m tall, forming a vase shaped crown with B B 6-8 34.52 25.89 21.75 Japanese Flowering Cherry. Deciduous tree up to 10m tall, forming a vase shaped crown with B B 10-12 53.56 40.17 33.75 branches typically ascending at about 45 degrees. Large green leaves are bronze when young, turning orange-yellow in autumn. Double mauve-pink flowers in April at the same time as the B B 14-16 76.97 57.73 48.50 turning orange-yellow in autumn. Double mauve-pink flowers in April at the same time as the leaves emerge. B 16-18 85.70 64.27 54.00 - Kiku shidare Sakura Cheals Weeping Cherry. A deciduous tree up to
ascending branches form a vase shaped head which broadens with age. Dark green leaves. B 10-12 50.78 38.09 32.00 which broadens with age. Dark green leaves. B 12-14 66.65 49.99 42.00 Long lasting shell-pink flowers in April. B 12-14 66.65 49.99 42.00 - Kanzan. Syn. Sekiyama. The most popular B 6-8 34.52 25.89 21.75 Japanese Flowering Cherry. Deciduous tree up to 10m tall, forming a vase shaped crown with branches typically ascending at about 45 degrees. B 10-12 53.56 40.17 33.75 branches typically ascending at about 45 degrees. B 12-14 61.10 45.82 38.50 Large green leaves are bronze when young, turning orange-yellow in autumn. Double mauve-pink flowers in April at the same time as the leaves emerge. B 16-18 85.70 64.27 54.00 Pink flowers in April at the same time as the leaves emerge. RB 18-20 177.74 133.31 112.00 - Kiku shidare Sakura Cheals Weeping Cherry. A deciduous tree up to 3m tall. The weeping B 250/300 38.09 28.57 24.00 branches are covered in pink buds, opening to double pink flowers in mid-spring. The green B <t< td=""></t<>
which broadens with age. Dark green leaves. B 12-14 66.65 49.99 42.00 Long lasting shell-pink flowers in April. B 14-16 85.70 64.27 54.00 - Kanzan. Syn. Sekiyama. The most popular B 6-8 34.52 25.89 21.75 Japanese Flowering Cherry. Deciduous tree up to 10m tall, forming a vase shaped crown with branches typically ascending at about 45 degrees. B 10-12 53.56 40.17 33.75 branches typically ascending at about 45 degrees. B 12-14 61.10 45.82 38.50 Large green leaves are bronze when young, turning orange-yellow in autumn. Double mauvepink flowers in April at the same time as the leaves emerge. B 16-18 85.70 64.27 54.00 - Kiku shidare Sakura Cheals Weeping Cherry. B 200-250 32.53 24.40 20.50 - Kiku shidare Sakura Cheals Weeping Cherry. B 250/300 38.09 28.57 24.00 branches are covered in pink buds, opening to double pink flowers in mid-spring. The green B 8-10 50.78 38.09 32.00 leaves open bronze, before turning green in summer
Long lasting shell-pink flowers in April. B 14-16 85.70 64.27 54.00 - Kanzan. Syn. Sekiyama. The most popular Japanese Flowering Cherry. Deciduous tree up to 10m tall, forming a vase shaped crown with B B 6-8 34.52 25.89 21.75 Japanese Flowering Cherry. Deciduous tree up to 10m tall, forming a vase shaped crown with B B 10-12 53.56 40.17 33.75 branches typically ascending at about 45 degrees. B B 12-14 61.10 45.82 38.50 Large green leaves are bronze when young, turning orange-yellow in autumn. Double mauve-pink flowers in April at the same time as the leaves emerge. B 16-18 85.70 64.27 54.00 Pink flowers in April at the same time as the leaves emerge. RB 18-20 177.74 133.31 112.00 - Kiku shidare Sakura Cheals Weeping Cherry. A deciduous tree up to 3m tall. The weeping B 250/300 38.09 28.57 24.00 branches are covered in pink buds, opening to double pink flowers in mid-spring. The green B 8-10 50.78 38.09 32.00 leaves open bronze, before turning green in B 10-12 60.31 45.23 38.00
- Kanzan. Syn. Sekiyama. The most popular Japanese Flowering Cherry. Deciduous tree up to 10m tall, forming a vase shaped crown with B 10-12 53.56 40.17 33.75 branches typically ascending at about 45 degrees. Large green leaves are bronze when young, turning orange-yellow in autumn. Double mauve- pink flowers in April at the same time as the leaves emerge. B 20-25 206.31 154.73 130.00 - Kiku shidare Sakura Cheals Weeping Cherry. A deciduous tree up to 3m tall. The weeping branches are covered in pink buds, opening to double pink flowers in mid-spring. The green B 10-12 60.31 45.23 38.00 summer and orange shades in autumn. B 12-14 92.05 69.03 58.00
Japanese Flowering Cherry. Deciduous tree up B 8-10 46.02 34.52 29.00 to 10m tall, forming a vase shaped crown with B 10-12 53.56 40.17 33.75 branches typically ascending at about 45 degrees. B 12-14 61.10 45.82 38.50 Large green leaves are bronze when young, B 14-16 76.97 57.73 48.50 turning orange-yellow in autumn. Double mauve-pink flowers in April at the same time as the leaves emerge. B 16-18 85.70 64.27 54.00 RB 20-25 206.31 154.73 130.00 - Kiku shidare Sakura Cheals Weeping Cherry. B 200-250 32.53 24.40 20.50 A deciduous tree up to 3m tall. The weeping branches are covered in pink buds, opening to double pink flowers in mid-spring. The green B 6-8 45.23 33.92 28.50 double pink flowers in mid-spring. The green B 8-10 50.78 38.09 32.00 leaves open bronze, before turning green in summer and orange shades in autumn. B 12-14 92.05 69.03 58.00
Japanese Flowering Cherry. Deciduous tree up B 8-10 46.02 34.52 29.00 to 10m tall, forming a vase shaped crown with B 10-12 53.56 40.17 33.75 branches typically ascending at about 45 degrees. B 12-14 61.10 45.82 38.50 Large green leaves are bronze when young, B 14-16 76.97 57.73 48.50 turning orange-yellow in autumn. Double mauve-pink flowers in April at the same time as the leaves emerge. B 16-18 85.70 64.27 54.00 RB 20-25 206.31 154.73 130.00 - Kiku shidare Sakura Cheals Weeping Cherry. B 200-250 32.53 24.40 20.50 A deciduous tree up to 3m tall. The weeping branches are covered in pink buds, opening to double pink flowers in mid-spring. The green B 6-8 45.23 33.92 28.50 double pink flowers in mid-spring. The green B 8-10 50.78 38.09 32.00 leaves open bronze, before turning green in summer and orange shades in autumn. B 12-14 92.05 69.03 58.00
to 10m tall, forming a vase shaped crown with B 10-12 53.56 40.17 33.75 branches typically ascending at about 45 degrees. B 12-14 61.10 45.82 38.50 Large green leaves are bronze when young, B 14-16 76.97 57.73 48.50 turning orange-yellow in autumn. Double mauve-pink flowers in April at the same time as the leaves emerge. B 16-18 85.70 64.27 54.00 RB 20-25 206.31 154.73 130.00 - Kiku shidare Sakura Cheals Weeping Cherry. B 200-250 32.53 24.40 20.50 A deciduous tree up to 3m tall. The weeping B 250/300 38.09 28.57 24.00 branches are covered in pink buds, opening to double pink flowers in mid-spring. The green B 8-10 50.78 38.09 32.00 leaves open bronze, before turning green in B 10-12 60.31 45.23 38.00 summer and orange shades in autumn. B 12-14 92.05 69.03 58.00
branches typically ascending at about 45 degrees. B 12-14 61.10 45.82 38.50 Large green leaves are bronze when young, turning orange-yellow in autumn. Double mauve-pink flowers in April at the same time as the leaves emerge. B 14-16 76.97 57.73 48.50 RB 16-18 85.70 64.27 54.00 Pink flowers in April at the same time as the leaves emerge. RB 18-20 177.74 133.31 112.00 - Kiku shidare Sakura Cheals Weeping Cherry. A deciduous tree up to 3m tall. The weeping branches are covered in pink buds, opening to double pink flowers in mid-spring. The green B B 250/300 38.09 28.57 24.00 beaves open bronze, before turning green in summer and orange shades in autumn. B 10-12 60.31 45.23 38.00 summer and orange shades in autumn. B 12-14 92.05 69.03 58.00
Large green leaves are bronze when young, turning orange-yellow in autumn. Double mauve-pink flowers in April at the same time as the leaves emerge. B 14-16 76.97 57.73 48.50 - Kiku shidare Sakura Cheals Weeping Cherry. A deciduous tree up to 3m tall. The weeping branches are covered in pink buds, opening to double pink flowers in mid-spring. The green leaves open bronze, before turning green in summer and orange shades in autumn. B 14-16 76.97 57.73 48.50 B 16-18 85.70 64.27 54.00 B 18-20 177.74 133.31 112.00 B 20-25 206.31 154.73 130.00
turning orange-yellow in autumn. Double mauve-pink flowers in April at the same time as the leaves emerge. RB 18-20 177.74 133.31 112.00 RB 20-25 206.31 154.73 130.00 - Kiku shidare Sakura Cheals Weeping Cherry. A deciduous tree up to 3m tall. The weeping B 250/300 38.09 28.57 24.00 branches are covered in pink buds, opening to double pink flowers in mid-spring. The green B 8-10 50.78 38.09 32.00 leaves open bronze, before turning green in B 10-12 60.31 45.23 38.00 summer and orange shades in autumn. B 12-14 92.05 69.03 58.00
pink flowers in April at the same time as the leaves emerge. RB 18-20 177.74 133.31 112.00 - Kiku shidare Sakura Cheals Weeping Cherry. B 20-25 206.31 154.73 130.00 - Kiku shidare Sakura Cheals Weeping Cherry. B 200-250 32.53 24.40 20.50 A deciduous tree up to 3m tall. The weeping branches are covered in pink buds, opening to double pink flowers in mid-spring. The green B 6-8 45.23 33.92 28.50 double pink flowers in mid-spring. The green B 8-10 50.78 38.09 32.00 leaves open bronze, before turning green in summer and orange shades in autumn. B 10-12 60.31 45.23 38.00
leaves emerge. RB 20-25 206.31 154.73 130.00 - Kiku shidare Sakura Cheals Weeping Cherry. B 200-250 32.53 24.40 20.50 A deciduous tree up to 3m tall. The weeping branches are covered in pink buds, opening to double pink flowers in mid-spring. The green B 6-8 45.23 33.92 28.50 double pink flowers in mid-spring. The green B 8-10 50.78 38.09 32.00 leaves open bronze, before turning green in summer and orange shades in autumn. B 10-12 60.31 45.23 38.00
- Kiku shidare Sakura Cheals Weeping Cherry. A deciduous tree up to 3m tall. The weeping B 250/300 38.09 28.57 24.00 branches are covered in pink buds, opening to double pink flowers in mid-spring. The green leaves open bronze, before turning green in summer and orange shades in autumn. B 200-250 32.53 24.40 20.50 B 250/300 38.09 28.57 24.00 B 6-8 45.23 33.92 28.50 32.00 38.09 32.00 B 8-10 50.78 38.09 32.00 B 10-12 60.31 45.23 38.00 58.00
A deciduous tree up to 3m tall. The weeping B 250/300 38.09 28.57 24.00 branches are covered in pink buds, opening to double pink flowers in mid-spring. The green B 8-10 50.78 38.09 32.00 leaves open bronze, before turning green in summer and orange shades in autumn. B 12-14 92.05 69.03 58.00
A deciduous tree up to 3m tall. The weeping B 250/300 38.09 28.57 24.00 branches are covered in pink buds, opening to double pink flowers in mid-spring. The green B 8-10 50.78 38.09 32.00 leaves open bronze, before turning green in summer and orange shades in autumn. B 12-14 92.05 69.03 58.00
branches are covered in pink buds, opening to double pink flowers in mid-spring. The green Beaves open bronze, before turning green in summer and orange shades in autumn. Beautiful Beaut
double pink flowers in mid-spring. The green leaves open bronze, before turning green in summer and orange shades in autumn. B 8-10 50.78 38.09 32.00 B 10-12 60.31 45.23 38.00 Summer and orange shades in autumn. B 12-14 92.05 69.03 58.00
leaves open bronze, before turning green in B 10-12 60.31 45.23 38.00 summer and orange shades in autumn. B 12-14 92.05 69.03 58.00
summer and orange shades in autumn. B 12-14 92.05 69.03 58.00
2_100
B 14-16 134.90 101.17 85.00
B 16-18 155.53 116.64 98.00
RB 18-20 174.57 130.93 110.00
RB 20-25 230.12 172.59 145.00
- maackii Amber Beauty. Manchurian Cherry. B 8-10 42.45 31.84 26.75
Deciduous tree up to 10m tall, forming an oval B 10-12 60.31 45.23 38.00
crown when mature. Has a unique amber B 12-14 69.83 52.37 44.00
coloured bark on the trunk and branches. Small B 14-16 85.70 64.27 54.00
sparse white flowers appear in April on previous B 16-18 123.79 92.84 78.00
years growth. RB 18-20 177.74 133.31 112.00
RB 20-25 206.31 154.73 130.00
- padus. Bird Cherry. Native deciduous tree up to B 1+0 40-60 0.44 0.33 0.28
8m tall, forming a rounded head. Large ovate B 1+1 40-60 0.51 0.38 0.32
green leaves are irregularly serrated. Almond B 1+1 60-90 0.70 0.52 0.44
B 1+1 90-120 0.92 0.69 0.58

Species	Form/	Height/			
	Pot Size	Girth	1-24	25-99	100+
scented flowers are produced in racemes in late	B 1+1	120-150	1.19	0.89	0.75
spring after the leaves, followed by black fruits	В	150/175	3.97	2.98	2.50
in autumn.	В	175/200	7.14	5.36	4.50
	В	6-8	17.77	13.33	11.20
	В	8-10	30.15	22.61	19.00
	В	10-12	38.09	28.57	24.00
	В	12-14	50.78	38.09	32.00
	В	14-16	65.07	48.80	41.00
	В	16-18	82.52	61.89	52.00
	RB	18-20	177.74	133.31	112.00
	RB	20-25	206.31	154.73	130.00
- padus Watereri. Syn. Grandiflora. Deciduous	В	8-10	30.15	22.61	19.00
tree up to 10m tall forming a broad low	В	10-12	41.26	30.95	26.00
spreading crown. Large green leaves are finely	В	12-14	53.96	40.47	34.00
serrated, and turn red-orange in autumn.	В	14-16	69.83	52.37	44.00
Racemes of white flowers, up to 20cm long, in	В	16-18	88.87	66.65	56.00
May. A fine tree for avenues with broad grass	RB	18-20	177.74	133.31	112.00
verges.	RB	20-25	206.31	154.73	130.00





Prunus Kanzan

Prunus padus

Species		Height/				Species		Height/			
PRUNUS. Tree varieties cont'd	Pot Size	Girth	1-24	25-99	100+		Pot Size	Girth	1-24	25-99	100
- Pandora. A small columnar tree with ascending	В	8-10	42.29	31.72	26.65		RB	18-20	166.64	124.98	105.
branches up to 6m tall. Leaves emerge bronze,	В	10-12	50.78	38.09	32.00		RB	20-25	222.18	166.64	
before turning green and then orange shades in	В	12-14	61.10	45.82	38.50			20-23	222,10	100.04	170.
autumn. In early spring, the branches are clothed	В	14-16	76.97	57.73	48.50	- serrula Tibetica. Tibetian Cherry. Deciduous	RB ms	200/250	134.90	101.17	85.0
with single, light pink flowers. Ideal for planting	В	16-18	107.92	80.94	68.00	tree up to 10m tall, forming a rather broad open		250/300		113.07	95.0
in a restricted space.	RB	18-20	193.61	145.21	122.00	crown. Dark green narrow leaves turn orange-		300/350		148.78	125.
in a restricted space.	KD	16-20	193.01	143.21	122.00	red shades in autumn. Small white flowers open	RB ms		261.86	196.39	165
- Pink Perfection. Very similar in appearance to	D	8-10	42.29	31.72	26.65	in April with leaves. This trees main attraction		8-10	34.91	26.19	22.
* **	В					•	В				
Kanzan, but the branch and twig pattern is less	В	10-12	50.78	38.09	32.00	is its smooth glistening red-brown peeling bark.	В	10-12	41.26	30.95	26.
rigid. The double flowers are lighter pink.	В	12-14	61.10	45.82	38.50		В	12-14	76.18	57.13	48.
	В	14-16	76.97	57.73	48.50		В	14-16	101.57	76.18	64.
	В	16-18	107.92	80.94	68.00		RB	16-18	238.05	178.54	150
	RB	18-20	166.64	124.98	105.00		RB	18-20	357.08	267.81	225
	RB	20-25	222.18	166.64	140.00		RB	20-25	515.78	386.83	325
Royal Burgundy. Deciduous tree up to 10m tall,	В	8-10	42.29	31.72	26.65	- Shirofugen. Deciduous strong growing tree up	В	8-10	49.20	36.90	31.
forming a vase shaped crown. A sport of Kanzan,	В	10-12	50.78	38.09	32.00	to 10m tall with a spreading crown. Young leaves		10-12	57.13	42.85	36.
it has purple-red leaves which turn orange-red	В	12-14	61.10	45.82	38.50	open bronze, before turning green and then	В	12-14	76.18	57.13	48.
in autumn. The flowers are a deeper shade of	В	14-16	76.97	57.73	48.50	orange shades in autumn. Late flowering in May,	В	14-16	95.22	71.42	60.
purple-pink as the leaves emerge.	В	16-18	107.92	80.94	68.00	the double white flowers hang in clusters,	В	16-18	139.66	104.74	88.
purpue prim us une teurres emerge.	RB	18-20	166.64	124.98	105.00	opening from pink buds, before fading to pink	RB	18-20	166.64	124.98	105
	RB	20-25	222.18	166.64	140.00	with age.	RB	20-25	222.18	166.64	
sargentii Rancho. Deciduous tree up to 8m tall,	В	6-8	33.33	25.00	21.00	- Shirotae. Syn. Mount Fuji. Deciduous tree up to	В	8-10	42.29	31.72	26.
the ascending branches ultimately forming a	В	8-10	42.29	31.72	26.65	5m tall, forming a broad spreading head, often	В	10-12	60.31	45.23	38.
vase shaped crown. Bark is rich dark red-brown	В	10-12	50.78	38.09	32.00	with horizontal or drooping branches. Deeply	В	12-14	69.83	52.37	44.
colour. Single pink flowers are produced in	В	12-14	61.10	45.82	38.50	serrated soft green leaves turn yellow shades in	В	14-16	85.70	64.27	54.
clusters in spring. Green leaves turn red-orange	В	14-16	76.97	57.73	48.50	autumn. Fragrant large single or semi-double	В	16-18	123.79	92.84	7 8.
shades in early autumn. An improved form of	В	16-18	107.92	80.94	48.50 68.00	white flowers hang in clusters in April.	RB	18-20	166.64	124.98	105
1 0	В RB	18-20	166.64	124.98	105.00	white flowers hang in clusters in April.	RB	20-25	222.18	166.64	140
sargentii.	RB	20-25	222.18	166.64	140.00		KD	20-23	222.18	100.04	140
	100	20 23	222,10	100101	110100	- Snow Showers. Weeping deciduous tree up to	В	210/250	31.74	23.81	20.
- schmittii. Deciduous tree up to 10m tall, forming	В	8-10	42.29	31.72	26.65	2.5m tall and wide. Green leaves turn yellow-	В	6-8	36.50	27.38	23.
a narrow conical head. Trunk is shiny brown	В	10-12	50.78	38.09	32.00	orange shades in autumn. Profuse white flowers	В	8-10	44.44	33.33	28.
with horizontal stripes. Pale pink single flowers	В	12-14	61.10	45.82	38.50	in March on current years growth.	В	10-12	60.31	45.23	38.
in spring. Green leaves turn orange-yellow	В	14-16	76.97	57.73	48.50		В	12-14	69.83	52.37	44.
shades in autumn.	В	16-18	107.92	80.94	68.00		_				

Species	Form/	Height/			
	Pot Size	Girth	1-24	25-99	100+
PRUNUS. Tree varieties cont'd					
- subhirtella Autumnalis. Deciduous tree up to	В	8-10	42.85	32.14	27.00
7m tall, forming a spreading vase shaped crown	В	10-12	50.78	38.09	32.00
with arching branches and twiggy growth. Green	В	12-14	61.89	46.42	39.00
leaves turn yellow in autumn. Small semi-double	В	14-16	76.18	57.13	48.00
white flowers appear from November to March.	В	16-18	107.92	80.94	68.00
	RB	18-20	166.64	124.98	105.00
	RB	20-25	222.18	166.64	140.00
- subhirtella Autumnalis Rosea. Form similar	В	8-10	42.85	32.14	27.00
to above, but with blush-pink flowers.	В	10-12	50.78	38.09	32.00
	В	12-14	61.89	46.42	39.00
	В	14-16	76.18	57.13	48.00
	В	16-18	107.92	80.94	68.00
	RB	18-20	166.64	124.98	105.00
	RB	20-25	222.18	166.64	140.00
- Sunset Boulevard. Deciduous tree with a	В	6-8	33.33	25.00	21.00
narrow growth habit with ascending branches	В	8-10	42.85	32.14	27.00
up to 8m tall. Single white, pink edged flowers	В	10-12	50.78	38.09	32.00
in April. Does not produce fruit.	В	12-14	61.89	46.42	39.00
	В	14-16	76.18	57.13	48.00
	В	16-18	107.92	80.94	68.00
	RB	18-20	166.64	124.98	105.00
	RB	20-25	222.18	166.64	140.00
- Tai-haku. Great White Japanese Cherry.	В	6-8	33.33	25.00	21.00
Vigorous deciduous broad headed tree reaching	В	8-10	42.85	32.14	27.00
up to 10m tall. Large copper-bronze young leaves	В	10-12	50.78	38.09	32.00
turn red-orange shades in autumn. Very large	В	12-14	61.89	46.42	39.00
single white flowers are bourne in hanging	В	14-16	76.18	57.13	48.00
clusters in April.	В	16-18	107.92	80.94	68.00
	RB	18-20	166.64	124.98	105.00
	RB	20-25	222.18	166.64	140.00
- Umineko / Snow Goose. Deciduous tree up to	В	6-8	33.33	25.00	21.00
8m tall with a narrow upright habit which	В	8-10	42.85	32.14	27.00
	В	0-10	12.03	32.17	27.00

Species	Form/	Height/			
	Pot Size	Girth	1-24	25-99	100+
	D	10 14	(1.00	46.42	20.00
in April before the leaves. Green leaves turn	В	12-14	61.89	46.42	39.00
good orange-red shades in autumn.	В	14-16	76.18	57.13	48.00
	В	16-18	107.92	80.94	68.00
	RB	18-20	166.64	124.98	105.00
	RB	20-25	222.18	166.64	140.00
vadaansis Vashina Charmy Dasiduaus tuga un	В	8-10	42.85	32.14	27.00
- yedoensis. Yoshino Cherry. Deciduous tree up	В	10-12	50.78	38.09	32.00
to 7m tall. Broad arching branches form a flat					
crown. Almond-scented white flowers are	В	12-14	61.89	46.42	39.00
blushed pink, emerging from pink buds in	В	14-16	76.18	57.13	48.00
March-April. Dark green leaves turn yellow	В	16-18	107.92	80.94	68.00
shades in autumn.	RB	18-20	166.64	124.98	105.00
	RB	20-25	222.18	166.64	140.00
PYRACANTHA					
- coccinea Red Column. Evergreen shrub with	3L	60/80	2.86	2.14	1.80
upright growth up to 3m tall. Dark green glossy	10L	80/100	15.08	11.31	9.50
leaves. White flowers are followed by bright					
crimson-red berries in autumn. Thorny branches.					
	27	20/46	• 0 <		1.06
- coccinea Red Cushion. Evergreen spreading	3L	30/40	2.86	2.14	1.80
shrub up to 1m tall and 2m wide. White flowers are followed by bright red berries in autumn.	7.5L	40/60	17.14	12.85	10.80





Prunus Shirofugen

Prunus yedoensis

Species	Form/ Pot Size	Height/	1-24	25-99	100+	Species	Form/ Pot Size	Height/	1-24	25-99	
YRACANTHA cont'd	r ot Size	Girtii	1-24	23-99	100+		r ot Size	Girtii	1-24	23-99	_
Golden Charmer. Evergreen shrub up to 3m tall.	3L	60/80	2.86	2.14	1.80	- salicifolia Pendula. Willow Leaved Pear.	В	6-8	41.26	30.95	
White flowers followed by orange-yellow fruit.	10L	80/100	15.08	11.31	9.50	A small deciduous weeping tree up to 4m tall and	В	8-10	53.96	40.47	
g. yy.			10,00	11101		wide. Narrow willow-like silvery-green leaves.	В	10-12	62.69	47.01	
Orange Charmer. Growth habit as above, except	3L	60/80	2.86	2.14	1.80	Clusters of white flowers in April followed by	В	12-14	76.18	57.13	
with orange-red fruit. Good scab resistance.	10L	80/100	15.08	11.31	9.50	occasional small brown fruits.	В	14-16	107.92	80.94	
min orange realfrain. Good seas resistance.	102	00/100	13.00	11.01	7.50	cecusional small orom fraits.	D	11.10	107.52	00.54	
Orange Glow. Growth habit as above, except	3L	60/80	2.86	2.14	1.80	QUERCUS					
with orange fruits.	10L	80/100	15.08	11.31	9.50	- cerris. Turkey Oak. Fast growing deciduous tree	В	8-10	46.02	34.52	
					<u></u>	up to 20m tall. Glossy green leaves are usually	В	10-12	57.13	42.85	
Soleil d'Or. Growth habit as above, with large	3L	40/60	2.86	2.14	1.80	larger, more coarsely lobed and toothed than	RB	12-14	92.05	69.03	
golden-yellow berries.	10L	80/100	15.08	11.31	9.50	robur, turning yellow-brown in autumn, often	RB	14-16	139.66	104.74	ļ
						remaining on the tree well into winter. Acorns	RB	16-18	228.53	171.40)
Sappho Orange. Evergreen shrub up to 3m tall.	3L	40/60	2.86	2.14	1.80	have a furry cap. Bark is roughly fissured at an	RB	18-20	285.66	214.25	,
White flowers followed by rich orange berries.	10L	80/100	15.08	11.31	9.50	early age. Good for dry soils, chalky soils and	RB	20-25	380.88	285.66	í
Claimed to be resistant to fire-blight and canker.						tolerant of maritime conditions.					
Sappho Red. Growth habit as above, except	3L	40/60	2.86	2.14	1.80	- ilex. Evergreen or Holm Oak. A slow growing	2L	40/60	12.62	9.46	
with clusters of carmine red berries.	10L	80/100	15.08	11.31	9.50	evergreen tree up to 20m tall, forming a large	10L	120/150		23.21	
						spreading, rounded head. Leathery dark	30L	210/250		28.57	
						green glossy leaves are grey beneath, and can	45L	8-10	190.44	142.83	
Sappho Yellow. Growth habit as above, except	3L	40/60	2.86	2.14	1.80	be variable in shape and size. Thrives in well	45L	10-12	222.18	166.64	
with yellow berries.	10L	80/100	15.08	11.31	9.50	drained soils, tolerates shade, clipping and	70L	12-14	285.66	214.25	
will yellow berries.	TOE	00/100	13.00	11.01	7.50	coastal conditions.	70L	14-16	412.62	309.47	
Teton . Vigorous evergreen shrub up to 3m tall.	3L	40/60	3.57	2.68	2.25	coustai conumons.	100L	16-18	626.87	470.15	
Dense small wavy-edged glossy green leaves.	10L	80/100	17.14	12.85	10.80		130L	18-20	825.24	618.93	
White flowers followed by yellow-orange berries.	IUL	30/100	17.14	12.63	10.00		160L	20-25	952.20	714.15	
while flowers followed by yellow-orange berries.							100L	20-23	932.20	714.13	_
YRUS						- palustris. Pin Oak or Swamp Oak. Deciduous	В	8-10	57.13	42.85	
calleryana Chanticleer. Deciduous tree up to	В	8-10	47.61	35.71	30.00	tree up to 20m tall forming a pyramidal head	В	10-12	66.65	49.99	
12m tall, forming a narrow conical crown.	В	10-12	60.31	45.23	38.00	with horizontal branches which droop at the	RB	12-14	82.52	61.89	
Glossy green leaves from early spring until late	RB	12-14	92.05	69.03	58.00	edge. Large glossy green, sharply lobed leaves	RB	14-16	107.92	80.94	
autumn, turning to red, orange-yellow shades.	RB	14-16	139.66	104.74	88.00	turn scarlet red in autumn. If a red oak is	RB	16-18	139.66	104.74	ļ
Clusters of white sterile flowers in March-April.	RB	16-18	198.38	148.78	125.00	required, specify this tree or rubra, rather	RB	18-20	333.27	249.95	į
No fruit are produced. Size and shape make this	RB	18-20	285.66	214.25	180.00	rather than the rare Quercus coccinea.	RB	20-25	412.62	309.47	,
an ideal street tree. Should be planted root-	RB	20-25	349.14		220.00	2					_
-	RB	25+		ces on req		- petraea. Sessile or Durmast Oak. A native	В	8-10	50.78	38.09	
balled in sizes 12-14cm girth & upwards.	1(1)	١ (ـ ک	171 11	LCS UII I CII	uesi	- Dell'aca, Dessile di Tsurmani Can. A native	,13	0-10	30.70	30.07	

Fax: 01704 225891 sales@jajones.co.uk Tel: 01704 228235 Fax: 01704 225891 sales@jajones.co.uk Tel: 01704 228235

Species		Height/	101	27.00	100.
OHEDOHC acredid	Pot Size	Girth	1-24	25-99	100+
QUERCUS cont'd	RB	12-14	122 21	00.00	94.00
- petraea cont'd			133.31	99.98	84.00
robur with which it has freely hybridized, making	RB	14-16	198.38	148.78	125.00
true petraea a rare tree in cultivation nowadays.					
- robur. Syn. pedunculata. English Oak.	B 1+0	40/60	0.48	0.36	0.30
Deciduous tree up to 20m plus, forming a	B 1+1	40/60	0.76	0.57	0.48
broad spreading, heavily branched crown.	B 1+1	60/90	0.92	0.69	0.58
Four-five smooth edged lobed green leaves turn	B 1+1	90/120	1.21	0.90	0.76
yellow-brown in autumn. Acorns are held on	B 1+1	120/150	2.22	1.67	1.40
long stalkes (penduncules) and ripen in the	B fthd	150/175	4.44	3.33	2.80
autumn. These provide food to a huge variety of	B fthd	175/200	8.73	6.55	5.50
wildlife. Can achieve huge proportions over time.	В	6-8	24.60	18.45	15.50
	В	8-10	38.88	29.16	24.50
	В	10-12	44.44	33.33	28.00
	RB	12-14	88.87	66.65	56.00
	RB	14-16	139.66	104.74	88.00
	RB	16-18	230.12	172.59	145.00
	RB	18-20	301.53	226.15	190.00
	RB	20-25	380.88	285.66	240.00
	RB	25+	pric	es on req	uest
- robur Fastigiata Koster. Slow growing	RB	8-10	69.83	52.37	44.00
deciduous tree forming a narrow column with	RB	10-12	92.05	69.03	58.00
strongly ascending branches up to 15m tall, and	RB	12-14	117.44	88.08	74.00
no more than 3m wide. Trees are grafted rather	RB	14-16	198.38	148.78	125.00
than grown from seed to maintian uniformity.	RB	16-18	285.66	214.25	180.00
Leaves and acorns similar to the species. Can be	RB	18-20	380.88	285.66	240.00
supplied clear stemmed or feathered. Ideal for	RB	20-25	444.36	333.27	280.00
street or avenue planting.					
		0.10	44.44	22.22	20.00
- rubra. Syn. borealis. Red Oak. Deciduous	В	8-10	44.44	33.33	28.00
fast growing tree up to 20m plus tall, forming	В	10-12	50.78	38.09	32.00
a broad crown with age. Large lobed, matt-green	RB	12-14	82.52	61.89	52.00
leaves turn red-brown shades in autumn. Faster	RB	14-16	198.38	148.78	125.00
growing in the UK than robur, this species	RB	16-18	253.92	190.44	160.00
requires a neutral to acid soil, and will tolerate	RB	18-20	333.27	249.95	210.00
air pollution.	RB	20-25	412.62	309.47	260.00

Species	Form/	Height/			
	Pot Size	Girth	1-24	25-99	100+
RHODODENDRON					
- Hardy Hybrids in variety. Evergreen range	3L	20/30	9.92	7.44	6.25
of hybrids varying in height from dwarf up to 3m	10L	40/60	19.84	14.88	12.50
tall. Require an acid to neutral soil, and will	15L	40/60	44.44	33.33	28.00
thrive in a sunny position.	25L	60/80	85.70	64.27	54.00
- yakushimanum. Dark green glossy leaves with	5L	20/30	13.49	10.12	8.50
recurved edges, dense brown tomentose beneath.	10L	30/40	20.55	15.41	12.95
Bred to be more resistant to neutral or alkaline					
soil conditions upto pH8.					
RHUS					
- typhina. Stag's Horn Sumach. Irregular multi-	3L	40/60	7.62	5.71	4.80
stemmed deciduous shrub. Large pinnate green	10L	80/100	22.61	16.96	14.25
leaves turn to yellow-red shades in autumn.					
Dense conical clusters of crimson hairy fruits					
in winter. Can be invasive by suckers.					
typhina Laciniata Sym Dissacta Less viceyous	3L	40/60	7.62	5.71	4.80
- typhina Laciniata. Syn. Dissecta. Less vigorous	_				
than type, this female form has deeply cut leaves.	10L	80/100	22.61	16.96	14.25





Quercus rubra

Fax: 01704 225891

Rhus typhina

Species	Form/ Pot Size	Height/ Girth	1-24	25-99	100+
RIBES	Pot Size	Girtii	1-24	25-99	100∓
- sanguineum. Flowering Currant. Vigorous	3L	40/60	2.86	2.14	1.80
deciduous shrub. Pink flower clusters in April.					
- sanguineum King Edward VII. Deciduous shrub	3L	40/60	3.49	2.62	2.20
with green lobed aromatic leaves. Crimson flower	5L	40/60	9.92	7.44	6.25
clusters in spring followed by black berries.	10L	60/80	18.25	13.69	11.50
- sanguineum Pulborough Scarlet Deciduous	3L	40/60	3.49	2.62	2.20
shrub up to 3m tall. Green leaves. Dark red	10L	60/80	18.25	13.69	11.50
flower clusters in spring.					
ROBINIA					
- pseudoacacia Bessoniana. Deciduous tree up to	В	8-10	33.33	25.00	21.00
15m tall forming a broad rounded crown with	В	10-12	41.26	30.95	26.00
age. Green leaves turn yellow with age. Greyish	В	12-14	50.78	38.09	32.00
brown trunk is deeply grooved, with the twigs	В	14-16	66.65	49.99	42.00
being thornless. Flowers rarely, in compact	В	16-18	98.39	73.80	62.00
white pendant clusters. A good street or avenue	RB	18-20	190.44	142.83	120.00
tree for protected positions.	RB	20-25	285.66	214.25	180.00
- pseudoacacia Frisia. Deciduous tree up to 12m	В	8-10	44.44	33.33	28.00
tall forming an oval crown. Bright yellow	В	10-12	61.89	46.42	39.00
pinnate leaves, emerge late in spring, turning	RB	12-14	110.30	82.72	69.50
deep yellow in autumn. Rarely flowers. Shoots	RB	14-16	141.24	105.93	89.00
are covered in thorns. Prone to wind damage	RB	16-18	222.18	166.64	140.00
unless in a protected area.	RB	18-20	309.47	232.10	195.00
	RB	20-25	444.36	333.27	280.00
ROSA					
- Bonica. Deciduous shrub rose with deep glossy	2L	30/40	4.44	3.33	2.80
green foliage. Repeat flowering clusters of semi-	10L	40/60	18.25	13.69	11.50
double fragrant pink flowers throughout summer.					
- canina. Dog Rose. Deciduous native shrub	B 1+1	40/60	0.57	0.43	0.36
with arching thorny stems up to 2.5m tall. Single	B 1+1	60/90	0.70	0.52	0.44
pale pink-white fragrant flowers in June are followed by red hips.	2L	40/60	2.86	2.14	1.80

Species	Form/ Pot Size	Height/ Girth	1-24	25-99	100+
- rubiginosa. Sweet Briar or Eglantine Rose. Deciduous native up to 2m tall with apple scented foliage on arching stems. Single light pink flowers in summer followed by ovoid red fruit.	B 1+1	40/60	0.60	0.45	0.38
	B 1+1	60/90	0.76	0.57	0.48
	2L	40/60	2.98	2.24	1.88
- rubrifolia. Syn. glauca. Deciduous shrub up to 2m tall. Glaucous purple tinged leaves on almost thornless stems. Single deep pink flowers, white centred in June-July followed by red hips.	2L	40/60	3.14	2.36	1.98
- rugosa. Deciduous shrub with glossy green foliage on prickly stems up to 2m tall. Single magenta flowers are followed by large red hips. Spreads via suckers to form dense clumps.	B 1+1	40/60	0.60	0.45	0.38
	B 1+1	60/90	0.76	0.57	0.48
	2L	40/60	2.98	2.24	1.88
- rugosa Alba. White flowered form.	2L	40/60	2.98	2.24	1.88
- rugosa Rubra. Fragrant crimson flowers.	2L	40/60	2.98	2.24	1.88
- Blanc Double de Coubert. Rugosa hybrid with fragrant semi-double white flowers.	2L	30/40	4.44	3.33	2.80
	B	30/40	3.57	2.68	2.25
- Frau Dagmar Hastrup. Deciduous rugosa hybrid up to 1.2m tall. Lush dark green leaves. Large fragrant light pink flowers in summer are followed by large crops of crimson hips.	B	30/40	3.57	2.68	2.25
	2L	30/40	4.44	3.33	2.80
- Max Graf. Vigorous deciduous spreading ground cover up to 1m tall and 3m wide. Lush green leaves. Single rose pink flowers with paler centres from June onwards.	B	30/40	3.57	2.68	2.25
	2L	30/40	4.44	3.33	2.80
- spinosissima. Syn. pimpinellifolia. Burnet or Scotch Rose. Native low growing suckering shrub with spreading prickly stems up to 1m tall. Small white flowers are borne in profusion May-June followed by rounded maroon-black fruits.	2L	40/60	2.98	2.24	1.88

Species	Form/	Height/			
	Pot Size	Girth	1-24	25-99	100+
ROSA cont'd					
- Shrub Roses.	2L	30/40	4.44	3.33	2.80
	В	40/60	3.57	2.68	2.25
- Hybrid Tea Roses. Large Single flowers.	В	30/40	4.76	3.57	3.00
- Floribunda Roses. Cluster flowered Roses.	В	30/40	4.76	3.57	3.00
ROSMARINUS					
- officinalis. Rosemary. Evergreen shrub up to 2m	2L	20/30	3.33	2.50	2.10
tall. Aromatic linear grey-green leaves with light	5L	30/40	10.32	7.74	6.50
blue flowers in spring on previous years wood.	10L	40/60	18.25	13.69	11.50
Best in well drained soil in sun.			10.20	10.05	11100
- Miss Jessops Upright. A fairly vigorous upright	2L	20/30	3.33	2.50	2.10
growing form.	5L	30/40	10.32	7.74	6.50
	10L	40/60	18.25	13.69	11.50
RUBUS					
- Betty Ashburner. Creeping evergreen ground	2L	30/40	2.35	1.76	1.48
cover up to 30cm tall and 2m wide. Lobed glossy					
green leaves, grey felted below. Small white					
flowers, followed by few red fruits.					
- cockburnianus. Deciduous thicket-forming shrub	2L	30/40	4.44	3.33	2.80
with arching red-purple stems covered with white					
bloom up to 2m tall. Ferny leaves, small purple					
flowers before black fruits in autumn.					
and home College 1. C. d. 11. 15	2L	40/60	E 71	4.30	2.60
- cockburnianus Goldenvale Growth and habit	2L	40/60	5.71	4.28	3.60
as above except with golden-yellow foliage.					
- fruticosus. Bramble or Wild Blackberry.	B 0+1	40/60	1.51	1.13	0.95
Rampant native deciduous thorny shrub. White	2L	40/60	4.44	3.33	2.80
flowers followed by purple-black edible fruits.	21	10/00	7.77	3.33	2.00
jii ii i jii ii i ji jii ji i i ji ji ji	-				
- tricolor. Creeping evergreen groundcover up to	2L	30/40	2.35	1.76	1.48
30cm tall and 2m wide. Lobed glossy green					

Species	Form/	Height/			
	Pot Size	Girth	1-24	25-99	100+
leaves, white below, on stems covered in red bristles. White flowers in summer followed by red berries. Good in sun or shade.					
- tridel Benenden. Deciduous shrub up to 3m tall. Lobed leaves on arching thornless stems with peeling bark. White, yellow-eyed flowers in May.	2L	40/60	4.44	3.33	2.80
RUSCUS					
- aculeatus. Butchers Broom. Evergreen shrub up to 1m tall. Green stems carry small spine-tipped green cladodes on the upper parts. Small red berries on female plants. Tolerant of deep shade.	2L		10.32	7.74	6.50
SALIX					
- alba. White Willow. Deciduous tree up to	B 0+1	60/80	0.52	0.39	0.33
20m tall and wide. Grey-green leaves are	В	180/200	8.73	6.55	5.50
covered in silky white hairs, particularly on the	В	6-8	22.22	16.66	14.00
underside, and turn yellow in the autumn. Ideal	В	8-10	30.95	23.21	19.50
for planting in wet soils.	В	10-12	43.64	32.73	27.50
	В	12-14	53.96	40.47	34.00
	В	14-16	69.83	52.37	44.00





Rosa Bonica

Salvia officinalis Purpurascens

Species	Form/ Pot Size	Height/ Girth	1-24	25-99	100+
SALIX cont'd					
- alba Britzensis. Syn. Chermesina. Scarlet	B 0+1	60/80	0.60	0.45	0.38
Willow. Up to 15m tall when grown as a tree.	В	6-8	22.22	16.66	14.00
Primarily noted for its orange-red young shoots.	В	8-10	30.95	23.21	19.50
When grown as a stooled shrub, cut shoots hard	В	10-12	43.64	32.73	27.50
back every other year to maintain the colour.	В	12-14	53.96	40.47	34.00
	В	14-16	69.83	52.37	44.00
- caprea. Goat Willow. Pussy Willow. Deciduous shrub up to 10m tall. Oval green leaves, greyish beneath. Silvery grey catkins in spring. Will cope with wet and dry conditions.	B 0+1	60/80	0.60	0.45	0.38
canno Dondula (Half Standard) Vilmannock	7.5L		22.22	16.66	14.00
- caprea Pendula. (Half Standard). Kilmarnock	7.3L 15L		60.31	45.23	38.00
Willow. A small weeping deciduous tree up to 2.5m tall, primarily grown for the display of silver catkins studed with gold anthers in March.			00.31	45.25	38.00
- cinerea. Grey Willow. Deciduous shrub or small tree up to 10m tall. Oval green leaves with a grey underside.	B 0+1	60/80	0.60	0.45	0.38
- fragilis. Crack willow. Native deciduous tree up to 25m tall. Long slender green leaves, pale green beneath. Twigs are brittle and make a 'crack' noise when they break.	B 0+1	60/80	0.60	0.45	0.38
- lanata. Woolly Willow. Slow growing spreading deciduous shrub up to 1m tall. Silvery downy leaves. Pale yellow catkins in spring.	2L	20/30	5.40	4.05	3.40
- purpurea. Purple Osier. Native deciduous shrub up to 5m tall. Glossy slender green leaves with a blue-ish underside. Purple-red stems. Ideal for coppicing every second year for best colour.	B 0+1	60/80	0.60	0.45	0.38

Species	Form/ Pot Size	Height/ Girth	1-24	25-99	100+
	D	6-8	25.20	10.04	16.00
- sepulcralis Chrysocoma. Syn. alba Tristis, babylonica Aurea. Golden Weeping Willow.	B B	8-10	25.39 31.74	19.04 23.81	16.00
	В	10-12	31.74 44.44	33.33	20.00 28.00
Deciduous weeping tree up to 20m tall. Known	В В	10-12			
for its arching pendulous bright yellow branches.	_		53.96	40.47	34.00
Long slender green leaves turn yellow in autumn.	В	14-16	69.83	52.37	44.00
Catkins appear with the leaves in spring.	В	16-18	107.92	80.94	68.00
	RB	18-20	146.80	110.10	92.50
	RB	20-25	198.38	148.78	125.00
- triandra. Almond Willow. Native deciduous shrub up to 8m tall. Serrated long slender green leaves. Pale yellow catkins in April-May.	B 0+1	60/80	0.60	0.45	0.38
- viminalis. Common Osier. Native deciduous shrub up to 7m tall. Long thin dark green leaves with a silvery underneath. Ideal for basketry.	B 0+1	60/80	0.60	0.45	0.38
SALVIA					
- officinalis. Common Sage. Evergreen up to 45cm	2L	20/30	4.44	3.33	2.80
tall, with aromatic grey-green leaves, and blue- purple flowers on short spikes in early summer.	5L	30/40	10.32	7.74	6.50
- officinalis Icterina. Growth and habit as above, with leaves variegated green and yellow.	2L	20/30	4.44	3.33	2.80
- officinalis Purpurascens. Growth and habit as	2L	20/30	4.44	3.33	2.80
above, with purple leaves ageing to grey-green.	5L		10.32	7.74	6.50
- officinalis Tricolor. Growth and habit as above, with green and cream leaves with purple marking.	2L	20/30	4.44	3.33	2.80
SAMBUCUS					
- nigra. Common Elder. Deciduous native shrub	B 0+1	40/60	0.71	0.54	0.45
or small tree up to 6m tall. Green leaves turn	B 0+1	60/90	0.86	0.64	0.54
yellow in autumn. Flattened heads of creamy	2L	40/60	2.98	2.24	1.88
white flowers in June, followed by shiny purple- black fruit clusters in autumn.				-	

Species	Form/	Height/			
	Pot Size	Girth	1-24	25-99	100+
SAMBUCUS cont'd					
- nigra Aurea. Growth and habit as nigra, with golden-yellow leaves.	2L	40/60	2.98	2.24	1.88
- nigra f. porphyrophylla Black Beauty. Deciduous shrub up to 5m tall with purple-black foliage. Dark red buds open to pink flowers followed by glossy black berries in autumn.	2L	40/60	6.03	4.52	3.80
- nigra f. porphyrophylla Black Lace. Deciduous shrub up to 3m tall. Black deeply cut foliage. Creamy-pink buds open to pale pink flowers, followed by glossy black berries in autumn.	2L	40/60	8.73	6.55	5.50
- racemosa Sutherland Gold. Deciduous shrub	3L	40/60	5.32	3.99	3.35
up to 3m tall. Deeply cut yellow foliage. White	10L	60/80	20.00	15.00	12.60
flowers are followed by glossy red berries.				10,00	12,00
SANTOLINA					
- incana. Syn. Chamaecyparissus. Cotton	2L	20/30	2.62	1.96	1.65
Lavender. Dwarf evergreen shrub up to 50cm	5L	30/40	10.32	7.74	6.50
tall. Silvery-grey foliage with bright yellow button-like flowerheads in summer.	10L	30/40	18.25	13.69	11.50
- virens. Syn. rosmarinifolia. As above except with dark green foliage and lemon yellow flowers.	2L	20/30	3.81	2.86	2.40
SARCOCOCCA					
- confusa. Sweet Box. Evergreen shrub up to 1.5m	2L	20/30	4.44	3.33	2.80
tall. Ovate glossy dark green leaves. Sweetly	5L	30/40	11.51	8.63	7.25
scented white flowers in late winter followed by glossy black berries. Shade tolerant.	10L	40/60	18.25	13.69	11.50
- hookeriana humilis. Evergreen suckering shrub	2L	20/30	4.44	3.33	2.80
up to 60cm tall. Ovate glossy dark green leaves. Sweetly scented white flowers in late winter followed by glossy black berries. Shade tolerant.	5L	20/30	11.51	8.63	7.25

Species	Form/	Height/			
	Pot Size	Girth	1-24	25-99	100+
ENECIO					
Sunshine. Syn. Brachyglottis Sunshine.	2L	30/40	2.54	1.90	1.60
Evergreen shrub up to 1m tall. Silvery-grey	5L	40/60	10.32	7.74	6.50
leaves. Yellow flowers in summer.	10L	60/80	16.66	12.50	10.50
SKIMMIA					
confusa Kew Green. Evergreen shrub up to 1m	2L	20/30	5.40	4.05	3.40
tall. Small fragrant creamy white male flowers	5L	30/40	11.03	8.27	6.95
held in conical clusters in spring.	10L	40/60	18.25	13.69	11.50
japonica. Evergreen shrub up to 1.2m tall. Dark	2L	20/30	4.44	3.33	2.80
green leaves. Fragrant white flowers in spring	10L	40/60	18.25	13.69	11.50
followed by red berries on female plants in winter.			10.20	10.05	11.00
japonica Fragrans. Syn. Fragrant Cloud.	2L	20/30	4.44	3.33	2.80
Evergreen shrub up to 1.2m tall. Dark green	10L	40/60	18.25	13.69	11.50
leaves. Fragrant white flowers open from red					
buds in spring.					
· japonica Foremanii. Syn. Veitchii. Evergreen	3L	30/40	4.44	3.33	2.80
shrub up to 1.5m tall. Relatively wide green	10L	40/60	18.25	13.69	11.50
leaves. White flowers followed by glossy red					
berries when pollinated by male variety.					







Skimmia Kew Green

KIMMIA cont'd	Pot Size		1-24	25-99	100+		Pot Size	
		Girtii	1-24	23-99	100+		1 ot Size	_
japonica Rubella. Evergreen shrub up to 1.5m	2L	20/30	4.44	3.33	2.80	by orange-red berries.	RB	
tall. Relatively narrow dark green leaves. Male	5L	30/40	11.03	8.27	6.95	cy crange real cerricus.	RB	
red flower buds in winter open to white flowers	10L	40/60	17.14	12.85	10.80		RB	
in spring.	102	10/00	17.11	12.00	10.00		TED	_
						- aria Magnifica. Deciduous tree up to 8m tall,	В	
reevesiana. Evergreen shrub up to 1m tall.	2L		10.32	7.74	6.50	forming an upright head when young before	В	
$Narrow\ dark\ green\ leaves.\ Red\ flower\ buds\ open$						widening with age. Leaves as above, except	В	
to white flowers in spring, followed by bright red						opening later in spring, and falling later in	В	
berries in autumn-winter. Hermaphrodite flowers	ī					autumn than Lutescens. Flowers and fruit as	В	
mean no pollinator is required for berries.						Lutescens.	В	
							RB	
ORBUS							RB	
americana Belmonte. Deciduous tree forming	В	8-10	34.91	26.19	22.00		RB	
an upright oval head up to 8m tall. Pinnate deep	В	10-12	44.44	33.33	28.00			
green leaves reminiscent of aucuparia turn	В	12-14	57.13	42.85	36.00	- aria Majestica. Syn. Decaisneana. This form has	В	
orange-red shades in autumn. White flowers	В	14-16	61.10	45.82	38.50	larger leaves than Lutescens, dull green above	В	
trusses are followed by large bunches of small	В	16-18	79.35	59.51	50.00	and whitish below. Small dark orange-red	В	
bright red berries.	RB	18-20	166.64	124.98	105.00	berries.	В	
	RB	20-25	190.44	142.83	120.00		В	
	_						В	
aria. Whitebeam. Deciduous tree forming a	B fthd	150/175	7.22	5.42	4.55		RB	
variable broad ovate crown up to 10m tall.	B fthd	175/200	10.32	7.74	6.50		RB	
Oval leaves open white-green, then turn green	В	6-8	28.17	21.13	17.75		RB	
above, remaining white below. White flowers	В	8-10	32.14	24.10	20.25			
in late spring are followed by red berries in the	В	10-12	36.90	27.67	23.25	- arnoldiana Sunshine. Deciduous tree up to 8m	В	
autumn. Tolerant of wind, maritime and urban	В	12-14	61.10	45.82	38.50	tall, upright when young widening with age.	В	
conditions.	В	14-16	72.21	54.16	45.50	Dark green shiny leaves turn orange-red shades in	В	
	В	16-18	98.39	73.80	62.00	in autumn. Whilte flowers in spring are followed	В	
	RB	18-20	182.51	136.88	115.00	by deep yellow berries in late summer.	В	
	RB	20-25	311.05	233.29	196.00		В	
ania I ntagagna Dacidusus tuga un ta Pur tall	D	6 0	20 17	21 12	17.75		RB	
aria Lutescens. Deciduous tree up to 8m tall,	В	6-8 8 10	28.17	21.13	17.75 25.00		RB	_
forming a dense uniform conical head with age. Leaves open from fat buds, silvery on both sides	B B	8-10	39.68	29.76	25.00 28.00	anamania Marrieria del en Derrera de di	B 1+0	
		10-12	44.44	33.33		- aucuparia. Mountain Ash or Rowan. A native		
before paling to green on the top, grey beneath.	В	12-14	61.10	45.82 57.13	38.50	deciduous tree of variable shape and size.	B 1+1	
Leaves turn rich yellow and russet leaf shades in autumn. White flowers clusters are followed	B B	14-16 16-18	76.18 92.05	57.13 69.03	48.00 58.00	Green pinnate leaves turn orange-yellow shades in autumn. Clusters of white flowers in May are	B 1+1 B 1+1	

1-24

199.96

28.17

39.68

44.44

61.10

76.18

92.05

199.96

28.17

39.68

44.44

61.10

76.18

92.05

199.96

28.17

39.68

44.44 61.10

76.18

92.05

199.96

285.66

0.48

0.63

0.78

1.05

25-99

149.97

285.66 214.25 180.00

prices on request

21.13

29.76

33.33

45.82

57.13

69.03

149.97

285.66 214.25 180.00

prices on request

21.13

29.76

33.33

45.82

57.13

69.03

149.97

285.66 214.25 180.00

prices on request

21.13

29.76

33.33

45.82

57.13

69.03

149.97

214.25

0.36

0.48

0.58

0.79

100+

126.00

17.75

25.00

28.00

38.50

48.00

58.00

126.00

17.75 25.00

28.00

38.50

48.00

58.00

126.00

17.75

25.00

28.00

38.50

48.00

58.00

126.00

180.00

0.30

0.40

0.49

0.66

Species	Form/ Pot Size	Height/ Girth	1-24	25-99	100+
SORBUS cont'd	r ot Size	Girtii	1-24	23-99	100+
- aucuparia cont'd					
followed by orange-red berries from late summer	B 1+1	120/150	1.35	1.01	0.85
to winter until devoured by birds. Good for	B fthd	150/175	2.78	2.08	1.75
naturalizing. Tolerant of a wide range of	B fthd	175/200	7.22	5.42	4.55
conditions. Where even shape and size is	B fthd	200/250	10.00	7.50	6.30
required, select from the following clones.	RB ms	250/300	134.90	101.17	85.00
required, select from the following clones.	RB ms	300/350	150.77	113.07	95.00
	RB ms	350/400	222.18	166.64	140.00
	B	6-8	12.22	9.16	7.70
	В	8-10	19.84	14.88	12.50
	В	10-12	25.39	19.04	16.00
	В	12-14	45.23	33.92	28.50
	В	14-16	52.37	39.28	33.00
	В	16-18	76.18	57.13	48.00
	RB	18-20	166.64	124.98	105.00
	RB	20-25	190.44	142.83	120.00
	TCD	20 23	170.44	142.00	120.00
- aucuparia Asplenifolia. Syn. Laciniata. A	В	6-8	26.98	20.23	17.00
deciduous tree up to 10m tall, with ascending	В	8-10	34.91	26.19	22.00
branches forming an oval crown. Green leaflets	В	10-12	41.26	30.95	26.00
are deeply divided. Flowers and berries are	В	12-14	60.31	45.23	38.00
similar to species. Narrow when young,	В	14-16	69.83	52.37	44.00
broadening with age.	В	16-18	104.75	78.56	66.00
3.3	RB	18-20	166.64	124.98	105.00
	RB	20-25	190.44	142.83	120.00
			1,000	112100	12000
- aucuparia Autumn Spire. A deciduous tree with	В	6-8	34.91	26.19	22.00
a columnar habit up to 6m tall. Blue-green foliage	В	8-10	44.44	33.33	28.00
turns red shades in autumn. White flowers are	В	10-12	50.78	38.09	32.00
followed by bright yellow berries.	В	12-14	76.18	57.13	48.00
	В	14-16	101.57	76.18	64.00
		-			
- aucuparia Cardinal Royal. A deciduous tree	В	6-8	26.98	20.23	17.00
up to 10m tall with a narrow upright habit.	В	8-10	34.91	26.19	22.00
Green pinnate leaves turn orange-red shades in	В	10-12	41.26	30.95	26.00
autumn. White flowers are followed by profuse	В	12-14	60.31	45.23	38.00
brilliant red berries in generous clusters.	В	14-16	69.83	52.37	44.00
5					

Species	Form/	Height/			
	Pot Size	Girth	1-24	25-99	100+
	D	16.10	10455	50.56	<i>((</i> 00
	В	16-18	104.75	78.56	66.00
	RB	18-20	166.64	124.98	105.00
	RB	20-25	190.44	142.83	120.00
	RB	25+	pric	es on req	uest
- aucuparia Edulis. Syn. Dulcis or Moravica. A	В	6-8	26.98	20.23	17.00
deciduous tree up to 12m tall, forming a	В	8-10	34.91	26.19	22.00
pyramidal to oval crown. Large leaves are dull	В	10-12	41.26	30.95	26.00
green and prominently toothed near the apex.	В	12-14	60.31	45.23	38.00
The abundant large orange-red berries are edible.	В	14-16	69.83	52.37	44.00
The doundard targe orange rea berries are entore.	В	16-18	104.75	78.56	66.00
	RB	18-20	166.64	124.98	105.00
	RB	20-25	190.44	142.83	120.00
- aucuparia Rossica Major. A deciduous tree up	В	6-8	26.98	20.23	17.00
to 10m tall forming an oval crown. Relatively	В	8-10	34.91	26.19	22.00
large, toothed, deep green pinnate leaves give	В	10-12	41.26	30.95	26.00
good autumn colour. Berries are large and deep	В	12-14	60.31	45.23	38.00
red. This variety is rather similar to the form	В	14-16	69.83	52.37	44.00
Edulis.	В	16-18	104.75	78.56	66.00
	RB	18-20	166.64	124.98	105.00
	RB	20-25	190.44	142.83	120.00







Sorbus arnoldiana Sunshine

Species	Form/ Pot Size	Height/ Girth	1-24	25-99	100+
SORBUS cont'd					
- aucuparia Sheerwater Seedling. A deciduous	В	6-8	26.98	20.23	17.00
tree with a upright oval head up to 12m tall.	В	8-10	34.91	26.19	22.00
Pinnate greyish-green leaves turn yellow-red	В	10-12	41.26	30.95	26.00
shades in autumn. Prolific orange-red berries	В	12-14	60.31	45.23	38.00
appear early in August in large clusters. An	В	14-16	69.83	52.37	44.00
excellent quick growing street tree.	В	16-18	104.75	78.56	66.00
	RB	18-20	166.64	124.98	105.00
	RB	20-25	190.44	142.83	120.00
	RB	25+	pric	es on req	uest
- cashmiriana. A deciduous tree up to 6m tall,	В	6-8	25.39	19.04	16.00
forming an open headed tree. Green leaves turn	В	8-10	33.33	25.00	21.00
yellow-orange shades in autumn. Pale pink	В	10-12	38.09	28.57	24.00
flowers open in clusters in May, followed by	В	12-14	50.78	38.09	32.00
clusters of persistent white berries, initially tinged pink, which remain long into winter.	В	14-16	66.65	49.99	42.00
- commixta. A deciduous tree up to 9m tall,	В	6-8	26.98	20.23	17.00
forming an upright shape when young, becoming	В	8-10	34.91	26.19	22.00
broader and more oval with age. The aucuparia-	В	10-12	41.26	30.95	26.00
like leaves are generally more sharply toothed	В	12-14	60.31	45.23	38.00
and glossy dark green, turning deep red	В	14-16	69.83	52.37	44.00
autumnal shades. Berries are small and bright	В	16-18	104.75	78.56	66.00
red in large clusters.	RB	18-20	166.64	124.98	105.00
	RB	20-25	190.44	142.83	120.00
- commixta Embley. A deciduous tree up to 7m	В	6-8	26.98	20.23	17.00
tall. Similar to commixta, the leaves tend to	В	8-10	34.91	26.19	22.00
colour later and remain longer on the branches.	В	10-12	41.26	30.95	26.00
Berries are orange-red in large bunches.	В	12-14	60.31	45.23	38.00
2 - 122 - 12 - 12 - 12 - 12 - 12 - 12 -	В	14-16	69.83	52.37	44.00
	В	16-18	104.75	78.56	66.00
	RB	18-20	166.64	124.98	105.00
	RB	20-25	190.44	142.83	120.00
hunghansis Chinasa Rowan A dacidways trees	D	6 9	26.00	20.22	17 00
- hupehensis. Chinese Rowan. A deciduous tree	В	6-8 8 10	26.98	20.23	17.00
up to 8m tall. The pinnate leaves are relatively	В	8-10	34.91	26.19	22.00

Species	Form/	Height/			
	Pot Size	Girth	1-24	25-99	100+
lange with a distinctive blue green solour	D	10-12	41.26	20.05	26.00
large with a distinctive blue-green colour,	B B	10-12	41.26 60.31	30.95 45.23	26.00 38.00
turning a brilliant red shades in autumn. White					
flowers are followed by persistent white fruit	В	14-16	69.83	52.37	44.00
berries which are sometimes tinged pink.	B RB	16-18	104.75	78.56	66.00
		18-20	166.64	124.98	105.00
	RB	20-25	190.44	142.83	120.00
- intermedia. Swedish Whitebeam. A slow growing	В	8-10	34.91	26.19	22.00
deciduous tree up to 10m tall, forming a dense	В	10-12	41.26	30.95	26.00
broad headed crown with age. The leaves are	В	12-14	60.31	45.23	38.00
broadly ovate, lobed and toothed, green above	В	14-16	69.83	52.37	44.00
and grey-white below. Creamy-white flowers are	В	16-18	104.75	78.56	66.00
followed by orange-red berries. Intermedia and	RB	18-20	166.64	124.98	105.00
its forms appear to be resistant to fireblight.	RB	20-25	190.44	142.83	120.00
- intermedia Brouwers. An even, clonal selection	В	8-10	34.91	26.19	22.00
with a more upright, oval head than the species.	В	10-12	41.26	30.95	26.00
White flowers are followed by few orange-red	В	12-14	60.31	45.23	38.00
orange-red berries. Tolerant of urban, maritime	В	14-16	69.83	52.37	44.00
and windy conditions, making it ideal for street	В	16-18	104.75	78.56	66.00
planting.	RB	18-20	166.64	124.98	105.00
	RB	20-25	190.44	142.83	120.00
- Kirsten's Pink. Leaves and flowers reminiscent	В	8-10	66.65	49.99	42.00
of aucuparia. Pink fruit.	В	10-12	85.70	64.27	54.00
	В	12-14	107.92	80.94	68.00
	В	14-16	139.66	104.74	88.00
- thuringiaca Fastigiata. A deciduous tree up to	В	8-10	34.91	26.19	22.00
8m tall forming a narrow upright head turning	В	10-12	41.26	30.95	26.00
oval with age. The leaves are partly divided and	В	12-14	60.31	45.23	38.00
partly entire. White flowers are followed by	В	14-16	69.83	52.37	44.00
ovoid scarlet berries in autumn. Not suited for	В	16-18	104.75	78.56	66.00
windy sites due to its dense head.	RB	18-20	166.64	124.98	105.00
	RB	20-25	190.44	142.83	120.00
	RB	25+	pric	es on req	uest

Species	Form/ Pot Size	Height/ Girth	1-24	25-99	100+
SORBUS cont'd					
- ulleungensis Olympic Flame. A deciduous tree	В	8-10	34.91	26.19	22.00
up to 6m tall with an upright columnar habit.	В	10-12	41.26	30.95	26.00
Leaves open coppery bronze in spring before	В	12-14	60.31	45.23	38.00
turning green in summer, followed by red-orange	В	14-16	69.83	52.37	44.00
shades in autumn. White flowers are followed by orange-red berries.					
- vilmorinii. A deciduous tree up to 6m tall	В	8-10	66.65	49.99	42.00
forming a rounded spreading crown with loose	В	10-12	85.70	64.27	54.00
arching branches. Green leaves turn red-purple	В	12-14	107.92	80.94	68.00
shades in autumn. White flowers are followed by	В	14-16	139.66	104.74	88.00
berries which fade from pink to white.					
- White Wax. A deciduous tree up to 7m tall	В	8-10	66.65	49.99	42.00
forming a small pyramidal-headed tree. Green	В	10-12	85.70	64.27	54.00
leaves turn red-purple shades in autumn. White	В	12-14	107.92	80.94	68.00
flowers are followed by clusters of white berries	В	14-16	139.66	104.74	88.00
in autumn. Of limited availability.					
SPIREA					
- arguta. Bridal Wreath. Dense deciduous shrub	B 0+1	40/60	1.11	0.83	0.70
with arching branches up to 2m tall. White	2L	40/60	2.54	1.90	1.60
flowers in small clusters on previous years	5L	40/60	9.92	7.44	6.25
branches in April and May.	10L	60/80	15.08	11.31	9.50
- japonica Anthony Waterer. Deciduous upright	2L	20/30	2.54	1.90	1.60
shrub up to 1m tall. Narrow dark green leaves,	5L	30/40	9.92	7.44	6.25
occasionally variegated pink and cream. Clusters	10L	40/60	15.08	11.31	9.50
of crimson flowers from July to September.		10/00	13.00	11.01	7.50
- japonica Firelight. Deciduous shrub up to 1.2m	2L	20/30	2.86	2.14	1.80
tall. Leaves are orange-red when young, yellow in summer, followed by red autumnal colour. Pink flowers in July.	10L	40/60	15.08	11.31	9.50

Species	Form/	Height/			
	Pot Size	Girth	1-24	25-99	100+
- japonica Goldflame. Deciduous shrub up to 1m	2L	20/30	2.54	1.90	1.60
tall. Leaves open red-orange, ageing to bright	5L	30/40	9.52	7.14	6.00
yellow and then green. Rose flowers in summer.	10L	40/60	15.08	11.31	9.50
- japonica Goldmound. Deciduous shrub up to	2L	20/30	2.54	1.90	1.60
75cm tall. Yellow leaves age to greenish-yellow. Pink flowers in summer.	10L	40/60	15.08	11.31	9.50
·					
- japonica Little Princess. Deciduous shrub up to	2L	20/30	2.54	1.90	1.60
60cm tall. Leaves open bronze ageing to green. Rose coloured flowers from July.	5L	30/40	9.44	7.08	5.95
- nipponica Snowmound. Deciduous shrub up to	2L	20/30	2.86	2.14	1.80
2m tall with small dark green leaves turning yellow in autumn. Abundant clusters of white	10L	40/60	15.08	11.31	9.50
flowers along branches in May-June.					
STEPHANANDRA					
- incisa Crispa. Deciduous shrub up to 60cm tall	2L	20/30	2.30	1.73	1.45
and 2m wide. Deeply lobed, wavy edged green					
leaves turn yellow-orange shades in autumn.					
Small white flushed green flowers in June.					





Sorbus White Wax

Syringa vulgaris cvs.

Species		Height/	1 24	25.00	100 :
YMPHORICARPOS	Pot Size	Girth	1-24	25-99	100+
albus laevigatus. Syn. Rivularis. Snowberry.	2L	40/60	2.59	1.94	1.63
Vigorous suckering deciduous shrub up to 1.8m	B 0+1	40/60	0.54	0.40	0.34
tall. Upright arching branches are clothed in	B 1+1	60/80	0.67	0.50	0.42
dark green ovate leaves. Pink flowers in summer are followed by profuse white berries.	D 111	00/80	0.07	0.30	0.42
chenaultii Hancock Deciduous spreading shrub	2L	40/60	1.89	1.42	1.19
up to 1.5m tall and 2.5m wide. Slender arching	B 0+1	40/60	0.54	0.40	0.34
branches are clothed in small ovate green leaves. White flowers in summer are followed by dark pink berries. Spreads by underground suckers.	D 0 · 1	10/00		0.10	
YRINGA					
vulgaris in variety. Deciduous upright shrub or	5L	40/60	18.25	13.69	11.50
small tree. Scented flowers in May-June. Colour	10L	60/80	28.57	21.42	18.00
dependant on variety.	25L	125/150	50.78	38.09	32.00
'AMARIX					
pentandra. Syn. ramosissima. Large deciduous	3L	40/60	4.44	3.33	2.80
shrub or small tree up to 8m tall. Tiny feathery grey-green leaves. Plumes of pink flowers in summer on current years growth.	10L	100/125	19.84	14.88	12.50
tetrandra. Loose open shrub up to 4m tall. Tiny	3L	40/60	4.44	3.33	2.80
feathery grey-green leaves. Plumes of light pink	10L	100/125	19.84	14.88	12.50
flowers in May-June on previous years growth. Ideal for maritime conditions.					
TILIA					
cordata Green Spire. A fast growing tree up to	В	8-10	41.26	30.95	26.00
20m, forming a uniform pyramidal shape with a	В	10-12	44.44	33.33	28.00
central leader and evenly branched crown. The	В	12-14	57.13	42.85	36.00
heart shaped dark green leaves are paler on the	В	14-16	82.52	61.89	52.00
underside, turning yellow in autumn. Small pale	В	16-18	107.92	80.94	68.00
		10.20	17457	130.93	110.00
yellow scented flowers in July. A good street tree	RB	18-20	174.57	130.93	110.00
yellow scented flowers in July. A good street tree for a wide range of conditions.	RB RB	18-20 20-25	230.12	172.59	145.00

Species	Form/ Pot Size	Height/ Girth	1-24	25-99	100+
x euchlora. Caucasian Lime. A deciduous Lime	В	6-8	28.57	21.42	18.00
up to 20m tall, forming a fairly narrow conical	В	8-10	41.26	30.95	26.00
head with pendulous lower branches. Glossy	В	10-12	44.44	33.33	28.00
dark green heart shaped leaves turn yellow in	В	12-14	57.13	42.85	36.00
autumn. Small creamy-yellow scented flowers in	В	14-16	82.52	61.89	52.00
July. An excellant street tree as it does not drip	В	16-18	107.92	80.94	68.00
aphid honeydew.	RB	18-20	174.57	130.93	110.00
	RB	20-25	230.12	172.59	145.00
	RB	25+	pric	es on req	uest
x europaea Pallida. Royal Lime. Deciduous	В	8-10	41.26	30.95	26.00
tree up to 20m tall, forming a broadly pyramidal	В	10-12	44.44	33.33	28.00
crown. Leaves are light green above, pale	В	12-14	57.13	42.85	36.00
yellow-green below. Leaves emerge and drop	В	14-16	82.52	61.89	52.00
earlier than species. Twigs are red-brown in	В	16-18	107.92	80.94	68.00
colour. Small creamy-yellow flowers in July.	RB	18-20	174.57	130.93	110.00
Tolerant of wind and urban conditions.	RB	20-25	230.12	172.59	145.00
	RB	25+	pric	es on req	uest
			•		
platyphyllos Rubra. A deciduous tree forming a	В	8-10	41.26	30.95	26.00
broad conical crown up to 15m tall. Leaves are	В	10-12	44.44	33.33	28.00
dark green turning yellow in autumn.In winter,	В	12-14	57.13	42.85	36.00
the young twigs are red coloured. This feature	В	14-16	82.52	61.89	52.00
makes it ideal for pollarding.	В	16-18	107.92	80.94	68.00
	RB	18-20	174.57	130.93	110.00
	RB	20-25	230.12	172.59	145.00
	RB	25+	pric	es on req	uest
tomentosa Brabant. A deciduous tree up to 25m	В	8-10	41.26	30.95	26.00
tall, forming a uniform pyramidal crown of	В	10-12	44.44	33.33	28.00
ascending branches up to 25m tall. Leaves are	В	12-14	57.13	42.85	36.00
matt green above, white felted beneath, turning	В	14-16	82.52	61.89	52.00
yellow in autumn. Fragrant small pale yellow	В	16-18	107.92	80.94	68.00
flowers in July. Pollinated only by honey bees	RB	18-20	174.57	130.93	110.00
as nectar is poisonous to all other bees. Will	RB	20-25	230.12	172.59	145.00
withstand urban and maritime conditions.	RB	25+	pric	es on req	uest

Species	Form/ Pot Size	Height/ Girth	1-24	25-99	100+
TRACHYCARPUS					
- fortunei. Chusan Palm. Evergreen palm up to	12L	60-80	44.44	33.33	28.00
10m tall. Large fan-shaped leaves emerge from	30L	120/150	150.77	113.07	95.00
a cluster at the summit of the trunk. The trunk is	50L	150/175	230.12	172.59	145.00
thickly clothed with the fibrous remains of old	70L	175/200	285.66	214.25	180.00
leaf bases. Sprays of small yellow flowers from	90L	200/250	380.88	285.66	240.00
february onwards. Prefers a warm protected site			Large	r sizes av	ailable
to stop leaves being shredded by strong winds.			pric	es on req	uest
ULEX					
- europaeus. Common Gorse. Native evergreen	0.5L	30/40	1.43	1.07	0.90
shrub up to 2m tall and wide. Dense spiny stems	1L	30/40	2.38	1.79	1.50
bear bright yellow 'pea' flowers mainly in spring	2L	30/40	3.11	2.33	1.96
but sporadically at other times, followed by black seed pods. Best in sun and poorer acidic soils.					
- europaeus Flore Pleno. Lower growing than	0.5L	30/40	1.90	1.43	1.20
the species, up to 1.2m tall and wide, this free-	1L	30/40	3.33	2.50	2.10
flowering form has double yellow flowers.	2L	30/40	4.44	3.33	2.80
ULMUS					
- columella. A deciduous tree up to 15m tall,	В	8-10	39.68	29.76	25.00
forming a fairly open columnar crown. Dark	В	10-12	44.44	33.33	28.00
green scalloped leaves open later than the	В	12-14	57.13	42.85	36.00
species, and turn yellow in autumn. Resistant to	В	14-16	76.18	57.13	48.00
Dutch Elm Disease. Ideal for street or avenue	В	16-18	98.39	73.80	62.00
planting.	RB	18-20	166.64	124.98	105.00
	RB	20-25	190.44	142.83	120.00
- Lobel. A deciduous tree up to 20m tall, with the	В	8-10	39.68	29.76	25.00
vertically ascending branches forming a very	В	10-12	44.44	33.33	28.00
dense pyramidal head, broadening with age up	В	12-14	57.13	42.85	36.00
to 5m wide. Small double serrated leaves are	В	14-16	76.18	57.13	48.00
bronze when they emerge, turning green and	В	16-18	98.39	73.80	62.00
then yellow in autumn. Leaves remain until	RB	18-20	166.64	124.98	105.00
November. Resistant to Dutch Elm Disease.	RB	20-25	190.44	142.83	120.00
Ideal for maritime conditions.					

Species	Form/	Height/			
	Pot Size	Girth	1-24	25-99	100+
VIBURNUM					
- bodnantense Dawn. Deciduous upright shrub	2L	30/40	4.44	3.33	2.80
up to 2.5m tall. Clusters of fragrant pale pink	10L	60/80	20.00	15.00	12.60
flowers open from November to March from pinky-red buds. Dark green ovate leaves.	25L	80/100	36.66	27.49	23.10
- burkwoodii. Semi-evergreen shrub up to 2.5m	2L		5.08	3.81	3.20
tall. Glossy dark green leaves. Clusters of	10L		18.25	13.69	11.50
fragrant white flowers in April-May from pink buds, followed by red berries.					
- x carlcephalum. Deciduous shrub up to 3m tall. Broad green ovate leaves turn red in autumn. Large rounded heads of white fragrant flowers emerge from pink buds in May.	10L	60/80	20.00	15.00	12.60
- carlesii Aurora. Deciduous shrub up to 2m tall. Dark green leaves. Fragrant pale pink flowers in April-May followed by red fruits ripening black.	10L	60/80	23.01	17.26	14.50
- davidii. Evergreen shrub up to 1.2m tall and wide.	2L	20/30	4.76	3.57	3.00
Dark green narrowly oval veined leathery leaves.	3L	20/30	5.08	3.81	3.20
White flowers in June are followed by metallic	5L	30/40	10.32	7.74	6.50
turquoise-blue berries on female plants.	10L	40/60	19.84	14.88	12.50





Viburnum burkwoodii


Viburnum opulus

Species	Form/ Pot Size	Height/ Girth	1-24	25-99	100+
VIBURNUM cont'd					
- lantana. Wayfaring Tree. Native deciduous	2L	60/80	2.22	1.67	1.40
shrub up to 3m tall. Ovate grey-green leaves	BR 1+0	40/60	0.57	0.43	0.36
have a downy underside and turn dark red in	BR 1+1	40/60	0.73	0.55	0.46
autumn. Fragrant white flowers in May-June,	BR 1+1	60/90	0.83	0.62	0.52
followed by red and black fruits.	BR 1+1	90/120	0.92	0.69	0.58
- opulus. Guelder Rose. Native deciduous shrub	2L	60/80	2.98	2.24	1.88
up to 5m tall. Lobed green leaves turn red	BR 1+0	40/60	0.51	0.38	0.32
shades in autumn. White flowers in spring are	BR 1+1	40/60	0.57	0.43	0.36
followed by translucent red berries.	BR 1+1	60/90	0.67	0.50	0.42
	BR 1+1	90/120	1.08	0.81	0.68
- plicatum Mariesii. Deciduous shrub up to 3m	3L	30/40	4.76	3.57	3.00
tall and wide. Dark green veined leaves turn	10L	60/80	20.00	15.00	12.60
purple in autumn. Lacey white flowers sit in					
double rows along the tiered branches in May-					
June, followed by red fruit which turn black.					
- rhytidophyllum. Evergreen shrub up to 4m tall.	3L	40/60	5.08	3.81	3.20
Deeply veined leathery green leaves are grey-	10L	60/80	20.00	15.00	12.60
green beneath. Cream flower clusters in May are			20.00	10,00	12.00
followed by red fruit, ripening to glossy black.					
- tinus. Laurustinus. Evergreen shrub up to 3m	2L	20/30	3.49	2.62	2.20
tall. Glossy oval green leaves. Clusters of pink	3L	20/30	4.13	3.09	2.60
budded white flowers from November until April,	5L	30/40	9.92	7.44	6.25
followed by shiny black berries. Good in sun or	10L	40/60	20.00	15.00	12.60
shade.	25L	80/100	44.44	33.33	28.00
- tinus Eve Price. A more compact, dense growing	2L	20/30	3.49	2.62	2.20
form with smaller leaves than above, and more	3L	20/30	4.13	3.09	2.60
pink in the buds and flowers.	5L	30/40	9.92	7.44	6.25
	10L	40/60	20.00	15.00	12.60
	25L	80/100	44.44	33.33	28.00

Species	Form/	Height/			
	Pot Size	Girth	1-24	25-99	100+
VINCA					
- major. Greater Periwinkle. An evergreen	1L	20/30	1.98	1.49	1.25
spreading groundcover up to 50cm tall and	2L	20/30	2.67	2.00	1.68
1.5m wide. Glossy oval dark green leaves.	5L	30/40	9.13	6.84	5.75
Bright blue flowers from April to September.					
- major Variegata. Syn. Elegantissima. Growth as	2L	20/30	2.67	2.00	1.68
above, except leaves have a cream margin, and	5L	30/40	9.13	6.84	5.75
darker blue flowers.					
- minor. Lesser Periwinkle. An evergreen	1L	15/20	1.98	1.49	1.25
spreading groundcover up to 20cm tall and	2L	20/30	2.67	2.00	1.68
1.5m wide. Oval dark green leaves. Bright blue	5L	30/40	9.13	6.84	5.75
flowers from April to July, intermittent thereafter.					
- minor Alba. As above, except with white flowers.	2L	20/30	2.67	2.00	1.68
- minor Variegata. Syn. Argenteo Variegata. As	2L	20/30	2.67	2.00	1.68
species, except leaves have cream variegation.					
WEIGELA					
- Bristol Ruby. Deciduous shrub up to 2m tall.	3L	40/60	3.09	2.32	1.95
Green leaves. Crimson-red tubular flowers in May-June.	10L	60/80	17.77	13.33	11.20
- florida Foliis Purpureis. Deciduous slow-	2L	30/40	3.09	2.32	1.95
growing shrub up to 1m tall with purple leaves.	10L	60/80	17.77	13.33	11.20
Pink tubular flowers in May-June.					
- florida Variegata. Deciduous shrub up to 1.5m	2L	30/40	3.09	2.32	1.95
tall. Green centred, cream edged leaves. Pale	5L	40/60	10.71	8.03	6.75
pink tubular flowers in May-June.	10L	60/80	17.77	13.33	11.20
YUCCA					
- filamentosa. Evergreen shrub up to 60cm tall.	5L	40/60	16.66	12.50	10.50
Stiff lance shaped green leaves. Spikes of white	10L	40/60	28.57	21.42	18.00
bell-shaped flowers in July-August up to 2m tall.					
Does not produce a trunk.					

Species	Form/ Pot Size	Height/ Girth	1-24	25-99	100+
YUCCA cont'd					
- filamentosa Bright Edge. As above, except	5L	40/60	16.66	12.50	10.50
leaves are boldly edged with yellow.	10L	40/60	34.91	26.19	22.00
- gloriosa. Evergreen shrub. Glaucous green stiff spine tipped leaves up to 60cm tall. Spikes of bell-shaped white flowers in July up to 2m tall. Will slowly form a trunk. Requires full sun.	5L 10L	40/60 40/60	16.66 34.91	12.50 26.19	10.50 22.00
- gloriosa Variegata. As above, except with yellow variegated leaves.	5L 10L	40/60 40/60	16.66 34.91	12.50 26.19	10.50 22.00

Conifers



Species	Form/ Pot Size	Height/ Girth	1-24	25-99	100+
ABIES					
- koreana. Korean Fir. Slow growing evergreen	10L	40/60	23.99	18.00	-
forming a neat conical shape up to 15m tall.	35L	100/125	63.98	48.00	-
Glossy green needles with white undersides.					
Showy dark purple cones, even on young plants.					
- nordmanniana. Nordmann Fir. A fast growing	35L	125/150	135.97	102.00	_
evergreen reaching up to 50m tall. The tiered	70L	175/200	266.60	200.00	_
downswept branches form a conical shape. Glossy			Large	r sizes ava	ailable
dark green needles are white striped underneath.			pric	es on req	uest
ARAUCARIA					
- araucana. Monkey Puzzle. A slow growing	10L	40/60	66.65	50.00	-
evergreen up to 20m tall. Dark green triangular	35L	125/150	213.28	160.00	_
pointed leaves are radially arranged on whorls	90L	140/150	526.54	395.00	-
of long spidery branches. Withstands atmospheric pollution.					
CEDRUS					
- atlantica Glauca. Blue Atlas Cedar. Evergreen	10L	100/125	33.33	25.00	-
up to 20m+ tall. Stiffly ascending branches	25L	125/150	74.65	56.00	-
broaden with age. Silvery blue needles. Green-	45L	175/200	159.96	120.00	-
brown cones. Majestic tree requiring space.	50L	200/250	239.94	180.00	-
Will not tolerate wet soils.	70L	250/300	373.24	280.00	-
- deodara. Deodar Cedar. Large pyramidal	10L	60/80	34.66	26.00	_
evergreen up to 20m tall. A bent leader and	25L	125/150	74.65	56.00	-
weeping secondary branches give it a pendulous	45L	175/200	159.96	120.00	-
habit. Rich green needles, dark red cones.	35L	200/250	239.94	180.00	-
Requires space to reach full maturity.	50L	250/300	373.24	280.00	-
CHAMAECYPARIS					
- lawsoniana in Variety. Evergreen conifers	2L	30/40	5.55	4.17	3.50
available in a range of shapes and sizes. Require	10L	60/80	25.39	19.04	16.00
moist well drained soils in full sun.			Large	r sizes ava	ailable
			Pric	es on req	uest
- lawsoniana Ellwoodii. Slow growing columnar	2L	30/40	5.55	4.17	3.50
evergreen with sprays of feathery blue-green	10L	60/80	25.39	19.04	16.00
foliage.	101	00,00	20.07	17,07	10.00

Species	Form/ Pot Size	Height/ Girth	1-24	25-99	100+
- lawsoniana Ellwood's Gold. Slow growing columnar evergreen with green sprays of foliage which is tinged yellow at the tips.	2L 10L	20/30 60/80	5.55 25.39	4.17 19.04	3.50 16.00
- lawsoniana Minima Aurea. Slow growing dwarf conical evergreen up to 1m tall with soft sprays of golden-yellow foliage.	3L	10/15	7.86	5.89	4.95
- lawsoniana Stardust. Pyramidal evergreen up to 6m tall with flat sprays of golden foliage suffused with bronze at the tips.	2L 10L		7.86 22.61	5.89 16.96	4.95 14.25
- lawsoniana Yvonne. Pyramidal evergreen up to 10m tall with bright yellow foliage.	2L 10L		7.86 22.61	5.89 16.96	4.95 14.25
- pisifera Boulevard. Slow growing evergreen with broadly conical habit up to 4m tall. Soft feathery blue-grey foliage tinged purple in winter.	2L 7.5L	20/30 60/80	6.35 19.84	4.76 14.88	4.00 12.50
x CUPRESSOCYPARIS					
- leylandii. Leyland Cypress. An extremely fast growing evergreen up to 20m+ tall, often growing over 1m per year. Sprays of dark green foliage. Makes an good hedge if well maintained.	3L 5L 10L 20L 45L 70L	60/80 100/125 150/175 200/250 250/300 300/350	4.44 10.32 19.84 40.47 115.85 134.90	3.33 7.74 14.88 30.35 86.89 101.17	2.80 6.50 12.50 25.50 73.00 85.00
- leylandii Castlewellan Gold. Growth and habit as above, but with golden-yellow foliage.	3L 5L 10L 25L 45L 70L	60/80 100/125 150/175 200/250 250/300 300/350	4.44 10.32 19.84 40.47 115.85 134.90	3.33 7.74 14.88 30.35 86.89 101.17	2.80 6.50 12.50 25.50 73.00 85.00
- leylandii Castlewellan Gold Spirals	30L 45L	150/175 200/250	113.31 143.96	85.00 108.00	-

Species	Form/	Height/			
	Pot Size	Girth	1-24	25-99	100+
x CUPRESSOCYPARIS					
- leylandii Excalibur Gold. Striking golden-yellow	3L	60/80	4.44	3.33	2.80
foliage in sprays. Good hedging conifer.	5L	100/125	10.32	7.74	6.50
	10L	150/175	19.84	14.88	12.50
	25L	200/250	45.23	33.92	28.50
	45L	250/300	115.85	86.89	73.00
	70L	300/350	134.90	101.17	85.00
CUPRESSUS					
- arizonica Fastigiata. Conical evergreen up to	10L	125/150	50.65	38.00	-
20m tall. Scaly blue foliage on densely packed	15L	150/175	65.32	49.00	-
branches. Yellow male strobii during late winter.	25L	175/200	77.31	58.00	-
Abundant rounded blue cones ripen to brown.	35L	200/250	99.98	75.00	_
- macrocarpa Goldcrest. Narrow upright habit up	10L	125/150	55.99	42.00	-
to 15m tall which spreads at the base with age.	35L	150/175	82.65	62.00	-
Bright yellow foliage in ascending sprays.	35L	175/200	109.31	82.00	_
Withstands pruning, making it ideal for topiary.					
,					
- sempervirens Pyramidalis. Italian Cypress. Very	20L	150/175	61.32	46.00	_
narrow columnar habit up to 30m tall. Dark green	25L	200/250	90.64	68.00	_
green foliage. Prickly green round cones ripen to	35L	250/300	117.30	88.00	_
green-brown. Protect from strong winds.	332	230/300	117.50	00.00	
g. con or own 1 rotectly our su ong winds.					
GINKGO					
- biloba. Maidenhair Tree. Deciduous tree up to	RB	10-12	99.98	74.99	63.00
25m tall. Distinctive fan shaped green leaves,	RB	12-14	155.53	116.64	98.00
which turn clear yellow in autumn. Fairly narrow	RB	14-16	199.96	149.97	126.00
and upright when young, broadening with age.	RB	16-18	222.18	166.64	140.00
Withstands air pollution. Survived as a species	RB	18-20	261.86	196.39	165.00
for over 160 million years.	RB	20-25	444.36	333.27	280.00
for over 100 million years.	KD	20-23	444.30	333.27	200.00
JUNIPERUS					
- communis Compressa. Slow growing, forming a	2L	20/30	7.86	5.89	4.95
compact column up to 1m tall. Small grey-green	7.5L	30/40	15.79	11.84	9.95
prickly foliage. Tolerates dry conditions.			20,,,		,,,,
F. T. Johnson 2010, and any contamons.					
- communis Green Carpet. Prostrate groundcover	2L	20/30	5.71	4.28	3.60
up to 25cm tall and 2m wide. Prickly green	5L	30/40	10.32	7.74	6.50
foliage. Small green berries turn blue-black.	JL	<i>30/</i> T 0	10.34	/•/ *	0.30

Species	Form/	Height/			
	Pot Size	Girth	1-24	25-99	100+
- communis Repanda. Virtually prostrate ground	2L	20/30	5.71	4.28	3.60
cover up to 50cm tall and 2m wide. Dark green	5L	30/40	10.32	7.74	6.50
foliage is bronze tinged in winter.	10L	60/80	19.04	14.28	12.00
- horizontalis Andorra Compact. Compact	2L	20/30	5.71	4.28	3.60
groundcover with bright greyish-green foliage	5L	30/40	10.32	7.74	6.50
which turns a deep plum-purple colour in autumn.	10L	60/80	19.04	14.28	12.00
Up to 30cm tall and 1.2m wide.					
- x pfitzeriana. Semi-ascending branches with	2L	20/30	5.71	4.28	3.60
drooping tips up to 1.5m tall and 1.8m wide.	5L	30/40	10.32	7.74	6.50
Green foliage is tinged with grey on the reverse.	10L	60/80	19.04	14.28	12.00
- x pfitzeriana Mint Julep. Spreading evergreen	2L	20/30	5.71	4.28	3.60
up to 1.2m tall and 1.8m wide. Arching branches	5L	30/40	10.32	7.74	6.50
of bright green foliage.	10L	60/80	19.04	14.28	12.00
- x pfitzeriana Old Gold. Dense horizontal growth	2L	30/40	5.71	4.28	3.60
up to 1m tall and 2m wide. Bright yellow foliage	10L	60/80	20.46	15.34	12.89
tinged bronze.	15L	80/100	27.99	21.00	-
- x pfitzeriana Sulphur Spray. Spreading	2L	30/40	5.71	4.28	3.60
evergreen with semi ascending branches up to	10L	60/80	20.46	15.34	12.89
2.5m tall and wide. Pale yellow foliage.	15L	80/100	27.99	21.00	-







Cupressus sempervirens pyramidalis

Sabina Tamariscifolia. Dense, horizontally tiered overlapping branches up to 1.5m tall and 2.5m wide. Bright deep green prickly foliage. 10L 100/125 29.36 22.02 18.50 - scopulorum Skyrocket. Narrow columnar evergreen up to 6m tall. Blue-grey foliage on vertically ascending branches. Ideal specimen plant as it requires no pruning. 45L 200/250 190.44 142.83 120.00 - squamata Blue Carpet. Prostrate habit with 2L 30/40 5.08 3.81 3.20	Species	Form/ Pot Size	Height/ Girth	1-24	25-99	100+
overlapping branches up to 1.5m tall and 2.5m wide. Bright deep green prickly foliage. 10L 60/80 20.46 15.34 12.89 - scopulorum Skyrocket. Narrow columnar evergreen up to 6m tall. Blue-grey foliage on vertically ascending branches. Ideal specimen plant as it requires no pruning. 10L 100/125 29.36 22.02 18.50 30L 155/175 93.63 70.22 59.00 45L 200/250 133.31 99.98 84.00 65L 250/300 285.66 214.25 180.00	JUNIPERUS cont'd					
- scopulorum Skyrocket. Narrow columnar evergreen up to 6m tall. Blue-grey foliage on vertically ascending branches. Ideal specimen plant as it requires no pruning. 10L 100/125 29.36 22.02 18.50 18.50 30L 150/175 93.63 70.22 59.00 133.31 99.98 84.00 30L 175/200 133.31 99.98 84.00 45L 200/250 190.44 142.83 120.00 65L 250/300 285.66 214.25 180.00	- sabina Tamariscifolia. Dense, horizontally tiered	2L	30/40	5.08	3.81	3.20
- scopulorum Skyrocket. Narrow columnar evergreen up to 6m tall. Blue-grey foliage on vertically ascending branches. Ideal specimen plant as it requires no pruning. 10L 100/125 29.36 22.02 18.50 18.50 30L 150/175 93.63 70.22 59.00 133.31 99.98 84.00 30L 175/200 133.31 99.98 84.00 45L 200/250 190.44 142.83 120.00 65L 250/300 285.66 214.25 180.00	overlapping branches up to 1.5m tall and 2.5m	10L	60/80	20.46	15.34	12.89
- scopulorum Skyrocket. Narrow columnar evergreen up to 6m tall. Blue-grey foliage on vertically ascending branches. Ideal specimen plant as it requires no pruning. 10L 100/125 29.36 22.02 18.50 18.50 30L 150/175 93.63 70.22 59.00 133.31 99.98 84.00 59.00 133.31 99.98 84.00 45L 200/250 190.44 142.83 120.00 65L 250/300 285.66 214.25 180.00						
evergreen up to 6m tall. Blue-grey foliage on vertically ascending branches. Ideal specimen plant as it requires no pruning. 18L 150/175 93.63 70.22 59.00 30L 175/200 133.31 99.98 84.00 45L 200/250 190.44 142.83 120.00 65L 250/300 285.66 214.25 180.00						
evergreen up to 6m tall. Blue-grey foliage on vertically ascending branches. Ideal specimen plant as it requires no pruning. 18L 150/175 93.63 70.22 59.00 30L 175/200 133.31 99.98 84.00 45L 200/250 190.44 142.83 120.00 65L 250/300 285.66 214.25 180.00	- scopulorum Skyrocket. Narrow columnar	10L	100/125	29.36	22.02	18.50
vertically ascending branches. Ideal specimen 30L 175/200 133.31 99.98 84.00 plant as it requires no pruning. 45L 200/250 190.44 142.83 120.00 65L 250/300 285.66 214.25 180.00	-	18L	150/175	93.63	70.22	59.00
plant as it requires no pruning. 45L 200/250 190.44 142.83 120.00 65L 250/300 285.66 214.25 180.00		30L	175/200	133.31	99.98	84.00
65L 250/300 285.66 214.25 180.00		45L	200/250	190.44	142.83	120.00
	1 1 5	65L	250/300			
- squamata Blue Carpet. Prostrate habit with 2L 30/40 5.08 3.81 3.20						
1	- squamata Blue Carpet. Prostrate habit with	2L	30/40	5.08	3.81	3.20
prickly bright blue-grey foliage. Up to 40cm tall 5L 10.32 7.74 6.50	-					
and 2m wide. 10L 60/80 20.46 15.34 12.89			60/80			
- squamata Blue Star. Slow growing evergreen up 2L 20/30 6.03 4.52 3.80	- squamata Blue Star. Slow growing evergreen up	2L	20/30	6.03	4.52	3.80
to 40cm tall and 1m wide. Silvery-blue foliage. 5L 30/40 10.87 8.15 6.85						
7.5L 23.01 17.26 14.50						
7102 20101 17120 11100				20.01	17,20	11.00
- squamata Holger. Semi-prostrate evergreen up to 3L 30/40 5.08 3.81 3.20	- squamata Holger. Semi-prostrate evergreen un to	3L	30/40	5.08	3.81	3.20
1.2m tall and wide. New growth emerges yellow				2.00	••••	0.20
before ageing to blue-grey.	8 9 7					
	egore ageing to state g. ey.					
- virginiana Grey Owl. Vigorous grower with semi- 2L 30/40 5.08 3.81 3.20	- virginiana Grev Owl. Vigorous grower with semi-	2L	30/40	5.08	3.81	3.20
ascending growth up to 2m tall and 3m wide. 5L 40/60 10.32 7.74 6.50						6.50
Blue-grey foliage. 10L 60/80 20.55 15.41 12.95						
2000 2000 1011 1210	Zine g. ey jeninge.	102	00.00	20.00	10.11	12.70
LARIX	LARIX					
- decidua. European or Common Larch. A fast BR 1+1 30/40 0.71 0.54 0.45		BR 1+1	30/40	0.71	0.54	0.45
growing deciduous conifer up to 15m tall. 2L 40/60 2.86 2.14 1.80		2L	40/60	2.86	2.14	1.80
Slender cone shaped crown broadens with age. 25L 175/200 32.53 24.40 20.50		25L	175/200		24.40	
Light green needles in clusters turn yellow in RB 210/250 60.31 45.23 38.00	-					
autumn. Branches droop with age. RB 250/300 76.18 57.13 48.00						
	annum = anne an ar e F age			70110		10100
- kaempferi . <i>Japanese Larch</i> . <i>A fast growing</i> BR 1+1 30/40 0.71 0.54 0.45	- kaempferi. Japanese Larch. A fast growing	BR 1+1	30/40	0.71	0.54	0.45
deciduous conifer up to 25m tall. Young shoots 2L 40/60 2.86 2.14 1.80						
are reddish brown. Needles are longer and darker 25L 175/200 32.53 24.40 20.50						
green than decidua, and turn yellow-orange RB 210/250 60.31 45.23 38.00						
shades in autumn. RB 250/300 76.18 57.13 48.00	, ,					
250,500 70,10 57,10 40,00		1.12		, 0.10	07.10	10.00

Species	Form/ Pot Size	Height/ Girth	1-24	25-99	100+
METASEQUOIA					
- glyptostroboides. Dawn Redwood. Fast	10L	200/250	57.13	42.85	36.00
growing deciduous conifer up to 30m tall. Forms	RB	250/300	119.03	89.27	75.00
a conical crown with a single straight leader.	RB	300/350	150.77	113.07	95.00
Pinnate feathery green leaves turn pink and yellow	RB	350/400	222.18	166.64	140.00
shades in autumn. Shaggy cinnamon brown bark.					
PICEA					
- abies. Norway Spruce. A fast growing	B 2+2	30/40	0.76	0.57	0.48
evergreen reaching 30m tall+, forming a natural					
conical shape. Short dark green pointed needles.					
Large cylindrical cones mature to a reddish-					
brown in autumn. Dislikes chalky soils.					
	1.51	60/00	(0.21	45.00	20.00
- glauca albertiana Conica. Slow growing dense	15L	60/80	60.31	45.23	38.00
evergreen forming a cone up to 2m tall and 1.2m	20L	90/120	107.92	80.94	68.00
wide. Deep green needle leaves.					
- omorika. Serbian Spruce. A fast growing	35L	175/200	111.09	83.32	70.00
evergreen forming a conical crown up to 20m tall.	45L	200/250	134.90	101.17	85.00
Branches droop down, curving up at the tips. The	70L	250/300	214.25	160.68	135.00
needle like foliage is blue-green above with two					
white stripes on the underside. Profuse brown					
cones hang down after flowering.					
- pungens Hoopsii. A beautiful slow-growing	15L	60/80	76.18	57.13	48.00
conical evergreen up to 3m tall. Prickly silvery-	20L	90/120	139.66	104.74	88.00
blue needles. Cones emerge green before turning	LUL	90/120	157.00	104.74	00.00
brown. Requires a lime free moist soil.					
PINUS					
- mugo Mughus. Dwarf Mountain Pine. A compact	2L	15/20	5.55	4.17	3.50
slow growing pine up to 2m tall and wide. Stiff	5L	30/40	13.49	10.12	8.50
dark green needles cover the upright branches.	10L	40/60	25.79	19.34	16.25
- nigra Austriaca. Austrian Pine. A vigorous	2L	40/60	3.06	2.30	1.93
evergreen, conical when young, developing into a	10L	80/100	22.61	16.96	14.25
broad headed, clear stemmed tree up to 25m tall.	RB	100/125	28.57	21.42	18.00
Dark green needles in pairs. Green cones mature	RB	125/150	44.44	33.33	28.00

Species	Form/ Pot Size	Height/ Girth	1-24	25-99	100+
PINUS cont'd	T OT SIZE	Gir tii	1 2 .		100
- nigra Austriaca cont'd					
to brown with age. Bark is grey and fissured, with	RB	150/175	85.70	64.27	54.00
silvery plates. Thrives in most soils and will	RB	175/200	134.90	101.17	85.00
withstand maritime and exposed conditions.	RB	200/250	174.57	130.93	110.00
Available RB up to 8m with prices on request.	RB	250/300	285.66	214.25	180.00
Transition up to oil with prices on request.	RD	230/300	203.00	214.23	100.00
- sylvestris. Scots Pine. Fast growing native	2L	40/60	3.06	2.30	1.93
evergreen up to 25m tall. Conical when young	10L	80/100	22.61	16.96	14.25
before spreading with age. Grey-green needles in	RB	100/125	28.57	21.42	18.00
	RB	125/150	44.44	33.33	28.00
pairs, with characteristic reddish young bark		150/175		64.27	
turning a fissured grey-brown with age. Pendulous	RB		85.70		54.00
grey-brown cones. Grows well in most locations.		175/200	139.66	104.74	88.00
Available RB up to 8m with prices on request.	RB	200/250	174.57	130.93	110.00
	RB	250/300	285.66	214.25	180.00
H. F C	21	40/60	2.06	2.20	1.02
- wallichiana. Syn. griffithi. Bhutan Pine. A broad	2L	40/60	3.06	2.30	1.93
headed evergreen reaching up to 20m tall. Grown	10L	80/100	22.61	16.96	14.25
for its long graceful drooping blue green-needles	25L	100/125	66.65	49.99	42.00
up to 20cm long. Cylindrical pale brown cones up	25L	125/150	107.92	80.94	68.00
to 25cm. Will retain its side branches when grown	45L	150/175	139.66	104.74	88.00
singularly. Dislikes shallow chalky soils.	90L	210/250	309.47	232.10	195.00
TAXODIUM					
- distichum. Swamp Cypress. A vigorous	15L	125/150	42.66	32.00	_
deciduous conifer forming a conical columnar	90L	250/300	133.30	100.00	_
shape up to 20m tall. Reddy-brown fibrous bark.) O E	230/300	100.00	100.00	
Light green feathery leaves turn orange-bronze					
shades in autumn. When grown by water, above					
ground buttress-like roots will emerge.					
Available RB up to 8m with prices on request					
Trumuste to ap to om with prices on request					
TAXUS					
- baccata. English Yew. Native evergreen	3L	30/40	4.44	3.33	2.80
which if left can go up to 15m tall. Dark green	3L	40/60	6.03	4.52	3.80
needle like leaves are arranged in two rows on	10L	60/80	19.44	14.58	12.25
the branches. Insignificant flowers are followed	RB	80/100	28.57	21.42	18.00
by red poisonous fruits. Will withstand dry chalky	RB	100/125	38.09	28.57	24.00
soils and heavy shade. Ideal for hedging.	RB	125/150	76.18	57.13	48.00
Available as topiary - prices on request	RB	150/175	114.26	85.70	72.00
Available as topially - prices on request	ΚD	130/1/3	117.20	03.70	/ 2.00

Species	Form/	Height/		•= ••	100
	Pot Size	Girth	1-24	25-99	100+
- baccata Fastigiata. Irish Yew. A slow growing	3L	30/40	5.48	4.11	3.45
8	3L 10L	60/80	28.57	21.42	3.45 18.00
columnar form ultimately reaching 12m tall. Dark	20L	80/100			10.00
green leaves on dense closely packed branches.			37.32	28.00	-
		175/200	111.97	84.00	-
- baccata Fastigiata Aureomarginata. Golden	10L	40/60	18.66	14.00	_
Irish Yew. Growth habit as fastigiata, while the	15L	60/80	26.13	19.60	_
green leaves have a yellow margin.	45L	80/100	86.78	65.10	_
green leaves have a yellow margin.	70L	125/150	107.31	80.50	-
	/UL	123/130	107.31	80.50	-
ТНИЈА					
- occidentalis Danica. Globular evergreen up to	2L	20/30	5.08	3.81	3.20
50cm tall. Dense mid-green foliage in flattened	5L	40/60	10.00	7.50	6.30
sprays which turn a bronze colour in winter.	10L	60/80	20.00	15.00	12.60
and the District of Charles and Charles an	2L	20/30	5.08	3.81	3.20
- occidentalis Rheingold. Slow growing evergreen	5L	40/60			6.30
forming a broadly oval or conical shape up to			10.00	7.50	
1.2m tall. Foliage is a rich golden-yellow which turns a coppery colour in winter.	10L	60/80	20.00	15.00	12.60
- occidentalis Smaragd. Syn. Emerald. A narrow	2L	30/40	5.08	3.81	3.20
conical evergreen reaching up to 2.5m tall. Rich	5L	40/60	13.89	10.41	8.75
green foliage throughout the year. Requires no	10L	80/100	28.57	21.42	18.00
pruning to maintain its shape.	20L	100/120	38.09	28.57	24.00
- ·	50L	200/250	155.53	116.64	98.00
	STATE OF	4.45.50	Mark Co.	E DIVERSION OF	





Gingko biloba

Species	Form/	Height/			
	Pot Size	Girth	1-24	25-99	100+
THUJA cont'd					
- orientalis Pyramidalis Aurea. A conical	35L	175/200	139.66	104.74	88.00
evergreen reaching up to 6m tall. Vertical sprays					
of bright yellow foliage which can turn a bronze					
hue in winter.					
- plicata Atrovirens. Fast growing evergreen up to	20L	125/150	50.78	38.09	32.00
10m+ tall if unchecked. Soft dark green glossy	25L	150/175	69.83	52.37	44.00
foliage. Will withstand repeat pruning making it an ideal hedging plant.	45L	200/225	139.66	104.74	88.00
Available up to 5m with prices on request					

Climbers



117

Species	Form/ Pot Size	Height/ Girth	1-24	25-99	100+
CLEMATIS					
- armandii. Vigorous evergreen climber with long	2L	60/80	13.49	10.12	8.50
leathery dark green leaves. Fragrant creamy-	10L C	125/150	23.81	17.85	15.00
white flowers in April-May. Best planted on a	15L F	125/150	57.13	42.85	36.00
sunny sheltered wall.					
- Hardy Hybrids in variety. Deciduous climbers	2L	60/80	9.52	7.14	6.00
flowering from May to September dependant on	10L C	120/150	23.81	17.85	15.00
varieties in a wide range of colours.	15L F	120/150	57.13	42.85	36.00
- montana. Vigorous deciduous climber reaching	2L	60/80	7.14	5.36	4.50
up to 10m tall, flowering May to June.	10L C	120/150	22.22	16.66	14.00
	25L F	120/150	57.13	42.85	36.00
m. alba. Syn. Grandiflora. Pure white flowers.					
m. Elizabeth. Slightly fragrant soft pink flowers.					
m. rubens. Clear rose pink flowers.					
m. Tetrarose. Deep pink flowers.					
- tangutica. Vigorous deciduous climber with	2L	60/80	11.90	8.93	7.50
hanging yellow lantern shaped flowers from July					
to October followed by decorative silky seed heads					
in autumn. Prune hard back each spring.					
FALLOPIA					
- baldschuanica. Russian Vine. Extremely fast	2L	60/80	7.14	5.36	4.50
growing deciduous twining climber. Panicles of	10L C	150/175	22.22	16.66	14.00
small white flowers in summer and early autumn.	15L F	150/175	57.13	42.85	36.00
HEDERA					
- algeriensis Gloire de Marengo.	2L	40/60	4.44	3.33	2.80
Syn. Canariensis Variegata. Self-clinging	10L C	150/175	19.84	14.88	12.50
evergreen. Large green and grey leaves	15L F	150/175	57.13	42.85	36.00
margined with creamy-white.					

Species	Form/ Height			100
	Pot Size Girth	1-24	25-99	100+
- colchica. Self-clinging evergreen with large	2L 40/60	4.44	3.33	2.80
leathery dark green leaves.	10L C 150/17		14.88	12.50
teumery durk green teuves.	10L C 130/17	19.04	14.00	12.30
- colchica Dentata Variegata. Self-clinging	2L 40/60	4.44	3.33	2.80
evergreen. Large bright green-grey leaves with	10L C 150/17		14.88	12.50
creamy-yellow margins ageing to creamy-white.	25L F 150/17	5 57.13	42.85	36.00
	-			
- colchica Paddys Pride. Syn. Sulphur Heart.	2L 40/60	4.44	3.33	2.80
Self-clinging evergreen with large green leaves	10L C 150/17	5 19.84	14.88	12.50
which are variegated with splashes of yellow.	25L F 150/17	5 57.13	42.85	36.00
- helix Glacier. Self-clinging evergreen, with	2L 40/60	4.44	3.33	2.80
small lobed leaves are silvery-grey with a	10L C 150/17	5 19.84	14.88	12.50
narrow white margin.	25L F 150/17	5 57.13	42.85	36.00
- helix Goldchild. Self-clinging evergreen, with	2L 40/60	4.44	3.33	2.80
small lobed green leaves with a broad golden	10L C 150/17	5 19.84	14.88	12.50
margin. Slower growing than Glacier.	25L F 150/17	5 57.13	42.85	36.00
- helix Goldheart. Self-clinging evergreen, with	2L 40/60		3.33	2.80
small bright green leaves with a central golden	10L C 150/17		14.88	12.50
blotch.	25L F 150/17	5 57.13	42.85	36.00
	27 40/60	200	2.1.1	1.00
- helix Green Ripple. Self-clinging evergreen,	2L 40/60		2.14	1.80
with small sharply lobed leaves with a	10L C 150/17	5 19.84	14.88	12.50
prominent central tooth and rippled margins.	-			
- helix Hibernica. Evergreen, with dark green	0.5L 30/40	1.56	1.17	0.98
leaves usually five lobed, similar to but larger	2L 40/60		1.52	1.28
than helix. Used as groundcover in sun or shade.	5L 80/100		8.93	7.50
	10L C 150/17		13.69	11.50
		- 5120	-2.02	
- helix Sagittifolia. Arrow shaped dark green	2L 40/60	3.57	2.68	2.25
leaves with a long central lobe.	10L C 150/17	5 23.01	17.26	14.50
3				

Species	Form/ Pot Size	Height/ Girth	1-24	25-99	100+
HYDRANGEA					
- anomala subsp. petiolaris. Climbing Hydrangea. Self-clinging deciduous climber. Ovate green leaves turn yellow in autumn. Stems have a cinnamon-brown coloured bark which peels with age. White lacecap-style flowers from June. Ideal for a shady north wall.	2L 5L 10L C	40/60 100/120	7.86 11.90 28.57	5.89 8.93 21.42	4.95 7.50 18.00
JASMINUM					
- officinale. Fast growing deciduous twining climber with small green leaves. White fragrant flowers from June to August are followed by black fruit. Prefers a warm sheltered wall.	2L 10L C 15L F	60/80 150/175 150/175	8.73 22.22 57.13	6.55 16.66 42.85	5.50 14.00 36.00
- nudiflorum. Go to Trees & Shrubs section.					
LONICERA					
- brownii Dropmore Scarlet. Deciduous climber with blue-green leaves. Scarlet flowers from July to September followed by small red berries.	2L 10L C	60/80 150/175	6.03 19.84	4.52 14.88	3.80 12.50
- heckrottii Gold Flame. Deciduous climber with blue-green leaves. Scented pink flushed yellow flowers from June to August followed by small red berries.	2L 10L C	60/80 150/175	6.03 19.84	4.52 14.88	3.80 12.50
- japonica Halliana. Vigorous semi-evergreen climber with dark green leaves. Fragrant white flowers, ageing to yellow, from June to August followed by small red berries.	2L 10L C	60/80 150/175	6.03 19.84	4.52 14.88	3.80 12.50
- japonica Halls Prolific. Vigorous semi- evergreen climber with dark green leaves. Fragrant white flowers, ageing to yellow from May to September followed by purple-black berries.	2L 10L C	60/80 150/175	6.03 19.84	4.52 14.88	3.80 12.50

Species		Height/	1.04	27.00	400.
	Pot Size	Girth	1-24	25-99	100+
- periclymenum. The Native Honeysuckle or Wild Woodbine. Deciduous climber with green leaves.	2L 10L C	60/80 150/175	6.03 19.84	4.52 14.88	3.80 12.50
Fragrant cream flowers, flushed purple on the outside, are followed by red berries.					
- periclymenum Belgica. Early Dutch Honeysuckle.	2L	60/80	6.03	4.52	3.80
Deciduous climber covered with yellow flowers	10L C	150/175	19.84	14.88	12.50
flushed red on the outside, from May to June,	15L F	150/175	57.13	42.85	36.00
followed by bright red berries.					
- periclymenum Graham Thomas Deciduous	2L	60/80	6.03	4.52	3.80
climber with oval mid-green leaves. White	10L C	150/175	19.84	14.88	12.50
flowers age to yellow from July to September followed by bright red berries.					
- periclymenum Serotina Late Dutch Honeysuckle.	2L	60/80	6.03	4.52	3.80
Deciduous climber with mid green leaves. White	10L C	150/175	19.84	14.88	12.50
flowers are flushed red-purple on the outside	15L F	150/175	57.13	42.85	36.00
from July to October followed by bright red fruits.					







Trachelospermum jasminoides

Species	Form/ Pot Size	Height/ Girth	1-24	25-99	100+
PARTHENOCISSUS					
- henryana. Deciduous self clinging vine. Three or five lobed bronzy-green leaves with prominent	2L 10L C	60/80 125/150	8.73 23.01	6.55 17.26	5.50 14.50
silver veins, turning red shades in autumn.					
- quinquefolia. Virginia Creeper. A vigorous	2L	60/80	7.62	5.71	4.80
deciduous self clinging vine. Three or five lobed	5L	80/100	11.90	8.93	7.50
deciduous green leaves turn bright red-orange shades in autumn.	10L C	150/175	22.22	16.66	14.00
- tricuspidata Veitchii. Boston Ivy. Less vigorous	2L	60/80	7.62	5.71	4.80
than above, this deciduous climber has smaller	10L C	125/150	22.22	16.66	14.00
glossy bright green three lobed leaves which					
turn brilliant red-purple shades in autumn.					
PASSIFLORA					
- caerulea. Blue Passion Flower. Deciduous or	2L	20/30	13.49	10.12	8.50
semi-evergreen, self clinging by tendrils. Large	10L C	120/150	28.57	21.42	18.00
intricate flowers, blue at the tips, white in the	102 0	120,100	2010.		10.00
middle, and purple at the base. In warmer					
areas, large ovoid orange fruit are produced.					
SOLANUM					
- crispum Glasnevin. Vigorous semi-evergreen	3L	60/80	8.73	6.55	5.50
climber with small dark green leaves. Scented	10L C	150/175	22.22	16.66	14.00
purple-blue, yellow-eyed flowers from June to					
September followed by small yellow-white fruits.					
TRACHELOSPERMUM					
- jasminoides. Evergreen climber with small	3L	60/80	13.49	10.12	8.50
dark green leaves. Highly fragrant pure white	10L C	150/175	28.57	21.42	18.00
flowers from June to September. Best grown in					
a warm protected location.					

Species	Form/ Pot Size	Height/ Girth	1-24	25-99	100+
VITIS					
- coignetiae. Fast growing deciduous vine with	2L	60/80	13.49	10.12	8.50
large heart shaped shallow lobed leaves. Brown underneath, they turn crimson-red shades in autumn. Small purple-grey grapes.	10L C	120/150	28.57	21.42	18.00
- vinifera Purpurea. Deciduous woody climber	2L	60/80	13.49	10.12	8.50
with purple lobed leaves which turn purply-red in autumn. Unpalatable grapes produced.	10L C	120/150	28.57	21.42	18.00
WISTERIA					
- floribunda. Vigorous deciduous climber with	2L	60/80	13.49	10.12	8.50
pinnate green leaves, turning yellow in autumn. Blue fragrant pea-like flowers are carried in long pendant racemes in May-June as leaves open.	10L C	125/150	28.57	21.42	18.00
- sinensis. Vigorous deciduous climber with pinnate green leaves, turning yellow in autumn. Racemes of lilac blue flowers in June. Stems twine in an	2L 10L C	60/80 125/150	13.49 28.57	10.12 21.42	8.50 18.00
anti-clockwise direction. - sinensis Alba. As above, with white flowers.		60/80	13.49	10.12	8.50
	10L C	125/150	28.57	21.42	18.00

Bamboos

This page is deliberately blank




125

Species	Form/ Pot Size	Height/ Girth	1-24	25-99	100+
FARGESIA					
- murielae. Syn. Arundinaria murieliae. Clump	3L		13.49	10.12	8.50
forming up to 4m tall. Arching bright green canes	10L		30.95	23.21	19.50
age to dull yellow. Narrow soft green leaves.					
nge to anni yene mesani en seji gi een tearesi					
- murielae Simba. Syn. Arundinaria murieliae	3L		13.49	10.12	8.50
Simba. Clump forming up to 2m tall. Similar to	10L		30.95	23.21	19.50
murieliae in habit but less vigorous.	102		00.50	20121	27.00
maretae in mon our tess vigorous.					
- nitida. Syn. Sinarundinaria nitida. Clump forming	3L		13.49	10.12	8.50
up to 3m tall. Upright purple flushed canes arch	10L		30.95	23.21	19.50
at the tips. Narrow delicate green foliage.	TOL		30.73	25.21	17.50
ai ine ups. Ivairon aeneane green jouage.					
PHYLLOSTACHYS					
- aurea. Clump forming up to 5m tall. New canes	18L	200/250	76.18	57.13	48.00
emerge bright green before ageing to pale yellow,	30L	250/300	101.57	76.18	64.00
deep dull yellow in sun.	50L	300/350	114.26	85.70	72.00
ucep uni yenow in sun.		300/330	117,20	03.70	72.00
- aureosulcata 'Aureocaulis'. Clump forming up	20L	200/250	85.70	64.27	54.00
to 6m tall. Canes are bright yellow, which in full	20L	200/230	03.70	07.27	34.00
sun take on an burnt orange colour.					
sun take on an ourni orange colour.					
- bissettii. Vigorous, clump forming up to 8m tall.	15L	150/180	69.83	52.37	44.00
The 50mm thick canes start off green, lightening				64.27	
	20L	200/250	85.70	04.27	54.00
in colour as they age. Plant in a contained area.					
niana Chump forming up to 5m tall Canas amanga	20L	200/250	85.70	64.27	5 4.00
- nigra. Clump forming up to 5m tall. Canes emerge	30L	250/300	117.44	88.08	54.00 74.00
green, ageing to dark brown then black, arching					
with age. Plant in a contained area.	50L	300/350	146.00	109.50	92.00
PLEIOBLASTUS					
- variegatus. Syn. Arundinaria variegatus. Low	2L		11.03	8.27	6.95
growing forming thickets of pale green canes up	4L		11.03	0.47	0.73
to 1m tall. Green leaves are variegated with a					
_					
creamy-white stripe.					
- viridistriatus. Syn. Arundinaria auricoma. Clump	2L		11.03	8.27	6.95
forming up to 1m tall. Purple tinged canes. Leaves	2L 10L		22.22	6.27 16.66	0.95 14.00
are variegated yellow and green. Best in full sun.	IUL		<i>LL</i> , <i>LL</i>	10.00	14.00
are variegaiea yeilow ana green. Desi in juli sun.					

Species	Form/	Height/			
	Pot Size	Girth	1-24	25-99	100+
PSEUDOSASA					
 japonica. Syn. Bambusa metake. Fast growing up to 6m tall. Large dark green glossy leaves up to 25cm long. Best planted in a contained area. Tolerant of shade and some wind. 		180/210	44.44	33.33	28.00
SASA					
- veitchii. Spreading, forming clumps up to 1.2m tall. The edges of the lance shaped, dark green leaves 'wither' to a light brown in late summer, giving a variegated effect around the leaf margin.	3L	20/30	13.49	10.12	8.50

Perennials

This page is deliberately blank



129

Species	Form/ Pot Size	Height/ Girth	1-24	25-99	100+
ACHILLEA					
- in Variety.	2L		4.76	3.57	3.00
ACORUS					
- gramineus Ogon	2L		4.76	3.57	3.00
	5L		10.32	7.74	6.50
AGAPANTHUS					
- africanus.	2L		5.40	4.05	3.40
	5L		11.90	8.93	7.50
- Headbourne hybrids.	2L		5.40	4.05	3.40
	5L		11.90	8.93	7.50
- umbellatus.	2L		5.40	4.05	3.40
- umbenatus.	5L		11.90	8.93	7.50
	3L		11.70	0.75	7.50
AJUGA					
- reptans Atropurpurea	2L		4.44	3.33	2.80
- reptans Braunherz.	2L		4.44	3.33	2.80
- reptans Burgundy Glow.	2L		4.44	3.33	2.80
ALCHEMILLA					
- mollis.	2L		3.81	2.86	2.40
	5L		9.52	7.14	6.00
ANEMONE					
- x hybrida Honorine Jobert.	2L		4.76	3.57	3.00
- x hybrida Prinz Heinrich.	2L		4.76	3.57	3.00
- x hybrida Queen Charlotte.	2L		4.76	3.57	3.00
- x hybrida Richard Ahrens.	2L		4.76	3.57	3.00
- x hybrida September Charm.	2L		4.76	3.57	3.00
- x hybrida Whirlwind.	2L		4.76	3.57	3.00

Species	Form/ Height/ Pot Size Girth	1-24	25-99	100+
- sylvestris.	2L	4.76	3.57	3.00
ARTEMISIA				
- Powis Castle.	2L	4.44	3.33	2.80
	5L	10.32	7.74	6.50
ASTILBE				
- in Variety.	2L	5.08	3.81	3.20
BERGENIA				
- cordifolia.	2L	3.17	2.38	2.00
	5L	10.32	7.74	6.50
- cordifolia Rotblum.	2L	3.17	2.38	2.00
- silberlicht.	2L	5.08	3.81	3.20
SHOULDER.	5L	11.03	8.27	6.95
CROCOSMIA				
- George Davison.	2L	4.76	3.57	3.00
- Lucifer.	2L	4.76	3.57	3.00
ECHINACEA				
- purpurea.	2L	4.76	3.57	3.00
- purpurea Magnus.	2L	4.76	3.57	3.00
- purpurea White Swan.	2L	4.76	3.57	3.00
ECHINOPS				
- ritro.	2L	4.76	3.57	3.00
EUPHORBIA				
- amygdaloides Purpurea.	2L	4.76	3.57	3.00
	5L	10.32	7.74	6.50
- griffithii Fireglow.	2L	4.76	3.57	3.00

Species	Form/	Height/			
	Pot Size	Girth	1-24	25-99	100+
EUPHORBIA cont'd					
- x martini Ascot Rainbow.	2L		4.76	3.57	3.00
- robbiae.	2L		4.76	3.57	3.00
	5L		10.71	8.03	6.75
- wulfenii.	2L		4.76	3.57	3.00
	5L		10.71	8.03	6.75
	10L		19.84	14.88	12.50
GERANIUM					
- endressii Wargrave Pink.	2L		4.76	3.57	3.00
- endressir wargrave rink.	5L		10.32	7.74	6.50
	JL		10.32	7.74	0.30
- Johnson's Blue.	2L		4.76	3.57	3.00
- Johnson & Diuc.	5L		10.32	7.74	6.50
	JE		10.52	7.74	0.30
- macrorrhizum.	2L		4.76	3.57	3.00
maci on means			1170	0.07	2.00
- sanguineum	2L		4.76	3.57	3.00
, and the second	-				
- sanguineum Album	2L		4.76	3.57	3.00
GUNNERA					
- manicata.	3L		10.32	7.74	6.50
	5L		18.25	13.69	11.50
	10L		26.19	19.64	16.50
HELENIUM					
- Moerheim Beauty.	2L		4.76	3.57	3.00
HELLEBORUS					
- corsicus. Syn. argutifolius.	2L		4.76	3.57	3.00
- foetidus.	2L		4.76	3.57	3.00
.•	21		5 00	3.01	2.20
- niger.	2L		5.08	3.81	3.20
outoutalia	21		E 71	4 20	2 (0
- orientalis.	2L		5.71	4.28	3.60

Species	Form/ Height/			
	Pot Size Girth	1-24	25-99	100+
HEMEROCALLIS				
- Crimson Pirate.	2L	4.76	3.57	3.00
- Pink Damask	2L	4.76	3.57	3.00
- Sammy Russell.	2L	4.76	3.57	3.00
- Stella de Oro.	2L	4.76	3.57	3.00
HEUCHERA				
- Chocolate Ruffles.	2L	4.76	3.57	3.00
	5L	10.71	8.03	6.75
- Electric Lime.	2L	4.76	3.57	3.00
- Marmalade.	2L	4.76	3.57	3.00
	5L	10.71	8.03	6.75
	10L	18.25	13.69	11.50
- Obsidian.	2L	4.76	3.57	3.00
- Palace Purple.	2L	4.44	3.33	2.80
	5L	9.92	7.44	6.25
	10L	16.66	12.50	10.50
- Plum Pudding.	2L	4.76	3.57	3.00
	W 100 100 100 100 100 100 100 100 100 10	MAN THE	100	





Echinacea purpurea

Kniphofia Royal Standard

Species	Form/ Height/ Pot Size Girth	1-24	25-99	100+	Species
HEUCHERA cont'd	Tot Size Girtii	1-24	23-99	100+	·
- Ruby Bells.	2L	4.76	3.57	3.00	- Royal Standard.
- Shanghai.	2L	4.76	3.57	3.00	- Traffic Lights.
S	5L	10.71	8.03	6.75	J
					LIGULARIA
- Southern Comfort.	2L	4.76	3.57	3.00	- Desdemona.
	5L	10.71	8.03	6.75	- stenocephala The Ro
HEUCHERELLA					- stenocephala The Re
- Solar Power.	2L	4.76	3.57	3.00	LIRIOPE
					- muscari 'Big Blue'.
- Sweet Tea.	2L	4.76	3.57	3.00	
	5L	10.71	8.03	6.75	LOBELIA
- Stoplight.	2L	4.76	3.57	3.00	- Queen Victoria.
- Stopngnt.	5L	10.71	8.03	6.75	- Queen victoria.
		10.71	0.00	0176	NEPETA
- Tapestry.	2L	4.76	3.57	3.00	- x faassenii.
• •	5L	10.71	8.03	6.75	
HOSTA					- Six Hills Giant.
- in Variety.	2L	5.08	3.81	3.20	
J	5L	11.90	8.93	7.50	- Walkers Low.
HOUTTUYNIA					OPHIOPOGON
- cordata Chameleon	2L	5.08	3.81	3.20	- planiscapus Nigresco
IRIS					
- foetidissima.	2L	5.08	3.81	3.20	PERSICARIA
lagrigate	2L	4.76	3.57	2.00	- affinis Donald Lown
- laevigata.		4./0	3.37	3.00	
- pseudacorus.	2L	4.76	3.57	3.00	- affinis Darjeeling Re
KNIPHOFIA					- bistorta Superba.
		476	2 55	2.00	
- caulescens.	<u>2</u> L	4.76	3.57	3.00	PULMONARIA

Species	Form/ Pot Size	Height/ Girth	1-24	25-99	100+
- Royal Standard.	2L		4.76	3.57	3.00
- Traffic Lights.	2L		4.76	3.57	3.00
LIGULARIA					
- Desdemona.	2L		5.40	4.05	3.40
- stenocephala The Rocket.	2L		5.40	4.05	3.40
LIRIOPE					
- muscari 'Big Blue'.	2L		4.76	3.57	3.00
	5L		10.71	8.03	6.75
LOBELIA					
- Queen Victoria.	2L		4.76	3.57	3.00
NEPETA					
- x faassenii.	2L		4.44	3.33	2.80
- Six Hills Giant.	2L		4.44	3.33	2.80
	5L		9.92	7.44	6.25
- Walkers Low.	2L		4.44	3.33	2.80
OPHIOPOGON					
- planiscapus Nigrescens.	2L		6.03	4.52	3.80
	5L		11.90	8.93	7.50
PERSICARIA					
- affinis Donald Lowndes.	2L		4.76	3.57	3.00
	5L		10.32	7.74	6.50
- affinis Darjeeling Red.	2L		4.76	3.57	3.00
- bistorta Superba.	2L		4.76	3.57	3.00
PULMONARIA					
- Blue Ensign.	2L		4.76	3.57	3.00

134 Fax: 01704 225891 sales@jajones.co.uk Tel: 01704 228235

Species	Form/ Pot Size	Height/ Girth	1-24	25-99	100+
PULMONARIA cont'd					
- Opal.	2L		4.76	3.57	3.00
- Trevi Fountain.	2L		4.76	3.57	3.00
RUDBECKIA					
- fulgida Goldsturm.	2L		4.76	3.57	3.00
SALVIA					
- nemorosa Caradonna	2L		4.76	3.57	3.00
- nemorosa East Friesland.	2L		4.76	3.57	3.00
	5L		10.32	7.74	6.50
SEDUM					
- spectabile Autumn Joy.	2L		4.76	3.57	3.00
- spectabile Brilliant.	2L		4.76	3.57	3.00
STACHYS					
- byzantina.	2L		4.76	3.57	3.00
TIARELLA					
- cordifolia.	2L		4.76	3.57	3.00
VERBENA					
- bonariensis.	2L		4.76	3.57	3.00
ZANTEDESCHIA					
- aethiopica.	2L		10.32	7.74	6.50

Grasses



137

Species	Form/ Height/			
	Pot Size Girth	1-24	25-99	100+
ANEMANTHELE				
- lessoniana. Syn. Stipa arundinacea.	2L	4.76	3.57	3.00
	10L	19.84	14.88	12.50
BRIZA				
- media.	2L	5.08	3.81	3.20
CALAMAGROSTIS				
- x acutiflora Karl Foerster.	2L	4.76	3.57	3.00
	5L	10.32	7.74	6.50
	10L	19.84	14.88	12.50
CAREX				
- comans Bronze.	2L	4.76	3.57	3.00
	5L	10.32	7.74	6.50
- buchananii Red Rooster.	2L	4.76	3.57	3.00
	5L	10.32	7.74	6.50
	10L	19.84	14.88	12.50
- elata Aurea.	2L	4.76	3.57	3.00
	5L	10.32	7.74	6.50
- oshimensis Evergold.	2L	4.76	3.57	3.00
	5L	10.32	7.74	6.50
	10L	17.85	13.39	11.25
- pendula.	2L	4.76	3.57	3.00
- testacea Prairie Fire.	2L	4.76	3.57	3.00
CORTADERIA				
- selloana.	3L	5.16	3.87	3.25
- schoana.	5L	10.32	7.74	6.50
	10L	19.84	14.88	12.50
	TOL	17.04	14.00	12.50
- selloana Pumila.	3L	5.55	4.17	3.50
Senoull I unite.	10L	19.84	14.88	12.50
	101	17.04	17.00	12.50

138 Fax: 01704 225891 sales@jajones.co.uk Tel: 01704 228235 Fax: 01704 225891 sales@jajones.co.uk Tel: 01704 228235

Species	Form/ Heig	ht/		
	Pot Size Gir	th 1-24	25-99	100+
PENNISETUM				
- alopecuroides.	2L	4.76	3.57	3.00
	5L	10.32	7.74	6.50
STIPA				
- arundinacea.	2L	4.76	3.57	3.00
- calamagrostis.	2L	4.76	3.57	3.00
- gigantea.	2L	5.55	4.17	3.50
	5L	10.71	8.03	6.75
	10L	19.84	14.88	12.50
- tenuissima.	2L	4.76	3.57	3.00
- tenuissima Pony Tails.	2L	4.76	3.57	3.00
	5L	10.32	7.74	6.50
	10L	18.25	13.69	11.50
UNCINIA				
- rubra.	2L	5.55	4.17	3.50

Ferns



Species	Form/ Pot Size	Height/	1-24	25-99	100+
ASPLENIUM	T OT SIZE	Girtii	1 21	23 77	100.
- scolopendrium	2L		5.08	3.81	3.20
•	5L		14.20	10.65	8.95
ATHYRIUM					
- filix-femina.	2L		5.08	3.81	3.20
	5L		14.20	10.65	8.95
- niponicum Metallicum	2L		5.08	3.81	3.20
BLECHNUM					
- spicant.	2L		5.08	3.81	3.20
spream.	ZL		3.00	5.01	3.20
CYRTOMIUM					
- fortunei.	2L		5.08	3.81	3.20
DICKSONIA					
- antarctica.			prices an	ıd sizes oı	n request
DDVODTEDIC					
DRYOPTERIS - erythrosora.	2L		5.08	3.81	3.20
- crythrosora.			3.00	3.01	3.20
- filix-mas.	2L		5.08	3.81	3.20
	5L		14.20	10.65	8.95
	10L		21.42	16.07	13.50
- wallichiana.	2L		5.08	3.81	3.20
MATTEUCCIA					
- struthiopteris.	2L		5.08	3.81	3.20
	5L		14.20	10.65	8.95
POLYSTICHUM					
- aculeatum.	2L		5.08	3.81	3.20
- acarcatum			3.00	3.01	3.20
- polyblepharum.	2L		5.08	3.81	3.20
* v · · · * · · ·			2.00		
- setiferum Proliferum	2L		5.08	3.81	3.20
	5L		14.20	10.65	8.95

Trees for Street & Avenue Planting	144	
Trees and Shrubs for Coastal Locations	144	
Trees noted for Autumn Colour	145	
Trees and Shrubs noted for Winter Colour	145	
Plants to attract Bees and Butterflies	146	
Deer and Rabbit Resistant Plants	146	
Plants tolerant of Damp Soils	147	
Plants tolerant of Acid soils	148	
Plants tolerant of Alkaline Soils	149	

142 Fax: 01704 225891 sales@jajones.co.uk Tel: 01704 228235

Trees for Street and Avenue Planting

ACER campestre Elsrijk MALUS cvs.

ACER platanoides cvs. PLATANUS acerifolia

ACER pseudoplatanus cvs. PRUNUS cvs

ACER rubrum cvs. PYRUS call. Chanticleer

AESCULUS hippo. Baumannii QUERCUS robur Fastigiata Koster

ALNUS cvs. (in moist soils) SORBUS cvs.

CARPINUS betulus cvs. TILIA cordata Greenspire

CORYLUS colurna TILIA euchlora FAGUS Dawyck cvs. ULMUS cvs.

Trees and Shrubs for Coastal Locations

ACER pseudoplatanus

CASTANEA sativa

CHOISYA ternata

CORDYLINE australis &cvs

COTONEASTER cvs.

CRATAEGUS

ELAEAGNUS ebbingei

LAVANDULA

LAVATERA

LONICERA

OLEARIA

PHLOMIS

PHORMIUM

PINUS nigra Maritima

ELAEAGNUS pungens cvs

EUCALYPTUS

ESCALLONIA

FUCHSIA cvs

GENISTA hispanica

GRISELINIA littoralis

PINUS mugo cvs

PITTOSPORUM

POPULUS

PRUNUS spinosa

PYRACANTHA

QUERCUS cerris

HEBE QUERCUS
HIPPOPHAE rhamnoides QUERCUS
HYDRANGEA cvs. ROSA

ILEX SORBUS int. Brouwers

JUNIPERUS ROSMARINUS
LAURUS SALIX cvs.

Plants for Specific Requirements

 $\underline{Trees\ and\ Shrubs\ for\ Coastal\ Locations\ cont'd...}$

SANTOLINA
ULEX
SASA
ULMUS
SENECIO
VIBURNUM
SPIRAEA
TAMARIX

Trees noted for Autumn Colour

ACER campestre & cvs. LARIX

ACER platanoides & cvs. LIQUIDAMBAR cvs.

ACER rubrum cvs. MALUS cvs.

AMELANCHIER METASEQUOIA glyptostroboides

BETULA spp. & cvs. PRUNUS cvs.

CARPINUS QUERCUS spp. & cvs.

CRATAEGUS cvs. RHUS cvs.

FAGUS cvs.

GINKGO biloba

SORBUS spp. & cvs.

TAXODIUM distichum

Trees and Shrubs noted for Winter Colour

ACER rufinerve MAHONIA
ACER palmatum Senkaki PLATANUS

BETULA cvs. PRUNUS Amber Beauty
CORNUS alba & cvs. PRUNUS serrula Tibetica

CORNUS mas RUBUS

CORNUS stol. Flaviramea

DAPHNE odora Aureomarginata

EUCALYPTUS

GARRYA

HAMAMELIS

SALIX alba Vitellina

SARCOCOCCA evs

TILIA plat. Rubra

VIBURNUM tinus

VIBURNUM davidii

145

KERRIA

Plants to attract Bees & Butterflies ABELIA HYDRANGEA ACHILLEA KNIPHOFIA KOLKWITZIA **AGAPANTHUS BERBERIS** LAVANDULA **BUDDLEJA** LIGUSTRUM **CARYOPTERIS RUBUS CEANOTHUS** RUDBECKIA **CHOISYA** SALVIA **SAMBUCUS CRATAEGUS SEDUM DIGITALIS ECHINACEA SOLIDAGO ECHINOPS SYRINGA ESCALLONIA THYMUS HEBE** VERBENA HEMEROCALLIS WEIGELA

Deer and Rabbit Resistant Plants

AUCUBA japonica FATSIA japonica
AZALEA HIPPOPHAE
BERBERIS HYPERICUM
BUXUS sempervirens ILEX

CEANOTHUS JASMINUM
CHAENOMELES LIGUSTRUM
CHOISYA ternata MAHONIA

CORTADERIA PERNETTYA mucronata

DAPHNE mezereum

DIGITALIS spp. & cvs.

ECHINOPS

ELAEAGNUS pungens Maculata

PHILADEPHUS

PHORMIUM

PIERIS japonica

POTENTILLA

Plants for Specific Requirements

Deer and Rabbit Resistant Plants cont'd...

	•
PRUNUS laurocerasus	TAXUS baccata
RHODODENDRON	ULEX europaeus
ROBINIA	VIBURNUM opulus
RUSCUS aculeatus	VIBURNUM tinus
SAMBUCUS nigra	VINCA minor
SKIMMIA japonica	YUCCA

Plants tolerant of Damp Soils	
	1
ACORUS	IRIS pseudoacorus
ALNUS glutinosa	LIGULARIA
AMELANCHIER	METASEQUOIA glyptostroboides
ASTILBE evs.	POPULUS
BETULA nigra	PRUNUS padus
BETULA pendula	PRUNUS spinosa
BETULA pubescens	RHAMNUS
CALTHA	SALIX cvs.
CORNUS alba & cvs.	SAMBUCUS
CORNUS stolonifera	SORBUS aucuparia
CRATAEGUS oxycantha	TAXODIUM
GUNNERA	VIBURNUM opulus
НІРРОРНАЕ	

147

Plants tolerant of Acid Soils LIGUSTRUM **ALNUS AMELANCHIER** LIQUIDAMBAR **AZALEA** LONICERA **BERBERIS** MAGNOLIA **BETULA** PERNETTYA **CALLUNA PICEA PIERIS CAMELLIA PINUS CASTANEA** POPULUS alba **CISTUS** COTONEASTER POPULUS tremula **CRATAEGUS** QUERCUS cerris DICKSONIA QUERCUS robur **ERICA** RHODODENDRON **FAGUS ROBINIA GUALTHERIA** ROSA spinosissima **GENISTA** SALIX caprea SALIX repens **GLEDITSIA** SAMBUCUS **HAMAMELIS ILEX** SKIMMIA **JUNIPERUS** SORBUS aria KERRIA SORBUS intermedia

LARIX

148

Plants for Specific Requirements

Plants tolerant of Alkaline Soils			
ACER campestre	LAURUS		
ACER platanoides	LIGUSTRUM		
ACER pseudoplatanus	LONICERA		
AESCULUS	MAHONIA aquifolium		
AUCUBA	MALUS		
BERBERIS	OLEARIA		
BETULA papyrifera	PINUS sylvestris		
BETULA pendula	POPULUS alba		
BETULA pubescens	POTENTILLA fruticosa & cvs.		
BUDDLEJA	PRUNUS		
BUXUS	QUERCUS cerris		
CARPINUS	QUERCUS robur		
CEANOTHUS	ROSMARINUS		
CISTUS	RUBUS		
COTONEASTER	SAMBUCUS		
CRATAEGUS monogyna	SARCOCOCCA		
CRATAEGUS oxycantha	SENECIO		
DEUTZIA	SPIRAEA japonica & cvs.		
EUONYMUS	SYMPHORICARPOS		
FAGUS	SYRINGA		
FORSYTHIA	TAXUS baccata		
FUCHSIA	VIBURNUM opulus		
HEBE	VINCA		
HYPERICUM	WEIGELA		
ILEX	YUCCA		

149

Fax: 01704 225891 sales@jajones.co.uk Tel: 01704 228235 Fax: 01704 225891 sales@jajones.co.uk Tel: 01704 228235

JUNIPERUS

Planting Centres & Densities

How many shrubs are required? To answer this question, follow these simple steps. Firstly, determine the planting centres (that is, how far apart the shrubs will need to be planted) using the table below, by giving some thought to what the approximate spread of the shrub will be after say, 10 years. Remember to reduce the spread by 10% if the plants are for the cooler northern areas of Britain. The following will act as a useful guide when considering shrubs in pots no greater than 3 litres:

Spread of Plant		For Garden Schemes		For Landscape Schemes		For Difficult Locations
0.5m	=	400mm	_	400mm	-	300mm
0.6m	=	500mm	-	500mm	-	400mm
0.7m	=	500mm	-	500mm	-	500mm
0.8m	=	600mm	-	500mm	-	500mm
0.9m	=	700mm	-	600mm	-	600mm
1.0m	=	800mm	-	600mm	-	600mm
1.2m	=	1100mm	-	600mm	-	600mm
1.3m	=	1200mm	-	700mm	-	600mm
1.4m	=	1200mm	-	700mm	-	600mm
1.5m	=	1300mm	-	700mm	-	600mm
1.6m - 2.0m	=	1300mm	-	800mm	-	700mm

Having worked out the planting centres, it is now possible to determine the planting densities, that is, the actual number of plants required per square metre (m²), by using a second table provided below:

Centres		Number of	Centres		Number of
		Plants			Plants
350mm	=	$8.16 / m^{2*}$	800mm	=	$1.56 / m^2$
400mm	=	$6.25 / m^2$	1100mm	=	$0.83 / m^2$
500mm	=	$4.00 / m^2$	1200mm	=	$0.69 / m^2$
600mm	=	$2.78 / m^2$	1300mm	=	$0.59 / m^2$
700mm	=	$2.04 / m^2$	1500mm	=	$0.44 / m^2$

For example, if a plant with a **spread of 0.8m** is to be used within a **landscape scheme**, the **centres should be at 500mm** & the **density 4 plants**/ **m**². Thus, a scheme with a 10m2 shrub bed will require a total of 40 plants.

Terms & Conditions

Price

Prices quoted are ex-nursery and exclude packing unless otherwise agreed. Prices exclude VAT. Plants will be invoiced at the prices ruling at the time of despatch. Transport is chargeable at a minimum of £65. Telephone orders must be confirmed in writing within three days. The Company reserves the right to adjust prices during the season. All orders are accepted subject to stock availability at the time of order. Small orders less than £250 are subject to a minimum order surcharge of £30.

New Customers

New customers will be required to complete a credit application form requesting two trade references, prior to acceptance of orders. Prepayment by credit card, cheque or cash will be required with the first order.

Payment

Payment must be made in full within 30 days from the end of the month in which the invoice is raised unless otherwise agreed in writing. The Company reserves the right to charge interest at 4% above bank base rate together with legal fees on accounts outside of the agreed terms.

Cancellation

If the Customer cancels an order after the goods are allocated to the order, the Customer agrees to pay the Company 80% of the cancelled order value as liquidated damages without having to prove damage. Only when the Company claims a higher percentage will the Company be obliged to supply proof of purchase.

Delivery

The Customer must have staff available to help unload delivery vehicles immediately on their arrival. Container plants and heavy trees are impossible to unload single-handed. All consignments must be carefully examined on receipt and signed for by the Customer. The Company cannot be held responsible for losses after delivery. No claims for shortages or damages can be accepted for requested delivery to insecure or unmanned premises. Complaints must be made within two days of receipt of goods and confirmed in writing within seven days. The Company's responsibility ceases when goods are delivered to the Customer or when collected by a carrier.

Risk & Title

Risk in the goods will pass to the Customer upon delivery. Legal title to the goods supplied will not pass to the Customer until the Company receives full payment. Should the Customer appoint a trustee in bankruptcy, receiver or liquidator, having disposed of the

151

^{*} For small-scale schemes, figures for densities should be rounded up to the nearest half or whole number before calculating the total number of plants required.

Terms & Conditions

goods to a third party, then the proceeds from the sale of goods must first be used to satisfy the Company account.

Liability

The Company's maximum liability for plants supplied is limited to the replacement, or a refund of the price. Any other claim including consequential losses is excluded. The Company will endeavour to check all plants leaving the nursery but as mistakes can occur, the Company will be pleased to rectify any genuine error made, but not in excess of the invoice value of the goods in question. The Company cannot be held responsible for damage in transit where the Customer has arranged own transport. The Company cannot be held responsible for damage caused after delivery, for losses by frost, flood or drought, nor for plants, which fail to grow through bad weather conditions or other causes beyond the Company's control.

Force Majeure

152

The Company shall not be liable to the Customer or be deemed in breach of contract by reason of any delay in performing or any failure to perform any of the Company's obligations in relation to the goods if the delay was due to any cause beyond the Company's reasonable control.

Notice of Assignment

All invoices issued will be absolutely assigned to a Factor except by prior arrangement.

THE PLACING OF AN ORDER IMPLIES ACCEPTANCE OF THESE TERMS & CONDITIONS.





J. A. Jones & Sons

Tel: 01704 228235

Fax: 01704 225891

Email: sales@jajones.co.uk

Web: www.jajones.co.uk

'Growing to raise Standards'